

# WHEATON THUNDER FOOTBALL 2009 TEAM PHOTOGRAPH



Fourth Row: Charlie Velling, Austin Driggers, Jacob Van Raaphorst, Brannen Dorman, Taylor Johnson, Jon Sesso, Buddy Legens, Micah Markley, and Ben Johnson. Fifth Row: Jor-Burt, Cory Hart, Brady Wright and JD East. Eighth Row: Justin Zeller, John Carnegie, Davis Skinner, Jordan Roberts, Henk Brands, Tyler Friedl, Zach Dangeau, Luke Terrell, Eric Front Row (L-R): Mike Berttucci, Zach Bratkovich, Danny Hindman, Justin Carpenter, Josh Bishop, Nick Theobald, Dan Shear and Steven Lutes. Second Row: Tyler Langs, Andy McClain, Freddy Ellis, Sean Norris, Dan Ransdell, Dan Dipzinksi, Brian Hollett, Ryan Hoyt, Tom Aagaard, Brian Leffler, Dwight Lewis. Third Row: Assistant coach Len Vanden Bos, Drew Johnson, Tim Shaw and Rocky Gingg. **Seventh Row**: Peter Jarrett, Chris Bradley, Bryan McBroom, Sam VanHeest, Nic O'Neal, Griffin Kuhn, Mike Dozeman, Seth Gibson, Sam Anderson, Adam Mosbrucker, Jeffrey Peltz, JJ Clark and Nick Biggee. Ninth Row: Beau Benton, Sean Ramsey, Charlie Bell, Robert Ramsay, David Seamon, Garrett Meador, Richard Jacobson, Grant Tallon, EJ Hibbler, Caleb Cobb, Charley Mitchell, Pat Dansdill. Tenth Row: Matt Dumond, Scott Hutcherson, Josiah Bubna, Morgan Cook, Ryan Dougan, Tommy assistant coach Walt Whitehead, assistant coach Geoff Dartt, assistant coach Kirk Sundberg, assistant coach Keith Bishop, offensive coordinator Joe Davis, head coach Mike Swider, defensive coordinator, Rod Sandberg, assistant coach Jeff Peltz, assistant coach Adam Richbart, graduate assistant coach Mike Freeland and defensive assistant Shane Woodward dan Bishop, Scott Roche, Kolby Kemp, Dan DeMerchant, Billy Linscott, Jordan Langs, Daniel Harrist, Matt McReynolds, Teddy Watkins, Kyle Notch, Conner Bourne and Joey Skogen. Sixth Row: Jordan Chapman, Ryan Foster, Chris Kragthorpe, Derek Meadows, Charlie Antal, Justin McCrary, Jonathan Zytkoskee, Garrett Cook, Jonathan Bosshard, Austin McCrary, Burggraf, Kyle Courtright, Jesse Peterson, Austin Zoerhof, Seth Skogen, Luke Griffith, Trey Martin and Brian McMullen.

### TABLE OF CONTENTS

Team Picture	front inside cover
Wheaton Football Infor	
Wheaton College Thur	der Athletics4
From the Director of At	hletics4
Wheaton College Fight	
Season Preview	6-7
National Poll	7
Head Coach Mike Swid	der's Bio8
Wheaton Football Coa	ches' Records8
Wheaton Assistant Coa	aches' Bios9-11
Roster stats	11
2009 Numerical Roster	r 12-13
Senior Player Bios	14-16
Junior Player Bios	17-19
Sophomore Player Bio	
Freshman Player Bios	
Freshman Picture	
All-time record versus	opponents26
Athletic Training Staff	26
A message from the C	CIW commisioner27
2008 CCIW Standings	& Award Winners .27
2008 CCIW Team Stat	istics27
2008 All-CCIW Teams	27
2008 Season in Review	v28-30
2008 Boxscores	31-33
2008 Team Statistics	33
2008 Individual Statisti	cs34
2008 Team Award Win	ners34
Wheaton Year-by-Year	
All-Time Wheaton All-A	
Football Players in the	Hall of Honor37
All-Time Wheaton Stat	istical Leaders38
Half & Single-Game Re	
Season and Career Re	ecords39
Team Records	
Wheaton Year-by-Year	Scores 41-42
The "Little Brass Bell".	
Wheaton Football Awa	
Wheaton Football Mini	,
Wheaton football and t	
About McCully Stadiun	nback inside cover

### MESSAGE TO THE MEDIA

Media requests for football and all of Wheaton's 22 athletic teams should be made through Brett Marhanka, Sports Information Director (630) 752-5747. Print media wishing to use press box space at McCully Stadium are asked to contact the sports information office within two days of the appropriate game to reserve space. Visiting radio stations are asked to contact the sports information office within five days of the appropriate game to reserve the visiting radio both and its phone line, (630) 752-5752.

### 2009 WHEATON FOOTBALL INFORMATION AND ATHLETIC DEPARTMENT STAFF DIRECTORY

Athletic Dept. Phone(630) 752-5079 Football StadiumMcCully Field, 4000 Football Press Box Phone 752-5750 Visiting Radio Phone Line 752-5752 Football Coach/Alma Mater	lub Sports
---	------------

### ector..... Dr. Tony Ladd Manager.....Julie Davis omm. ..... Dr. Jay Martin ports..... David Walford anager.....Bill Stukes **Director**.....Brett Marhanka Asst...... Nathan Lindquist ic Trainer...... Greg Evans ic Trainers...... Kirsten oug Guth and Chris Rice..... retary ...... Judy Kawakami .....Bill Wolsfeld inistrator ..... ..... Dr. Matthew Gimre

### Surgeon..... Dr. David Watt DACHING STAFF

COACIIII	10 31AI I
Baseball	Lee Driggers
Men's Basketball	Mike Schauer
Women's Basketball	Beth Baker
<b>Cross Country/Track</b>	Scott Bradley
Men's and Women's	Golf Dr. Jay Martin
Men's Soccer	Dr. Michael Giuliano
Women's Soccer	Pete Felske
Softball	Chris Hudson
Swimming/Water Pol	oJon Lederhouse
Men's Tennis	Brad Pihl
Women's Tennis	Jane Nelson
Volleyball Jenr	nifer King Soderquist
Wrestling	Jim Gruenwald

### On the cover

Senior team captain Sean Norris graces the cover of the 2009 Wheaton College Football Yearbook. Cover design by Wheaton College Sports Infromation Director Brett Marhanka. Photo by Mike Hudson Photography.

### About the 2009 Wheaton College Football Yearbook

The 2009 Wheaton College Football Yearbook is produced by the Wheaton College Sports Information Office. This publication was written, edited and designed by Brett Marhanka and Nathan Lindquist. Photos by Mike Hudson Photography.

### COMPLIANCE STATEMENT

As a community committed to following Christian principles in every aspect of college life, Wheaton College pursues excellence in athletics within the framework of institutional control and operational integrity. According to NCAA rules that govern Wheaton athletics, compliance extends beyond students and faculty at Wheaton to include alumni, parents, friends and other boosters who have any stake in the institution as indicated by status as a former athlete, donor to the College's athletic program, arranger of employment for athletes or promoter of athletics. Once identified as institutional representatives of athletic interests, those individuals retain the status for life.

Members of the athletics staff and representatives of the athletics interest are prohibited from providing any extra benefit to a prospective or current athlete or acquaintance which is not available to the general student body. Ultimately, Wheaton College is responsible for actions by those who are classified as institutional representatives.

### WHEATON COLLEGE AND THUNDER ATHLETICS



Wheaton College is a coeducational college of liberal arts and science combining high scholastic standards with evangelical Christian faith and practice. Located 25 miles

west of Chicago,

Wheaton College is a non-denominational independent school owned and operated by a self-perpetuating board of trustees.

Interdenominational in constituency, the student body represents nearly all 50 states, approximately 50 countries, and about 40 church denominations.

The faculty of approximately 150 members, about 80 percent with earned doctorates, comes from a variety of universities and colleges, both in the United States and abroad. As active Christians, they are personally interested in the spiritual and intellectual development of students.

Wheaton's 80-acre campus is located in Wheaton, Illinois, a city of nearly 50,000 residents, and the county seat of DuPage County. Other college-owned campuses include the 50-acre Black Hills Science Station near Rapid City, South Dakota, for field studies in geology and biology, and Honey Rock Camp, a 500-acre youth counseling laboratory in Wisconsin.

Wheaton sponsors 22 varsity sports, as well as nine club sports and a strong intramural program. Wheaton is a member of the College Conference of Illinois and Wisconsin (CCIW), and Thunder teams compete at the NCAA Division III level.

The following sports have varsity status: baseball, men's and women's basketball, men's and women's cross country, football, men's and women's golf, men's and women's indoor track, men's and women's outdoor track, men's and women's soccer, women's softball, men's and women's swimming, men's and women's tennis, women's volleyball, women's water polo and wrestling.

In recent years, Wheaton athletes have won 22 individual NCAA national championships in eight Division III sports and have earned All-American honors in seven other sports.

In addition, the 1957 men's basketball team won the NCAA College Division championship, and the 1984 and 1997 men's soccer teams won NCAA Division III Titles as did the 2004, 2006 and 2007 women's soccer teams.

### THE WHEATON COLLEGE FIGHT SONG

Fight on, fight on for dear old Wheaton
Uphold her colors, Orange and Blue
For we are out to win,
So let's begin
The Thunder rolling through.
Fight on, fight on for dear old Wheaton
And bring new glory to her name,
Come on let's
Fight (FIGHT!) fight (FIGHT!) fight
For Wheaton College
Win that game!

Original text and tune by Robert C. Loveless, c. 1946 text rev. Dan Dykstra, 2002




### From the Director of Athletics



At Wheaton, athletic participation is at the heart of a Wheaton education. Here, student-athletes learn basic life skills and Christian values in an integrated learning environment. Discipline, team play, perseverance and service are part of a regimen experienced in the crucible of competition that enhances physical, mental and spiritual development.

On a daily basis, students encounter situations that provide opportunities to learn, not only on their own, but also through mentoring by Christian coaches who have dedicated their lives to developing young men and women for Christ and His Kingdom. Participating in Wheaton athletics provides education for a lifetime.

Tony Ladd, Director of Athletics



### 2009 Thunder Football Season Preview

When the Wheaton College football team opens its 2009 season on September 12 at Bethel University, the Thunder will be looking to continue its tradition of success, particularly during the past decade. Wheaton has won a league-best five CCIW Championships since 2000, with five NCAA Division III Playoff appearances. The Thunder posted an 11-3 overall record in 2008, with the program's first-ever NCAA-III Semifinal appearance and first by a CCIW team since 1988.

Over the past two seasons, two Thunder players have signed NFL contracts. 2008 D3football.com "Defensive Player of the Year" Pete Ittersagen signed with the Jackson-ville Jaguars in April. Ittersagen's signing followed the drafting of defensive end Andy Studebaker in 2009. Studebaker is currently on the Kansas City Chiefs' roster.

Looking forward to the 2009 season, head coach Mike Swider notes, "We graduated 28 players last year. That was the largest senior class in our program's history." Swider adds, "The positive of this is that is what we are supposed to be doing – graduating players. The hard part is that you have to replace those kids - not only their leadership on the field, but off of it as well."

"Even though we had a record number of graduates last year, at Wheaton we do not use the word rebuilding. I prefer to say that we are reloading with players that are ready to step in and fill spots for us, and those kids are not freshmen," notes Swider. He adds, "We have a number of returning players with experience who understand Wheaton football and have invested in the program. They have worked hard for the opportunity that is in front of them."

In May, Wheaton hired Joe Davis as offensive coordinator. Davis comes to Wheaton from North Park University where he has spent the last three years as the associate head coach, offensive coordinator and quarterbacks coach.

"We are excited about Joe Davis joining our program. He has brought a lot of energy and enthusiasm." Swider notes, "Our offense will be similar to what people have seen in the past. We will still consider ourselves a multiple offense, with a variety of personnel groups and formations."

Wheaton will open the 2009 campaign with an experienced offense that features eight returning starters and a young defense that returns two starters. Swider mentions, "We took the biggest hit defensively, graduating a lot of kids on that side of the ball. However, we have a lot returning starters on offense."

**OFFENSE:** The offense that Joe Davis inherits will have considerable veteran leadership. "We definitely will have some experienced players on offense," notes Swider.

Quarterback Sean Norris returns for his senior season under center. Norris earned Second Team All-CCIW recognition last season. "Sean is as tough a football player that I have coached," notes Swider. "He is a tremendous leader and his teammates have great respect for him." Norris threw for 3,137 yards as a junior, completing 58% of his passes with a school single-season record 32 touchdown tosses. Swider notes of two sophomores, "Garrett Meador and Daniel Harrist will be competing to back up Sean."

At tailback, junior Rocky Gingg returns after a breakthrough sophomore campaign that saw him earn First Team All-CCIW accolades. Gingg averaged 4.6 yards per carry with 15 touchdowns last season. His 1,290 yards last year is the second-highest single-season total in school history. "Rocky is a tough guy. It takes multiple hits to bring him down. He may not get you a 50-yard run, but he will get you a ton of 10 and 20-yard gains." Sophomore Charlie Velling is among a group of players who could see time at tailback. "We are excited about the play of Charlie Velling. He had a great spring," notes Swider. Juniors Drew Johnson and Brady Wright will also be in the mix at the position.


The Thunder will have an open spot at fullback with the graduation of last year's key contributors. Swider mentions, "There will definitely be some competition for the fullback position."

Swider says, "At wide receiver we are led by three experienced kids: Fred Ellis, Danny Hindman and Andy McClain. Ellis and Hindman are returning starters who will bring significant experience." The Thunder mentor adds, "We will have numerous other players competing for time at receiver."

Ellis caught 35 passes as a junior, averaging 16.4 yards per catch, with six touchdown receptions. Hindman caught 36 passes for 349 yards, with a touchdown grab. McClain averaged 17.6 yards per catch on eight receptions last year.

All-Conference tight end Mike Berttucci returns for his senior campaign. Last season Berttucci averaged 15.6 yards on his 16 recepincluding five trips into the end zone. Swider notes, "Mike is an excellent receiver. He is capable of being very productive for a tight end." JJ Clark and Austin Zoerhof will also compete for time as well.

The Thunder will bring back considerable experience on the offensive line this season. "We will have three returning starters," notes Swider.



He adds, "We expect Justin Carpenter, Dan Dipzinski and Nick Biggee to anchor the offensive line. This position requires so many people to be on the same page. Having experienced players, like we do, is critical." Swider concludes, "We have good depth competing for the other spots along-side those three returners."

Biggee, a Thunder junior, will move to center after serving as a starter at guard last year. The 6'5" and 270-pound Carpenter will return as a starter at tackle for his senior season and Dipzinski (6' 2" and 270-pounds) will resume his role as

### 2009 THUNDER FOOTBALL SEASON PREVIEW

a starter at guard.

**DEFENSE:** On defense, Wheaton returns just two starters. "The defense is where we have the most holes to fill," notes Swider. He adds, "We graduated a lot of kids on that side of the ball."

One of the returning starters is 6' 4", 280-pound defensive tackle Nick Theobald. A Second Team All-CCIW selection last season, he will be expected to anchor the Thunder defensive line this season. "Theobald is going to be a solid force for us up front. We are counting on Theo to anchor our defensive line. He is the strongest player on our football team. We expect him to be an impact player for us." Last year Theobald tallied 37 tackles, including 5-1/2 tackles for loss, with seven guarterback hurries.

Junior Nic O'Neal gained valuable experience on the defensive line last year, recording five tackles for lost yardage. This season he could see increased action. "Nic O'Neal earned some valuable playing time last season and we expect him to contribute this year. He can play inside or outside on our defensive line. He will play an important role on the defensive line for us." Swider notes, "Ryan Dougan, Grant Tallon, Robert Ramsay, Charley Mitchell and Josh Bishop will compete for the remaining spots on the defensive line."

Seniors Steve Lutes and Ryan Hoyt are leading candidates to start at linebacker for the Thunder. Swider mentions, "Lutes and Hoyt are experienced seniors who have shown a lot of leadership. Now we need them to step up on the field." He adds, "They are perfect examples of our model in recent years, that we don't fill spots with freshmen."

"Kyle Notch, Jordan Langs and Corey Hart will be competing with Lutes for time at outside linebacker," notes Swider. He adds, "Mike Dozeman, JD East, Joey Anderson, Jordan Chapman, and Austin Driggers will compete with Hoyt at inside linebacker."

At cornerback, senior Tyler Langs is an experienced vet-

eran who is slated for his third season as a starter. He recorded 79 tackles last year, with 62 solo stops and tied for the team lead with five interceptions. adding seven pass break-ups. Swider says of him, "Tyler is a great player with great instincts. He is an athletic kid who brings a lot of experience as he prepares for his third season as a starter for us."

Swider mentions, "At the other cornerback spot alongside Tyler we have three guys who will compete for that position: Bryan McBroom, Tim Shaw and Buddy



Legens." The Thunder mentor continues, "Brian Hollett comes back with some experience at safety. He saw time in our nickel package and he did a great job for us in the playoffs." Hollett recorded 25 tackles last season, with 17 solo tackles and four pass break-ups. Swider concludes of his defensive backs, "Brian Mullen, Jon Sesso and Brian Leffler will also compete for time at the other safety position."

**SPECIAL TEAMS:** Sophomore Scott Roche will compete with Tom Aagaard and Dan DeMerchant for the kicker position that had been filled by Tim Ellingsen, an All-CCIW pick last season.

Sean Norris will return to his role as Wheaton's punter this season. Last year, Norris averaged 34.1 yards per punt, with nine kicks inside the 20-yard line. With the use of Norris' foot Wheaton had a net average of 33 yards per punt last season, holding opponents to nearly one yard per return.

With the loss of All-American return man Pete Ittersagen, there are several players who could contribute on kick and punt returns. "Freddy Ellis, Tyler Langs, Teddy Watkins and Drew Johnson are the guys we expect to be in the mix for returns," mentions Swider.

Swider says of the newcomers to the Thunder program this year, "We have 32 players in the incoming freshmen class. This in an excellent class with a lot of depth. It is as good as any group of new athletes that we have ever had here." He adds, "We also have three transfers coming in who are capable of contributing this fall." The veteran head coach concludes, "When you combine this year's class of new players with last year's group, this is the largest amount of players we have brought into the program in back-to-back years."

### 2009 D3FOOTBALL.COM PRESEASON POLL 2008 Record Rank School (1st place votes) **Points** Mount Union (23) 15-0 623 1. 2. UW-Whitewater (2) 602 13-2 3. Mary Hardin-Baylor 560 12-2 4. North Central 497 11-1 5. Hardin-Simmons 459 9-2 6. WHEATON 456 11-3 **UW-Stevens Point** 7. 426 9-2 8. Willamette 406 11-1 9. Wesley 355 9-2 10. Ithaca 268 9-2 Cortland State 11. 260 11-2 12. Monmouth 255 11-1 13. St. John's (Minn.) 245 8-3 11-2 14. Washington & Jefferson 219 9-2 15. Hobart 199 Case Western 16. 197 10-1 17. Wartburg 196 10-3 18. Wabash 10-2 194 19. Franklin 182 11-2 20. Christopher Newport 168 8-2 21. Montclair State 158 8-3 22. St. Thomas 124 7-3 23. Occidental 122 9-1 24. Otterbein 121 9-2 25. DePauw 8-2

### HEAD COACH MIKE SWIDER

The 2009 season will mark **Mike Swider**'s 14th as head coach and his 25th as a member of the Wheaton College football coaching staff. Since taking over the program in 1996, Swider has posted a 107-32 record with a 77.0% winning percentage, which ranks him first all-time in both categories among Wheaton's 21 head football coaches. He also holds the seventh-highest winning percentage of any active Division III coach and the 12th-highest winning percentage of any coach in Division III history with 10 or more years of experience. During Swider's tenure as head coach, the program has produced 25 All-Americans and 141 All-Conference players.

In 2008, Swider picked up his 105th career victory to pass Harve Chrouser's school record in a 14-0 win over Trine University on Nov. 22. The Thunder posted an 11-3 record that year as they qualified for the NCAA Division III Playoffs and reached the national semifinals for the first time in team history. Wheaton finished the year ranked No. 4 nationally and the team broke 17 single-season and career records on the season.

In the 2007 season, Swider guided Wheaton to its fourth CCIW Championship in five seasons as he was selected by his peers as the CCIW "Coach of the Year" for the fourth time in his career.

In 2004, Swider led his team to its third consecutive CCIW Championship and NCAA Division III playoffs. The 2004 season also marked the third consecutive year with 10 or more wins as the

**ABOVE:** Mike Swider has been honored as the CCIW "Coach of the Year" four times in his career and was named the American Football Coaches Association (AFCA) "North Region Coach of the Year" in 2003.

also marked the third consecutive year with 10 or more wins as the Thunder finished with a 10-2 record.

In 2003, Swider guided Wheaton to a school-record 12 wins and the program's first-ever appearance in the quarterfinal round of the NCAA Division III Playoffs. Swider was selected as the CCIW Coach of the Year for the second straight year. He also was chosen as the Division III North Region "Coach of the Year" by the American Football Coaches Association and Football Gazette.

Wheaton is 170-59-1 since Swider joined the coaching staff in 1985. He took over the head coaching reins from J.R. Bishop, who coached from 1982-95.

Swider also serves as a motivational speaker to a variety of groups and he is a director for the Bishop-Dullaghan summer football camps. A former quarterback who threw for 1,933 yards and 15 touchdowns in four seasons, Swider graduated from Wheaton in 1977. In 1978, he earned a Master's degree at Indiana University. From 1978-85, he coached at Westminster Schools of Atlanta, a highly-respected college preparatory school. Westminster won the Class AAA State title in 1978 and made the state playoffs in three other seasons while he was there.

Swider and his wife Nancy reside in Wheaton with their three children: Justin, Michael and Hannah.



The Swider family (from left to right): Justin, head coach Mike Swider, Hannah, Nancy Swider and Michael.

Wheaton Football Coaching Records						
Coach/No. Seasons	W	L	Т	Pct.		
Mike Swider/12	107	32	0	.770		
Harve Chrouser/17	104	34	8	.740		
J.R. Bishop/14	84	43	1	.660		
Jack Swartz/8	41	30	0	.577		
Dewey King/7	29	34	0	.460		
Vic Gustafson/6	14	27	5	.359		
Carl DeVries/3	11	5	3	.658		
Fred Walker/4	11	14	4	.448		
Jack Conley/3	8	11	2	.429		
Rex Gary/2	6	6	0	.500		
Robert Woodruff/1	6	2	0	.750		
Jasper Turnbull/2	6	8	0	.429		
Albert Graf/1	5	3	1	.611		
Ed Coray/3	5	14	3	.295		
Mal Pearson/2	4	13	1	.250		
Wendel Smith/1	2	5	1	.313		
Jim Rexilius/1	2	7	0	.222		
Cliff Schimmels/1	2	7	0	.222		
Gary Taylor/2	2	16	0	.111		
Bob Robinson/1	1	5	0	.167		
Dave Gillespie/1	1	7	0	.125		
No Coach Known/3	2	7	0	.222		
TOTALS	445	328	29	.573		

### Assistant Coaches

### ROD SANDBERG DEFENSIVE COORDINATOR/LINEBACKERS COACH

Rod Sandberg returns for his 15th season as an assistant coach. It will be the seventh season he serves as the defensive coordinator while continuing his role as linebackers coach, a position he has held at Wheaton since the 1995 season. Sandberg also serves as the program's recruiting coordinator.

During his time as an assistant coach, he has coached five All-Americans and 21 All-Conference honorees. Prior to joining the Wheaton staff, Sandberg

coached at Georgetown College (Ky.) in 1993-94 and Aurora University in 1991.

A 1991 graduate of Wheaton, Sandberg played defensive back for Wheaton from 1987-90. During his career he served as a 1990 team captain, he was a two-time All-CCIW selection, and as a senior received the James A. Parmalee "Most Respected" Player Award.

Rod and his wife, Amy, live in Wheaton with their son Derek.

The Sandberg family (Pictured from left to right): Amy Sandberg, Derek and coach Rod Sandberg.





### JOE DAVIS OFFENSIVE COORDINATOR/QUARTERBACKS COACH

Joe Davis joins the Wheaton football staff for the 2009 season, as the offensive coordinator and quarterbacks coach. Davis came to Wheaton from North Park University where he has spent the previous three years as the associate head coach, offensive coordinator and quarterbacks coach. Under his tutelage, North Park quarterback Shelby Wood set several school career records and he also established several new single-season records.

Davis is a native of Brighton, Michigan and earned his Bachelor's Degree in Communications from Adrian College in 2002. He received a Master's Degree in sports administration from Wayne State University (Mich.) in 2005. Prior to his time on the North Park coaching staff, he spent three seasons as the quarterbacks coach at Wayne State.

In his time as a guarterback for the Adrian football team, Davis graduated as the school's record holder in eight different passing categories. Among the records he set was the Bulldogs' record for single-season passing yardage, throwing for 2,123 yards in the 1999 season. He earned Michigan Intercollegiate Athletic Association (MIAA) All-Conference honors in 2001.

Following his collegiate career, Davis played professionally for the Vienna Rangers in Austria where he earned All-Euro honors in 2003, leading the league in touchdown passes. He also spent two seasons between the National Indoor Football League and the Arena Football League. He also saw time with the Lubbock Lonestars, Evansville Bluecats and in the AFL with the Green Bay Blizzard and the Columbus Destroyers.



### WALT WHITEHEAD OFFENSIVE LINE COACH

Offensive line coach Walt Whitehead returns to the Wheaton sideline for his 14th season with the program. In his third stint at Wheaton, Whitehead was previously with the program from 1990-93 and again in 1999-2006. At the college level, Whitehead has coached 15 All-Americans and in his time at Wheaton, he has mentored 15 CCIW All-Conference players.

Whitehead played at Purdue University from 1966-69 and was a graduate assistant there in the spring of 1970 while also being an assistant coach at Southwestern High School. During his career at Purdue, Whitehead was a member of the 1967 Rose Bowl team, and played in the 1969 North-South Shrine Bowl. He also was awarded the Leonard Wilson "Most Respected" Player Award in 1969, and at the completion of his final season played in the 1970 Hula Bowl.

Whitehead's 40-year coaching career continued as a head coach at Jefferson Morgan High School (Pa.) in 1972-73 and followed with a two-year stint at Brownsville High School (Pa.). From 1976-88, he was defensive coordinator at Lehigh University and was a scout for the Philadelphia Eagles in 1988-89. He was head coach at Carlisle High School (Pa.) in 1994-95. The Whiteheads (from left to right): From 1996-98, he served as defensive coordiator at Concordia University (III.). In 2007, he was Melissa Whitehead, coach Whitehead. the defensive line coach at California University (Pa.).



Walt and his wife Melissa have two children - Zak and Morgan.

### Assistant Coaches

### **KEITH BISHOP** RECEIVERS COACH



NCAA and CCIW record-setter Keith Bishop begins his 16th season as an assistant coach at Wheaton and his third as a receivers coach. Bishop spent 13 years as Wheaton's quarterbacks coach. Since 1992, Bishop has coached one All-American for the Thunder and 13 All-Conference players.

A 1986 Wheaton grad, Bishop was a three-time All-American, as well as Wheaton's career passing and total offense leader. He holds the CCIW records for single-season passing yards, career passing yards, career total yardage and single-season total yardage. He is among the alltime leaders in NCAA Division III for career passing yards per game and passing yards. In 1987, he signed as a free agent with the Minnesota Vikings. Keith and his wife Elise have three children: Jamie, Annie and Blaise.

Pictured at right (front from left to right): Jamie, Annie and Blaise. In back: Coach Keith Bishop and Elise Bishop.



### **GEOFF DARTT** TIGHT ENDS/OFFENSIVE TACKLES COACH

Geoff Dartt is in his second season as an assistant coach at Wheaton, coaching the Thunder tight ends and offensive tackles. Dartt is a 2008 graduate of Mount Union College with a Bachelor's Degree in Physical Education and a Health minor.

Dartt was a two-year starter for the Purple Raiders, playing in 2002 and again from 2004-07 as he was a part of three Mount Union National Championship teams (2002, 2005 and 2006). In the Purple Raiders' National runner-

up season of 2007, he was named as a Second Team All-OAC offensive line selection.

### JEFF PELTZ **DEFENSIVE LINE COACH**



**Jeff Peltz,** a 1981 Wheaton graduate, has coached the Wheaton defensive line for the past 27 years. He has coached seven All-Americans and over 42 All-Conference players in his tenure.

Peltz captained the 1980 football team and earned All-CCIW Second Team honors in 1979 and 1980. He is Wheaton's career

sack leader with 37 and set the former single-season sacks record of 14 in 1978, a record which stood until 1995. In 2003, Jeff was inducted into Wheaton's "Hall of Honor" as a player.

Coach Peltz and Gary Lavanchy also organize the Wheaton Football Missions trips that take place over spring break. Jeff and his wife, Nancy, a former Olympic speedskater, have three children and live in Wheaton.

Pictured at right (left to right): Jeffrey, Nancy, Johnny, Nancy Swider-Peltz and defensive line coach Jeff Peltz.



### LEN VANDEN BOS RUNNING BACKS AND SPECIAL TEAMS COACH



Len Vanden Bos is entering his second year as running backs coach and special teams coordinator and his 11th year overall on the Wheaton coaching staff. Vanden Bos was previously a Wheaton assistant coach from 1993-2001, coaching the program's defensive backs before returning for the 2008 season.

Vanden Bos earned a Bachelor's Degree in Physical Education from Western Michigan University in 1986. He began his coaching career at Kalamazoo Christian High School (1983-84). He served as a graduate assistant coach at Western Michigan in 1985 and he spent two seasons (1986-87) as a graduate assistant at Rice University. He was the defensive coordinator and defensive backs coach at Albion College (1988-90) and served as the defensive backs coach at Western Kentucky University in 1991 and 1992. Following his tenure at Wheaton from 1993 to 2001, he returned to the CCIW to serve as the defensive backs coach at North Central in 2003. Vanden Bos spent two seasons (2006-07) Pictured above (left to right): Joe, Lindsey, Char Vandenbos, as the defensive backs coach at North Park.



running backs coach Len Vandenbos and Whitney.

Vanden Bos has been on the staff at Willow Creek Community Church in South Barrington, Illinois since 1992. He and his wife Char have three children: Joe, Whitney and Lindsey.

### **ASSISTANT COACHES**



### ADAM RICHBART DEFENSIVE BACKS COACH

**Adam Richbart** is in his third season as an assistant coach on the Thunder coaching staff. He has previously served on the coaching staff at Maryvale High School in Cheektowaga, New York, working with the Flyers' football program during the 2006 season.

Richbart earned a Bachelor's Degree in Physics from Wheaton in 2006. Adam and his wife Michelle, a 2008 Wheaton graduate and two-sport athlete, currently reside in the Wheaton area.







# KIRK SUNDBERG OFFENSIVE ASSISTANT COACH

**Kirk Sundberg,** a four-year letterwinner at Wheaton, remains with the program in his second season as an offensive assistant coach. Sundberg graduated from Wheaton in 2007 with a Bachelor's Degree in Psychology. In addition to his duties with the Thunder coaching staff, he works at nearby Wheaton Warrenville-South High School.

Sundberg earned Second Team All-CCIW recognition at tight end his senior year, with 12 catches for 115 yards, making five touchdown receptions. In four seasons, with two years as a fullback and two years at tight end, Sundberg collected 51 rushing yards and he caught 21 career passes for 211 receiving yards and six touchdowns.



### SHANE WOODWARD

### DEFENSIVE ASSISTANT COACH/OUTSIDE LINEBACKERS COACH

**Shane Woodward** is in his first year on the Wheaton College football staff assisting with the outside linebackers. Woodward was a three-year starter for the Thunder football team and was a co-captain in his senior year in 2008, when he achieved Second Team All-Conference recognition.

### MIKE FREELAND STUDENT ASSISTANT/SCOUT TEAMS

**Mike Freeland** is in his second year of working with the defense and scout teams. Freeland played football for Wheaton College his freshman season before an injury ended his playing career.



### GARY LAVANCHY SPIRITUAL DIRECTOR

**Gary LaVanchy** will serve as Wheaton's Spiritual Director this season. LaVanchy, who also serves as the college's coordinator of Discipleship Small Groups will oversee the team's small groups and weekly Friday chapels, as well as coordinate the Wheaton Football Ministry Partnership trips with assistant coach and co-founder Jeff Peltz. This organization gives the football team the opportunity to go on a spring break football ministry trip to foreign countries.

A 1998 Wheaton graduate, LaVanchy has been a part of the Wheaton Coaching Staff for 12 years, coaching the wide receivers for nine seasons and serving as the tight ends coach for one year. During his tenure, he has coached

two All-Americans, along with 16 All-Conference performers.

LaVanchy ran track for two years at the Missouri University of Science and Technology before working in community development in Papua New Guinea. He came to Wheaton as a cornerback, starting on the 1995 CCIW championship team and concluded his career as a wide receiver, earning the team's "Most Respected Player" award in 1997.

# 2009 WHEATON COLLEGE FOOTBALL ROSTER STATS ROSTER BY STATE POSTER BY PO

NOSIER BI SIAIE			ROSTER BY POSITION			
Illinois	23	Ohio2				
Texas	13	Alabama1	Offensive Line 18	Safety	7	
Michigan	10	Kansas1	Wide Receiver 15	Tight End	6	
Florida	8	Kentucky1	Defensive Line 13	Quarterback	5	
Indiana	7	Louisiana1	Cornerback9	Fullback	5	
Arizona	5	Marvland1	Outoida Linabakar 0	Placekieker	5	
vvasnington		winnesota1	Incide Linebacker 9	Duntor	1	
Georgia	4	New Jersey1	T ::: .	runter	······ <del>+</del>	
Missouri	4	Pennsylvania1	Tailback7			
Oklahoma	4	Tennessee1		BY CLASS		
California	3	Virginia 1	11001211			
Arkansas	2	Wisconsin1	Seniors19	Sophomores	. 34	
Colorado	2	25 states104	Juniors21	Freshmen	. 30	

# 2009 WHEATON COLLEGE "THUNDER" NUMERICAL FOOTBALL ROSTER

Ma		Poo			V-	
<u>No.</u>	Player Toddy Watking	<i>Pos.</i> WR	<u>Ht.</u> 5-10	<u>Wt.</u>	<u>Yr.</u> So.	Hometown (High School) / Previous College
1 2	Teddy Watkins	WR	5-10 5-11	184 176		Washington, Mo. (St. Francis Borgia Regional) Keller, Texas (Keller)
	Freddy Ellis	QB/P	6-0	176 205	Sr.	
3	#Sean Norris				Sr.	Wheaton, III. (Wheaton North)
4	Danny Hindman	WR	6-4 5-10	214	Sr.	Carmel, Ind. (Westfield)
5	Andy McClain	WR	5-10	185	Sr.	Austin, Texas (Westwood)
5	Garrett Cook	DB	6-0	186	Fr.	Warrenville, III. (Wheaton-Warrenville South)
6	Griffin Kuhn	QB TD	6-1 5-11	177	Fr.	Roland, Ark. (Little Rock Christian Academy)
7	Drew Johnson	TB	5-11	186	Jr.	Savannah, Ga. (Savannah Country Day)
8	Justin McCrary	S	5-11	191	So.	Colleyville, Texas (Covenant Christian Academy)
9	Daniel Harrist	QB	5-10	182	So.	Castle Rock, Colo. (W.E Boswell HS, Texas)
10	Buddy Legens	CB	5-8 5-44	165	So.	Martin, Tenn. (Westview)
11	Jordan Langs	OLB	5-11	215	So.	Climax, Mich. (Climax-Scotts)
12	Justin Zeller	WR	6-0	204	So.	Indianapolis, Ind. (North Central)
13	Kyle Notch	OLB	5-10	205	Jr.	Waukesha, Wis. (Waukesha West)
14	Ryan Foster	S	6-0	181	So.	Claremore, Okla. (Claremore)
15 16	Garrett Meador	QB OB	6-2	210	So.	Fishers, Ind. (Heritage Christian)
16	Jordan Roberts	QB CB	6-1	200	Fr.	Yorkville, III. (Aurora Christian)
17	Bryan McBroom	CB	6-1	182	Jr.	Keller, Texas (Liberty Christian)
18 10	Brian McMullen	S/P	6-3	211	So.	Oceanside, Calif. (Vista)
19 20	Sam Burt	CB	6-0	181	Fr.	Fairfax, Va. (W.T. Woodson)
20	Charlie Velling	TB	5-8	185	So.	Puyallup, Wash. (Cascade Christian)
21	Taylor Johnson	TB	5-9	227	So.	Jacksonville, Fla. (Bartram Trail) / Indiana State
22	Brady Wright	TB	6-0	195	Jr.	Stow, Ohio (West Geauga)
23	Micah Markley	CB	5-8	160	So.	Marion, III. (Marion)
24	Tom Aagaard	PK	5-8	210	Sr.	Wheaton, III. (Wheaton North)
25	Derek Meadows	CB	5-11	182	So.	Colleyville, Texas (Covenant Christian Academy)
26	Jon Sesso	S	5-8	188	Jr.	Barrington, III. (Barrington)
27	Tim Shaw	CB	6-0	184	Jr.	Wellsboro, Pa. (Wellsboro Area)
28	Brian Leffler	S	5-9 5-0	181	Sr.	Aurora, III. (Waubonsie Valley)
28	Jacob Van Raaphorst	S	5-8	177	Fr.	Phoenix, Ariz. (Desert Vista)
29	Tyler Langs	CB	5-9 5-40	178	Sr.	Climax, Mich. (Climax-Scotts)
29	Matt McReynolds	CB	5-10	178	So.	Pflugerville, Texas (Pflugerville) / Texas State University
30	Brannen Dorman	FB	5-8	206	So.	Sebring, Fla. (Sebring)
31	Austin Driggers	ILB	5-8	180	So.	Wheaten III. (Cooper HS, Texas)
32	Peter Jarrett	TB	6-2	205	Fr.	Wheaton, III. (Wheaton-Warrenville South)
33	Robert Ramsay	DL	6-3	234	So.	Fredericksburg, Texas (Fredericksburg Heritage)
34	Rocky Gingg	TB	6-0 5-9	208	Jr.	Phoenix, Ariz. (Phoenix Christian)
35 36	Scott Roche	PK		203	So.	Evergreen, Colo. (Faith Christian)
36 37	Brian Hollett	S	6-1 5-0	204	Sr.	Rochester Hills, Mich. (Adams)
37 37	Dwight Lewis Eric Andersen	FB TE	5-9 6-1	200 225	Sr. Fr.	Winter Springs, Fla. (The Master's Academy) Elburn, Ill. (Aurora Christian)
38		OLB	5-11	205		
39	Cory Hart	PK	5-11 5-9	166	Jr. So.	Wheaten, III. (Wheaten North)
40	Dan DeMerchant	TE	6-3	231	So.	Wheaton, III. (Wheaton North)
41	JJ Clark	P/K	6-0	220	Fr.	Sammamish, Wash. (Eastlake)
	Jonathan Bosshard					Stow, Ohio (Cuyahoga Valley Christian Academy)
41	Dan Shear	FB	6-1 5-10	233	Sr.	Washington, D.C. (Home School)
42	Ryan Hoyt	ILB	5-10	223	Sr.	Broken Arrow, Okla. (Union)
43 44	Mike Dozeman	ILB	6-1	225	Jr.	Holland, Mich. (Holland Christian)
44 45	Beau Benton	FB	6-1	202	So.	O'Fallon, III. (O'Fallon Township)
45 46	Davis Skinner	FB	6-1 5-10	213	Fr.	Jacksonville, Fla. (The Bolles School)
46 47	Joey Anderson	ILB	5-10 5-10	215	So.	Bloomington, III. (Normal Community)
47 40	Jordan Chapman	ILB	5-10 5-10	208	So.	Indianapolis, Ind. (Carmel)
49 50	Joey Skogen	TB	5-10	190	Fr.	Lookout Mountain, Ga. (McCallie)
50	#Steven Lutes	OLB	6-1	225	Sr.	Maplewood, Minn. (Concordia Academy)
51 52	Pat Dansdill	ILB	6-2	200	Fr.	Wheaton, III. (Wheaton-Warrenville South)
52	Ben Johnson	OLB	5-7	184	Fr.	Puyallup, Wash. (Cascade Christian)

### 2009 WHEATON COLLEGE "THUNDER" NUMERICAL FOOTBALL ROSTER - CONTINUED

Ma	Blover	Pos.	U4	14/4	. v.	Hamataum (High Cahaal) / Braviaus Callage
<u><b>No.</b></u> 53	Player Richard Jacobson	OLB	<i>Ht.</i> 6-2	<u>Wt.</u>	Yr.	
53 54	Billy Linscott	OLB	5-9	218 198	So. Fr.	Tucson, Ariz. (Catalina Foothills) Shawnee Mission, Kan. (Rockhurst)
5 <del>4</del> 55	•	DL	5-9 6-1	240		
56	Nic O'Neal Sam VanHeest	ILB	6-1	194	Jr. Fr.	Peoria, Ariz. (Phoenix Christian)
57	JD East	ILB	6-0	240	So.	Grand Haven, Mich. (Grand Haven) Indianapolis, Ind. (North Central)
58		С	5-10	259		
56 59	Conner Bourne	DL	6-2	272	Jr. Er	Winter Park, Fla. (Lake Highland Prep)
60	Matt Dumond	C	6-2 6-0	255	Fr.	Sapulpa, Okla. (Victory Christian)
61	Nick Biggee	C	5-11		Jr.	Snellville, Ga. (Greater Atlanta Christian) Louisville, Ky. (Holland Hall, Okla.)
62	Chris Kragthorpe	G	6-1	247 270	So.	
64	Dan Dipzinski	OT	6-3	268	Sr.	Gaylord, Mich. (Gaylord)
	Luke Griffith	OL	6-3 6-2	200 243	Jr. Er	Dothan, Ala. (Houston Academy)
65 66	Tyler Friedl				Fr.	St. Charles, III. (Wheaton Academy)
66 67	Seth Gibson	OL	6-1	235	Fr.	Zionsville, Ind. (Zionsville)
67 68	Henk Brands	G G	6-2	300	Jr.	Aguanga, Calif. (Elsinore)
68	Dan Ransdell		6-0	257	Sr.	Versailles, III. (Brown County)
69 70	Caleb Cobb	DL	6-1	246	So.	Keller, Texas (Covenant Christian Acad.)
70	Ryan Dougan	DL	6-4	270	Jr.	Branson, Mo. (Branson)
71	Sean Ramsey Charlie Bell	G	6-2	270	So.	Batavia, III. (Batavia)
72 72		OL OT	6-2	263	Fr.	North Aurora, III. (Geneva) / College of DuPage
73	Tommy Burggraf		6-5	275	Jr.	Gunnison, Colo. (Gunnison)
74 75	Jonathan Zytkoskee	OL	6-2	268	Fr.	Bossier City, La. (Airline)
75 70	Scott Hutcherson	OL	6-3	300	Fr.	Brea, Calif. (Sonora)
76 77	Kyle Courtright	OL OT	6-6	266	Fr.	Royal Palm Beach, Fla. (Summit Christian School)
77 70	Justin Carpenter	OT C/C	6-5	275	Sr.	Tulsa, Okla. (Bishop Kelley)
78 79	Zach Bratkovich	C/G DL	6-1 6-3	271 271	Sr.	Wyckoff, N.J. (Ramapo)
80	Josiah Bubna	WR	6-0	174	Jr.	Dakar, Senegal (Dakar Academy)
81	Austin McCrary				So.	Colleyville, Texas (Covenant Christian Academy)
	Austin Zoerhof	TE	6-4	240	Jr.	Holland, Mich. (Holland Christian)
81 82	Chris Bradley Charlie Antal	WR WR	6-1 6-0	188 180	Fr.	Wheaton, III. (Wheaton North)
					Jr. Er	Vancouver, Wash. (Portland Christian, Ore.)
83	Morgan Cook	WR	6-3	210	Fr.	Fishers, Ind. (Heritage Christian)
84 85	Kolby Kemp	WR WB	5-9	187	So.	Redmond, Wash. (Bellevue Christian)
86	Jeffrey Peltz Adam Mosbrucker	WR	6-0 6-1	189 185	Fr.	Wheaton, III. (Wheaton North)
87		WR WR			Fr.	Glendale, Ariz. (Northwest Christian School)
88	EJ Hibbler	TE	6-3 6-1	200	So. Sr.	Manchester, Mo. (Parkway South) Wheaton, Ill. (Wheaton-Warrenville South)
89	#Mike Berttucci		6-4	240 227		
89	Seth Skogen	WR/TE WR	6-2	203	So.	Lookout Mountain, Ga. (McCallie) / Furman Univ.
	Trey Martin	K/P	5-10	203	Fr.	Wheaton, III. (Wheaton North)
90 01	Jordan Bishop		6-1		Fr.	Sheridan, Mich. (Central Montcalm)
91 92	Luke Terrell Charley Mitchell	DL DL	6-1	238 265	Fr. Jr.	Frisco, Texas (Plano) Dallas, Texas (Plano West)
93	John Carnegie	OLB	6-1	210	So.	Bradenton, Fla. (Bradenton Prep Academy)
94	_	DL	6-2	223		
9 <del>4</del> 95	Zach Dangeau Grant Tallon	DL	6-2 6-2	238	Fr. Jr.	Fayetteville, Ark. (Shiloh Christian School) Branson, Mo. (Branson)
95 96		TE	6-2 6-4	236 219		Grand Rapids, Mich. (Grand Rapids Christian)
96 97	Jesse Peterson Josh Bishop	DL	6- <del>4</del> 6-5	250	Fr. Sr.	Sheridan, Mich. (Central Montcalm)
97 98	David Seamon	DL	6-3 6-2	230 241	So.	Parkland, Fla. (Coral Springs Christian Academy)
99	Nick Theobald	DL	6-5	287	Sr.	Wheaton, III. (Wheaton North)
99	INICK THEODAID	DL	0-0	201	SI.	vincaton, iii. (vincaton Noltin)

### # - Denotes team captains

**Head Coach**: Mike Swider (14th season as Wheaton head coach, 24th year at Wheaton).

Assistant Coaches: Rod Sandberg (defensive coordinator and linebackers); Joe Davis (offensive coordinator and quarter-backs); Walt Whitehead (offensive line); Keith Bishop (receivers); Len Vanden Bos (running backs and special teams); Jeff Peltz (defensive line); Geoff Dartt (tight ends); Adam Richbart (defensive assistant); Kirk Sundberg (offensive assistant); Mike Freeland (student assistant, scout teams); Shane Woodward (defensive assistant, outside linebackers).

### 2009 WHEATON COLLEGE FOOTBALL PLAYER PROFILES - SENIORS



**24 Tom A**AGAARD PK, 5-8, 210, Sr. Wheaton, Ill./ Wheaton North

Major: Business/Econ.

2008: Brief action in his

second season. **2007:** Saw limited action in his first season with the football program after sitting out his freshman season. **High School:** Two years of varsity action for the Falcons...served as a team captain... also competed on the track and field and wrestling teams as a prep.



88 MIKE BERTTUCCI TE, 6-1, 240, Sr. Wheaton, III./ Wheaton-Warrenville So.

Major: Business/Econ.

2009: A returning starter slated to serve as a team captain this season. 2008: Earned Second Team All-CCIW honors at tight end...16 receptions for 249 yards, with five touchdown catches... caught three passes for a career-high 72 vards, with two touchdown receptions in a win at Carthage...had a touchdown catch in a 45-28 win at Franklin in NCAA Playoff Quarterfinal. 2007: Saw increased playing time as a sophomore with one catch for eight yards at Washington (Mo.)...made six total tackles on special teams...four of his special teams tackles came against Hope College. 2006: Saw limited varsity action as a Thunder rookie. High School: Helped lead the Tigers to conference championship in his senior season with 30 receptions, including three touchdown catches...All-Area and All-Conference honorable mention...team made the Illinois Class 8A semifinals in his junior and senior seasons.

Year	Rec.	Yds.	TD L	<u>onq</u>
2006	0	0	0	Ō
2007	1	8	0	8
2008	16	249	5	49
Career	17	257	5	49



**97 J**OSH **B**ISHOP DL, 6-5, 250, Sr. Sheridan, Mich./Central Montcalm

**Major:** Environmental Studies.

2008: Saw increased playing time as a junior...tallied three quarterback hurries and a tackle for lost yardage (-1 yards) in a Thunder win at Hope. 2007: Saw some varsity playing time as a sophomore...had an assisted tackle in a Thunder victory at North Central. 2006: Saw brief varsity action as a Thunder freshman. High School: First Team All-Conference selection on defense and an honorable mention honoree on the offensive side of the ball...First Team All-Area on defense...team captain... also played basketball and competed on the track and field team.

Year	<b>Tackles</b>	TFL/Yds.	Sack/Yds.
<u>Year</u> 2007	1	0.0/0	0.0/0
2008	1	1.0/1	0.0/0
Total	2	1.0/1	0.0/0



**78 Z**ACH BRATKOVICH C/G, 6-1, 271, Sr. Wyckoff, N.J./Ramapo

Major: Political Science

2008: Saw limited varsity action on the line. 2007:

Brief varsity action as a sophomore lineman. **2006**: Saw limited varsity action as a newcomer. **High School**: Helped lead team to a state championship in 2003 and semifinals in 2004 and 2005...also competed as in the shot put for the track and field team.



77 JUSTIN CARPENTER OT, 6-5, 275, Sr. Tulsa, Okla./ Bishop Kelley

Major: Business/Econ.

2009: Returns for his third

season as a starting tackle. 2008: A starter throughout the season for Wheaton, keying the offensive line. 2007: Was an anchor on the Thunder offensive line as a starting tackle. 2006: Experienced brief varsity action as a freshman. High School: An All-District pick...helped guide team to four consecutive state playoff appearances...three-time honoree as Bishop Kelley's "Player of the Week"...served as a captain in the Jim Thorpe All-Star Game.



62 DAN DIPZINSKI G, 6-1, 270, Sr. Gaylord, Mich./Gaylord

Major: History.

2009: Is a returning starter at guard. 2008: Was a

starter at guard in his first year on the offensive line after moving from the defensive line. 2007: made three total tackles, including two against North Central. 2006: Saw limited time in his first season. High School: Three-year varsity letterwinner... team captain...named First Team All-Conference in his junior and senior seasons and was an honorable mention selection as a sophomore...All-Region as a junior and senior...also wrestled and competed for the track and field team.



**2** FREDDY ELLIS WR, 5-11, 176, Sr. Keller, Texas/Keller

Major: Business/Econ.

2009: A returning starter at wide receiver. 2008:

Caught 35 passes for 574 yards, with six touchdown catches...caught at least one pass in every game, including three receptions or more in seven games...set career-highs with seven receptions for 112 vards in a 14-0 Wheaton victory at Trine in the First Round of the NCAA Playoffs... scored twice, including one score on a career-long 60-yard reception against North Central...caught three passes for 66 yards, with a touchdown at Mount Union in the Semifinals of the NCAA Playoffs. 2007: Saw increased action as a Thunder sophomore...had his first career catch, a 13-yard reception against Elmhurst... made two total tackles on special teams. 2006: Saw brief varsity action as a rookie. High School: A two-year varsity starter... All-District pick at wide receiver...made 45 receptions for 524 yards with two touchdowns...also competed for the track team.

Year	Rec.	Yds.	TD	Long
2006	0	0	0	Ō
2007	1	13	0	13
2008	35	574	6	60
Career	36	587	6	60

### 2008 WHEATON COLLEGE FOOTBALL PLAYER PROFILES - SENIORS



4 DANNY HINDMAN WR, 6-4, 217, Sr. Carmel, Ind./Westfield

Major: Communications

**2008:** A regular contributor as a junior, with 36 recep-

tions for 349 yards, with one touchdown catch...caught a career-high five catches in the NCAA Playoffs' First Round game against Trine...caught four passes for 47 yards in a win against North Park...had a touchdown catch at Elmhurst. 2007: Recorded two catches for 100 yards and one touchdown reception...had a 69-yard touchdown reception at Washington (Mo.). 2006: Saw limited varsity action in his first year. High School: A three-year varsity starter...his 650 yards on 25 receptions with seven touchdowns in his senior year is the third-most receiving yards in school history...three-time All-County and All-Conference...honorable mention All-State three times...A 2005 Indiana All-Star... three-year letterwinner for basketball team, setting the single-game, season and career blocked shots record.

Year	Rec.	Yds.	TD L	<u>ong</u>
2006	0	0	0	Ö
2007	2	100	1	69
2008	36	349	1	30
Career	38	549	2	69



**36 Brian Hollett** S, 6-1, 204, Sr. Rochester Hills, Mich./ Adams

Major: Biology.

2008: Saw considerable

playing time...made 25 total tackles, with 17 solos and four pass deflections...made eight tackles and broke up two passes against Wabash in the Second Round of the NCAA Plavoffs. 2007: Made three total tackles in a Thunder win against North Park. 2006: Saw brief varsity action as a freshman. High School: Has played on both sides of the ball as a defensive back and slot back...All-State, All-County and All-City as a senior...Team MVP and also named MVP of the defense...the 2003 Adams team won a state championship... squad posted undefeated regular seasons in 2004 and 2005, with trips to the state semifinals in both of those years.

Year	Tackles	PBU	INT/Yds.
2006	0	0	0/0
2007	3	0	0/0
2008	25	4	0/0
Career	28	4	0/0



**42 RYAN HOYT**ILB, 5-10, 223, Sr.
Broken Arrow, Okla./
Union

**Major:** Psychology and Biblical & Theological

Studies

2008: Made six solo tackles, with two tackles for lost yardage (-18 yards) in the season opener against Concordia (Wis.)...was injured against Concordia in the season opener and missed the rest of the season due to injury. 2007: Saw some varsity action as a sophomore...made a solo tackle in Thunder win against North Park. 2006: Saw limited action in his first year with the Thunder. High School: A two-year starter...317 career tackles in three seasons of high school football...named to Class 6A All-State team...All-District and All-City...a team captain...helped lead Union High School to consecutive State Championships in 2004 and 2005...has also played rugby as the Union Rugby Club was a state runner-up.



29 Tyler Langs CB, 5-9, 178, Sr. Climax, Mich./ Climax-Scotts

Major: History 2008: Returns for his third

year as a starter at cor-

nerback. 2008: Made 79 total tackles. including a team-best 62 solo stops... snagged five interceptions, with seven passes broken-up...made 34 total tackles in Wheaton's four NCAA Playoff games... recorded nine tackles, with two sacks and an interception in a win at Trine in the NCAA First Round...made nine solo tackles with a tackle for lost yardage against Carthage...had a 50-yard interception return and made six tackles at Elmhurst... recorded nine tackles in the NCAA Semifinals at Mount Union. 2007: Was third on the Thunder defense with 58 total tackles. including 48 solos...had three interceptions and 11 pass break-ups...returned an his first career interception 38 yards for a touchdown at Washington (Mo.)...made five solo tackles and had an interception at North Central...nine total tackles against Carthage...made eight tackles at Elmhurst. 2006: Saw brief varsity action as a freshman for Wheaton. High Tyler Langs continued...

School: A four-year varsity letterwinner at both defensive back and quarterback... team won the 2004 state title...Detroit Free Press First Team All-State as a senior and captain of the All-State team... All-Area in his junior and senior seasons... First Team All-Conference at quarterback and cornerback in his junior and senior seasons...a First Team All-State selection in both basketball and baseball...state championship qualifier in track and field... as a senior Tyler earned All-State honors in four different sports.

<u>Year</u>	<b>Tackles</b>	TFL/Yds.	INT/Yds.
2006 2007 2008	0	0.0/0	0/0
2007	58	1.5/2	3/62
2008	79	4.5/29	5/71
Career	110	5.5/31	8/133



28 BRIAN LEFFLER S, 5-9, 181, Sr. Aurora, III./ Waubonsie Valley

Major: Communication

2008: Played in several

varsity games, recording seven total tackles, including six solos...made two tackles, with a pass break-up against Hope...recorded two solo stops in a win at Carthage.2007: Brief varsity competition in his sophomore season. 2006: Saw limited varsity action as a freshman. High School: A two-year varsity letterwinner and starter that served as a wide receiver and punt returner...helped guide his team to two playoff appearances.

Year	Tackles	PBU	INT/Yds.
2006	0	0	0/0
2007	0	0	0/0
2008	7	2	0/0
Career	7	2	0/0



**37 DWIGHT LEWIS** *FB, 5-9, 200, Sr. Winter Springs, Fla./ The Master's Academy* 

**Major:** Christian Formation and Ministry.

2008: Saw limited varsity action. 2007: Brief varsity action. 2006: Saw limited varsity playing time as a freshman. High School: Team captain as a senior... "Coach's Award"...recorded 90 tackles in one season as a defensive player...also played basketball.

### 2009 Wheaton College Football Player Profiles - Seniors



**50 STEVEN LUTES** OLB, 6-1, 225, Sr. Maplewood, Minn./Concordia Academy

**Majors:** Psychology and Biblical & Theological Studies

2009: Serving as a team captain this season. 2008: Was a regular contributor on defense, making 18 total tackles, with a quarterback hurry...made a career-high four total tackles in a Thunder win against Illinois Wesleyan...recorded three tackles at Hope. 2007: Saw increased playing time as a sophomore, with two total tackles. 2006: Saw brief varsity action. High School: A three-time letterwinner... twice a team captain...two-time All-Conference... winner of the Beacon Award...two-time letterwinner in basketball...three-time letterwinner in track and was a two-time state qualifier in the 110-meter hurdles... Academic All-State.

Year	Tackles	TFL/Yds.	INT/Yds.
2006	0	0.0/0	0/0
2007	2	0.0/0	0/0
2008	18	0.0/0	0/0
Career	20	0/0	0/0



85 ANDY McCLAIN WR, 5-10, 185, Sr. Austin, Texas/ Westwood

Major: Business/Econ.

2008: Caught eight passes

for 141 yards...returned six kickoffs for 117 yards...set career-highs with five catches for 114 yards in a victory against Millikin, with a career-best 48-yard reception... returned five kickoffs against North Central for 104 yards, including a long return of 31 yards. 2007: Saw considerable varsity action, primarily on special teams, making eight total tackles. 2006: Saw brief varsity action. High School: Second Team All-District and Academic All-District as a junior and senior...First Team Academic All-State...team's "Most Valuable Receiver"...National Football Hall of Fame Scholar-Athlete...team captain...also competed on the track and field team.

Year	Rec.	Yds.	TD L	<u>ong</u>
2006	0	0	0	Ō
2007	0	0	0	0
2008	8	141	0	48
Career	8	141	0	48



3 SEAN NORRIS QB/P, 6-0, 205, Sr. Wheaton, III./ Wheaton North

Major: Communication.

2009: A team captain this

season. 2008: Second Team All-CCIW as a junior...completed 293 of his 512 passing attempts for 3,137 yards and a school single-season record 32 touchdown passes... set a school record with 3,383 yards of total offense...threw for 946 yards, with nine touchdowns in four NCAA Playoff games... set a Wheaton single game record with a 94.4% completion percentage on 17-of-18 passing against North Park...threw four touchdown passes and ran for another score, with 277 passing yards in NCAA Second Round win at Wabash...had a season-high 315 passing yards in the 14-0 NCAA Playoff First Round win at Trine as he ran into the end zone once and passed for a touchdown...he was 12-for-16 passing for 284 yards, with four touchdowns in a win at Carthage. 2007 Saw considerable playing time at guarterback and punter... he threw for a team-high 1,255 yards and 11 touchdowns...threw three touchdowns for 204 yards at North Central...threw for a career-high 374 yards, with two touchdowns against Carthage...averaged 36.8 yards per punt on 42 punts...had a careerlong punt of 57 yards at Albion...booted 18 punts inside the 20-yard line. 2006: Averaged 37.1 yards per punt on 32 punts... kicked five punts inside the 20-vard line and four punts of 50 yards or more...had a season-long punt of 55 yards at Millikin. High School: Three-year varsity letterwinner, with 36 career touchdowns and 3,800 career passing yards...named Class 7A All-State...All-Area and All-Conference... Gatorade "Player of the Year" ... a twotime team MVP....Academic All-State... two-time team captain..National Football Foundation Scholar-Athlete...three-year letterwinner in basketball.

PASSING					
Year	Cmp-Att	Yds	TD	Int	Long
2006	0-0	0	0	0	Ö
2007	83-150	1255	11	8	69
2008	210-362	3137	32	14	60
Career	293-512	4392	43	22	69
PUNTING					

PUNTING				
Year	Punts	Yards	YPP	
2006	32	1187	37.1	
2007	42	1547	36.8	
2008	31	1056	34.1	
Career	105	3790	36.1	



68 DAN RANSDELL G, 6-0, 257, Sr. Versailles, III./ Brown County

Major: Christian Formation & Ministry

2008: Saw some action on the Thunder line in his junior season. 2007: Made contributions as a sophomore. 2006: Saw brief varsity action as a freshman. High School: A three-year starter...All-State and All-Conference as a senior...selected as a "Tri-State All-Star"...Academic All-State.



**41 DAN SHEAR** FB, 6-1, 233, Sr. Washington, D.C./ Home school

Major: Political science

2008: Saw limited var-

sity action in his first year. **High School:** Played four years of varsity basketball, earning team MVP honors...led team to a NVIAC Title...three years of varsity action in baseball...Army ROTC scholarship.



99 NICK THEOBALD DL, 6-5, 287, Sr. Wheaton, III./ Wheaton North

Major: Communication.

2009: Is a returning starter.

2008: Second Team All-CCIW...37 total tackles, with 5-1/2 tackles for lost yardage...recorded two quarterback sacks for 17 yards at Carthage...tallied six total tackles in a victory against Bethel. 2007: Made 31 total tackles, with six tackles for loss, and a forced fumble...seven tackles against Augustana...had five solo tackles and a tackle for lost yardage at Illinois Wesleyan...made two tackles for loss, including a sack against North Park. 2006: Played in three games, with three total tackles...made two total tackles against Washington (Mo.). High School: Threeyear varsity letterwinner...All-Area and All-Conference selection...winner of Wheaton North's "Best Defensive Lineman Award"... three seasons of varsity wrestling, earning All-Area and All-Conference honors.

Year	Tackles	TFL/Yds.	Sack/Yds.
2006 2007 2008	3	0.0/0	0.0/0
2007	31	6.0/26	2.5/19
2008	37	5.5/25	2.5/19
Total	71	11.5/51	5.0/39

### 2009 WHEATON COLLEGE FOOTBALL PLAYER PROFILES - JUNIORS



82 CHARLIE ANTAL WR, 6-0, 180, Jr. Vancouver, Wash./ Portland Christian (Ore.)

Major: Communication.

2008: Had 13 receptions for 187 yards and one touchdown catch...recorded his first collegiate touchdown on a career-best 41-yard reception against Millikin...tallied a career-high three receptions at Mount Union in the NCAA Semifinals. 2007: Saw limited varsity action as a freshman. Other: Also plays baseball at Wheaton, hitting .309 with 67 RBI and 69 runs scored in two seasons...set a new Wheaton singleseason record with 11 home runs in 2009. High School: Recorded 39 career touchdowns, with 3,413 all-purpose yards... helped lead team to State Semifinals and a League Championship in 2006...twice named All-State...2006 league MVP and twice named the league's Offensive Player of the Year...three-time All-Conference... also competed in basketball, baseball and track, earning 16 varsity letters in four different sports...helped lead baseball team to a 2007 State Championship and was a First Team All-State pick...won the 2007 State Championship in the long jump.

Year	Rec.	Yds.	TD L	ong
2007	0	0	0	Ō
2008	13	187	1	41
Career	13	187	1	41



60 NICK BIGGEE C, 6-0, 255, Jr. Snellville, Ga.,/ Greater Atlanta Christian

**Major:** Applied Health Science

2009: Is a likely starter this season at center. 2008: Saw considerable playing time at guard as a Thunder sophomore. 2007: Limited varsity action as a freshman. High School: A three-year letterwinner on the gridiron at Greater Atlanta Christian... selected as the Gwinnett County Touchdown Club Player of the Month...played for Jimmy Chupp, the father of former Wheaton All-Conference performers Jeremy and Joe Chupp.



58 CONNER BOURNE C, 5-10, 259, Jr. Winter Park, Fla./ Lake Highland Prep

Major: Communication.

2008: Saw limited varsity

action as a sophomore. **2007:** Brief varsity action in his debut season with the Thunder. **High School:** A three-year starter at Lakeland Prep, including three playoff appearances...named his team's "Offensive Lineman of the Year"...also wrestled for two years, finishing third in the District as a sophomore and was third as a junior.



67 HENK BRANDS G, 6-2, 300, Jr. Aguanga, Calif./ Elsinore

Major: Business/Econ.

2008: Received brief varsity action. 2007: Limited varsity playing time as a freshman. High School: All CIF selection...All-League and All-Valley honoree...All-County...Offensive Player of the Year...National Football Foundation



Scholar-Athlete.

**79 J**OSIAH **B**UBNA DL, 6-3, 271, Jr. Dakar, Senegal./ Dakar Academy

**Majors:** Business/Econ. and International Relations.

**2008:** The 2008 campaign was his first season with the Thunder. **High School:** Played basketball at Dakar Academy... church building outreaches in Senegal.



73 TOMMY BURGGRAF OT, 6-5, 275, Jr. Gunnison, Colo./ Gunnison

Major: Business/Econ.

2008: Saw increased varsity playing time as a Thunder sophomore.
2007: Brief varsity action in his rookie season with the Thunder. High School: A three-year varsity starter on offense and defense...two-time First Team All-Conference selection...a First Team All-State offensive line selection as a senior... named the league "Lineman of the Year" as a senior...team captain.



**70 R**YAN **D**OUGAN DL, 6-4, 270, Jr. Branson, Mo./Branson

**Major:** Biblical & Theological Studies and Christian Formation & Ministry

2008: Saw increased playing time as a sophomore, with two total tackles...recorded a solo tackle in a win at Concordia (Wis.). 2007: Saw limited varsity action in his freshman season. High School: A three-year varsity letterwinner...set Branson High School's records for quarterback sacks and tackles for lost yardage...Second Team All-State and First Team All-District in 2006...First Team All-Conference OT and DE as a senior...the 2006 All-Tri Lakes "Player of the Year".

<u>Year</u>	<b>Tackles</b>	TFL/Yds.	Sack/Yds.
2007	0	0.0/0	0/0
2008	2	0.0/0	0.0/0
<u>Year</u> 2007 2008 <b>Total</b>	2	0.0/0	0.0/0



43 MIKE DOZEMAN MLB, 6-1, 220, Jr. Holland, Mich./ Holland Christian

**Majors:** Applied Health Science

2008: Received considerable playing time as a sophomore...made 15 total tackles, including eight solo stops...recorded a career-high three tackles, all solos, in a Wheaton win at Concordia (Wis.)...tallied two total tackles apiece in Wheaton's playoff wins at Wabash and at Franklin.... recorded two tackles and broke-up two passes in a win at Hope College. 2007: Saw brief action as a Thunder rookie. High School: A four-year varsity letterwinner at Holland Christian...a three-time All-Conference and All-Area selection... also competed on the basketball and track and field teams.

	<u>Tackles</u>	TFL/Yds.	Sack/Yds.
2007 2008	0	0.0/0	0/0
2008	15	0.0/0	0.0/0
Caree	r 15	0.0/0	0.0/0

### 2008 Wheaton College Football Player Profiles - Juniors



34 Rocky Gingg TB, 6-0, 208, Jr. Phoenix. Ariz./ Phoenix Christian

Major: Applied Health Science

2009: A returning starter at tailback. 2008: Carried the ball a school-record 280 times...for 1,290 yards, the second-highest single-season mark in school history, with 15 touchdowns...First Team All-North Region pick by D3football.com...First Team All-CCIW, posting the most rushing yards and most rushing touchdowns in the league for 2008...scored twice and established a career-high with 145 rushing yards in a win at Franklin in the NCAA Quarterfinals...ran for 136 yards on 35 carries in a victory at Augustana...tallied 123 rushing yards, with two touchdowns against Illinois Wesleyan. 2007: Played in eight games as a freshman, with 196 yards on 54 carries for five touchdowns... scored a touchdown in his first collegiate game, a win at Washington (Mo.)...carried the ball 10 times for 65 yards, with two touchdowns against Hope...rushed for 50 yards, with a touchdown against North Park. High School: An All-State selection as both a running back and linebacker... helped lead team to State Titles in his freshman and sophomore seasons... named Most Valuable Offensive Player in the region...also wrestled, winning a state title as a senior.

Year	Att.	Yds.	TD	Lg
2007	54	198	5	18
2008	280	1290	15	45
Career	334	1488	20	45



64 LUKE GRIFFITH OT, 6-3, 268, Jr. Dothan, Ala./ Houston Academy

Major: Business/Econ.

2008: Saw increased var-

sity action in his sophomore season. 2007: Saw limited varsity action as a freshman. High School: A three-year varsity letterwinner...All-WAC Elite Team...helped lead Houston Academy to three Region Championships and two undefeated regular seasons...also played two years of varsity basketball.



38 Cory Hart OLB. 5-11. 205. Jr. Wheaton, III./Wheaton-Warrenville South

Major: Geology

2008 Saw considerable

action as a sophomore linebacker, tallying 17 total tackles, including 2-1/2 tackles for loss...recorded a career-high five total tackles, with an interception return of 29 vards against North Park...made three tackles, with a tackle for lost vardage at Wabash in the NCAA Plavoffs' Second Round. 2007: Brief varsity action as a freshman. High School: Helped lead the Tigers to a Class 8A State Championship as a senior and a State Semifinal appearance as a junior...played three years of volleyball at Wheaton-Warrenville South.

	<b>Tackles</b>	TFL/Yds.	INT/Yds.
2007	0	0.0/0	0/0
2008	17	2.5/6	1/29
Caree	r 17	2.5/6	1/29



7 Drew Johnson TB, 5-11, 186, Jr. Savannah, Ga./ Savannah Country Day

Major: Political Science

2008: Limited varsity play-

ing time. 2007: Saw brief varsity action as a rookie. High School: Named the team MVP...earned All-City and All-Region recognition...earned All-City honors in soccer...also played basketball.



17 BRYAN McBROOM CB, 6-1, 180, Jr. Keller, Texas/ Liberty Christian

Major: Communication

2008: Saw brief varsity playing time as a sophomore...recorded two tackles on the season, both tackles came in a Thunder win at Concordia (Wis.). 2007: Limited varsity action in his debut season at Wheaton. High School: Four-year varsity letterwinner...Second Team All-District as a junior...All-State in track all four years of high school...helped lead team to two district championships and two state runner-up efforts...also competed in basketball in addition to track.

Year	Tackles	PBU	INT/Yds.
2007	0	0	0/0
2008	2	0	0/0
Career	2	0	0/0



92 CHARLEY MITCHELL DL, 6-1, 265, Jr. Frisco. Texas/ Plano West

Major: Political Science.

2008: Saw limited varsity

action as a sophomore. 2007: Brief varsity playing time as a freshman. High School: Three-year varsity letterwinner...earned three All-District nods in his career...also competed in track and basketball.



13 KYLE NOTCH OLB, 5-10, 205, Jr. Waukesha, Wis./ Waukesha West

Major: Christian Formation and Ministry.

2008: Saw increased varsity playing time, as a defensive back...made seven total tackles, including six solos...made a career-high two tackles at Wabash in the Second Round of the NCAA Playoffs. 2007: Limited varsity action as a freshman. High School: Helped lead team to a State Championship in 2004...served as a team captain as a senior...Coach's Award...two-time honorable mention All-Conference...Scholar-Athlete Award...also wrestled and played baseball as a prep.

	<b>Tackles</b>	TFL/Yds.	INT/Yds.
2007 2008	0	0.0/0	0/0
2008	7	0.0/0	0/0
Caree	r 7	0.0/0	0/0



55 NIC O'NEAL DL, 6-1, 240, Jr. Peoria, Ariz./ Phoenix Christian

Major: Business/Econ.

2008: Saw considerable

playing time, with 14 total tackles, five tackles for loss and two sacks...tallied two tackles for lost yardage, including a sack at Augustana...made three total tackles at Mount Union in the NCAA Semifinals. 2007: Made a solo tackle for lost yardage of seven yards at North Park. High School: First Team All-State and All-Region as a senior...named to the All-Phoenix team...team captain as a senior...named best defensive lineman... team MVP...also wrestled and competed on the track and field team as a prep...has 10 years of experience in karate.

Year	Tackles	TFL/Yds.	Sack/Yds.
2007	1	1.0/7	1/7
2008	14	5.0/28	2.0/18
Caree	15	6.0/35	3 0/25

### 2009 WHEATON COLLEGE FOOTBALL PLAYER PROFILES - JUNIORS AND SOPHOMORES



**26 Jon S**ESSO S, 5-8, 188, Jr. Barrington, III./ Barrington

Major: Communication

2008: Tallied four total tackles, including three solo stops...returned a kickoff 18 yards at Hope College. 2007: Brief varsity action in his debut season. Other: Also a member of the Thunder wrestling team. High School: Played two seasons of varsity...named special teams MVP as a returner...helped lead team to Class 8A Quarterfinals as a senior.

Year	Tackles	PBU	INT/Yds.
2007	0	0	0/0
2008	4	0	0/0
Career	4	0	0/0



**27 Tim Shaw** CB, 6-0, 184, Jr. Wellsboro, Pa./ Wellsboro Area

Major: English

2008: Brief varsity playing

time. **2007:** Had limited varsity action. **High School:** Team MVP...All-League selection...Team Captain...2007 Wellsboro Male Athlete of the Year...also played basketball and baseball.



95 GRANT TALLON DL, 6-2, 238, Jr. Branson, Mo./Branson

Major: Applied Health

Science

2008: Brief varsity action,

making a solo tackle in a Thunder win at Concordia (Wis.). **2007:** Saw brief varsity action as a rookie. **High School:** Second Team All-Conference...an All-Area selection...also competed on the basketball and track and field teams as a prep.



22 Brady Wright TB, 6-0, 195, Jr. Stow, Ohio/ West Geauga

**Major:** Biblical and Theological Studies.

2008: Played in five games, with 10 carries for 36 yards...two carries for 13 yards, including a career-long 11-yard run at Wabash in the NCAA Playoffs' Second Round. 2007: Played in five games, with 18 carries for 39 yards...carried the football six times for 22 yards against Hope.

Brady Wright continued...

High School: All-State honorable mention...First Team All-Conference at running back...county offensive MVP...set school single-season records rushing yards and touchdowns...team co-captain...National Football Foundation Scholar-Athlete Award...also played basketball.

Year	Att.	Yds.	TD	Long
2007	18	39	0	9
2008	10	36	0	11
Career	28	75	0	11



81 Austin Zoerhof TE, 6-4, 240, Jr. Holland, Mich./ Holland Christian

**Major:** Business/Econ. **2008:** Saw brief varsity action, making two catches

for 18 yards...his first collegiate reception was an 11-yard catch against North Park... had an eight-yard catch against North Central. 2007: Limited varsity playing time as a Thunder freshman. High School: An All-Area and All-Conference pick as a senior with nine touchdowns on offense and 70 tackles on defense...helped lead team to its first playoff appearance in school history.

Year	Rec.	Yds.	TD L	<u>.ong</u>
2007	0	0	0	Ö
2008	2	19	0	11
Career	2	19	0	11



46 JOEY ANDERSON ILB, 5-10, 215, So. Bloomington, III./ Normal Community

Major: undecided

2008: Saw brief varsity ac-

tion as a freshman. **High School:** Played four years of varsity football and a three-year starter...a team captain...a member of the 2006 State Champions and 2005 State Runner-up...an All-Conference selection... Academic All-State...four years of track and two seasons of basketball...mission trip to the Dominican Republic.



**44 BEAU BENTON**FB, 6-1, 202, So.
O'Fallon, Ill./
O' Fallon Township

**Major:** Biblical and Theological Studies.

**2008:** Saw limited varsity competition as a rookie. **High School:** Three years of varsity football...won the "Team Leadership Award"...also played basketball and track...member of the 2006-07 basketball team that placed second in Illinois...Illinois State Scholar Citizenship Award.



93 JOHN CARNEGIE OLB, 6-1, 210, So. Bradenton, Fla./ Bradenton Prep Acad.

Major: Political Science

2008: Brief varsity action in

his first season. **High School:** Three years of varsity football and a two year starter... First Team All-State.



47 JORDAN CHAPMAN ILB, 5-10, 208, So. Indianapolis, Ind./ Carmel

**Majors:** Christian Formation & Ministry and Biblical & Theological Studies.

2008: Saw brief playing time as a freshman, with five total tackles...recorded three solo tackles, with a tackle for loss at Hope College...tallied two solo tackles, with a tackle for lost yardage at Concordia (Wis.). High School: A three-year varsity starter... Linebacker MVP...Big Hitter Award...Player of the Game...Micheal J. Scheller Teammate award...Captain Award...helped lead team to a State Championship... National Merit Commended student... Kiwanis Club Scholarship.

	<b>Tackles</b>	TFL/Yds.	Sack/Yds.
2008	5	1.0/4	0.0/0

### 2009 WHEATON COLLEGE FOOTBALL PLAYER PROFILES - SOPHOMORES

40 JJ CLARK
TE, 6-3, 221, So.
Sammamish, Wash./
Eastlake
Major: History.

2008: Played in eight games as a freshman, with four receptions for 31 yards...had a career-best 15 yard reception in a victory against Illinois Wesleyan...caught two passes in the NCAA Playoffs' Second Round at Wabash. High School: A three-year varsity letterwinner and a two-year starter...Scholar- Athlete Award...All-King County...team captain as a senior...Most Inspirational... National Football Foundation Scholar-Athlete Award...Marine Corp. Distinguished Scholar-Athlete Award.

Year	Rec.	Yds.	TD	Long
2008	4	31	0	15

69 CALEB COBB DL, 6-1, 246, So. Keller, Texas/Covenant Christian Academy

Major: History.

2008: Saw limited action as a freshman. **High School**: A three-year starter...Defensive MVP...helped lead team to a State Championship...First Team All-State and All-District at defensive tackle.



39 DAN DEMERCHANT PK, 5-9, 166, So. Wheaton, III./ Wheaton North

Major: Business/Econ.

2008: Brief varsity com-

petition as a Thunder freshman. **High School:** Four years of football for the Falcons...booted the second-longest field goal in IHSA Class 7A history and the eighth- longest field goal in IHSA history... also competed in basketball, soccer, baseball, tennis, track, and swimming during his high school career.



30 Brannen Dorman FB, 5-8, 206, So. Sebring, Fla./Sebring

Major: Political Science.

2008: Brief varsity action as a rookie. High

School: A three-year varsity starter... FACA All Conference...All-County and All-Heartland...South Central All-Star game... reached the State Finals in weightlifting... Army Scholar-Athlete...FACA All-Star Scholarship National Honor Roll...National Society of High School Scholars...National Honor Society.



31 Austin Driggers ILB, 5-8, 180, So. Wheaton, III./ Cooper (Texas)

**Majors:** Applied Health Science and Secondary Education.

High School: A three-year varsity starter... First Team All-Big Country Super-team Linebacker...Exchange Club "Defensive Player of the Year"...named the Cooper "Most Valuable Linebacker"...Team Captain...Cooper Football Top Academic Achievement Award...a Big-Country FCA All-Star Game Selection...named the Cooper High School "Most Outstanding Male Athlete"...a three-year letterwinner in baseball...First Team All-District in baseball and was named the team's "Offensive Player of the Year". Family matters: Austin's father, Lee, is in his second year as Wheaton's head baseball coach.



**57 JD E**AST ILB, 6-0, 240, So. Indianapolis, Ind./ North Central

Major: undecided.

2008: Saw varsity playing

time as a rookie with five total tackles... made three total tackles at Wabash in the Second Round of the NCAA Playoffs. **High School:** Three years of varsity football... a two-year starter...team MVP... twice named All-Conference and All-County...a team captain...All-State as a junior...an Eagle Scout...two-time Academic All-Conference...National Honor Society.

Year	<b>Tackles</b>	TFL/Yds.	Sack/Yds.
2008	5	0.0/0	0.0/0



14 RYAN FOSTER S, 6-0, 181, So. Claremore, Okla./ Claremore

Major: undecided

action as a Wheaton freshman. **High School:** A three-year varsity starter... team captain as a senior...team MVP... All-District MVP at defensive back...Class 5AAll-State...USAA National English Merit Award...Oklahoma Indian Honor Society in 2007 and 2008...2008 Oklahoma Aca-

demic Scholar.



9 DANIEL HARRIST QB, 5-10, 182, So. Castle Rock, Colo./ W.E. Boswell (Texas)

Major: undecided

2008: Limited varsity play-


ing time as a Thunder rookie. **High School:** First Team All-District...Honorable Mention All-State...team offensive MVP...captain...also competed in track and powerlifting.



87 E.J. HIBBLER WR, 6-3, 200, So. Manchester, Mo./ Parkway South

**Major:** Applied Health Science

2008: Saw brief varsity playing time as a newcomer. High School: Four years of varsity football, including two seasons as a starter...four years on the track team...a sectional qualifier in the high jump...Missouri Leadership Award...President's Plus Award...on the Honor Roll four years... Citizenship Honor Roll for four years... Spirit of Excellence Award Recipent.



53 RICHARD JACOBSON OLB, 6-2, 218, So. Tucson, Ariz./Catalina Foothills

Major: Communication.

2008: Limited varsity com-

petition as a Thunder freshman. **High School:** A two-year starter for Catalina Foothills High School...served as a team captain...Amor Ministries.

### 2009 WHEATON COLLEGE FOOTBALL PLAYER PROFILES - SOPHOMORES



84 KOLBY KEMP WR, 5-9, 187, So. Redmond, Wash./ Bellevue Christian

Major: undecided

2008: Saw some varsity action as freshman...made his first career catch with an 11-yard reception in a Thunder victory at Carthage College. High School: Recepient of the "Coaches Award"...named "Most Versatile"...named a team captain...three Scholar-Athlete Awards...also competed in track and was a member of the State Championship 4x100-meter relay team in 2007...National Honor Society.



61 CHRIS KRAGTHORPE C, 5-11, 247, So. Louisville, Ky./ Holland Hall (Okla.)

Major: Business/Econ.

2008: Limited varsity playing time in his rookie season with the Thunder. High School: A five-year letterwinner and three-year starter...named All-Metro by the Tulsa World...helped guide his team to two straight championship games...missions trip to the Dominican Republic. Family matters: Chris' father, Steve, is the head football coach at University of Louisville.



11 JORDAN LANGS OLB. 5-11. 215. So. Climax, Mich./ Climax-Scotts

Majors: History and Secondary Education.

2009: Moves to linebacker from defensive back. 2008: Played in 11 varsity games as a freshman with seven total tackles... blocked a field goal at Carthage...three of his six solo tackles for the year came in the NCAA Playoffs. High School: A three-year varsity starter...three-time Allleague...twice named All-State...selected to Michigan's East/West All-Star game... team won a State Title in his freshman year...also played for basketball, baseball, track and wrestling teams...Michigan Academic All-State...Michigan Merit Award. Family matters: His brother Tyler is a junior with the Thunder.

Year	Tackles	TFL/Yds.	Sack/Yds.
2008	7	0.0/0	0.0/0



10 BUDDY LEGENS CB, 5-8, 165, So. Martin, Tenn./Westview

Major: Business/Econ.

2008: Limited varsity playing time. High School:

A two-year varsity starter... team captain...'07 U.S. Army All-Academic Team... All-West TN Honorable Mention...All Region...named "Best Defensive Back"...also played soccer, tennis and baseball.



23 MICAH MARKLEY CB, 5-8, 160, So. Marion, III./Marion

Major: undecided.

2008: Brief varsity action as a freshman. High

School: A three-vear varsity starter...All-Conference on both sides of the ball as a senior...member of the All-South football team...helped guide his team to the IHSA Quarterfinals in 2007 and Semifinals in 2008...missions trips to Colorado and South Dakota...Illinois State Scholar.



80 Austin McCrary WR. 6-0. 174. So. Colleyville, Texas/ Covenant Christian Academy

Major: Business/Econ.


2008: Saw limited varsity playing time in his first season. High School: A four-year varsity starter... All-State at receiver and running back...team won the TAPPS Class 3A State Title...also on basketball and track teams... a three-time State Champion in track. Family matters: His brother Justin is a Thunder sophomore.



8 Justin McCrary S, 5-11, 191, So. Colleyville, Texas/ Covenant Christian Academy

Major: undecided

2008: Brief varsity action in his debut season with the Thunder. High School: An All-State selection...team won the TAPPS Class 3A State Championship. Family matters: His brother Austin is also a Thunder sophomore.



18 BRIAN McMullen S/P, 6-3, 211, So. Oceanside, Calif./Vista

Major: Business/Econ. and **Environmental Studies** 

2008: Saw some varsity

action as a freshman...made a solo tackle in a Thunder win at Augustana...booted a 40-yard punt against North Park. High School: Named team MVP... All-league honors on both offense and defense... All-North County on offense...All-San Diego on offense...All-CIF Academic First Team...All-CIF... National High School and College Hall of Fame award winner...missions trip to Costa Rica.



15 GARRETT MEADOR QB. 6-2, 210, So. Fishers, Ind./ Heritage Christian

Major: Business/Econ and Political Science.

2008: Limited action as a freshman. High School: A three-year varsity starter...as a senior guided his team to a 13-2 record and a State Runner-up finish... named "National Offensive Player of the Year" and First Team All-American by the National Christian Schools Athletic Association (NCSAA)...All-State...All-City...holds the eighth-best single-season passing yardage mark in state history...team captain... team MVP and "Will to Win" award winner...also played baseball.



37 DEREK MEADOWS CB, 5-11, 182, So. Colleyville, Texas/ Covenant Christian Academy

Major: Business/Econ.

2008: Brief varsity action in his debut season. High School: A two-year varsity starter... 2007 team MVP...All-State First Team on offense and All State honorable mention on defense...Second Team All-District on defense in 2006...team won the TAPPS Class 3A State Title...also competed in gymnastics, wrestling and track.

### 2009 WHEATON COLLEGE FOOTBALL PLAYER PROFILES - SOPHOMORES AND FRESHMAN



33 ROBERT RAMSAY DL, 6-3, 234, So. Fredericksburg, Texas/ Fredericksburg Heritage

Major: undecided

2009: Moves to defensive line from tight end. 2008: Saw brief playing time as a freshman. High School: A four-year varsity starter...helped lead team to three TAPPS State Championships... also competed for four years in track and basketball...Academic All-State...National Merit commendation...went on a medical mission to Cameroon.



**71 SEAN RAMSEY** G, 6-2, 270, So. Batavia, III./Batavia

Major: Business/Econ.

2008: Saw some varsity action on the Thunder line

as a freshman. **High School:** A three-year varsity starter... Team MVP... All-Area team pick by the *Daily Herald, Kane County Chronicle* and *Beacon News...*two-time All-Conference...All-State Academic...also played basketball...Illinois State Scholar.



35 SCOTT ROCHE PK, 5-9, 203, So. Evergreen, Colo./ Faith Christian

Major: Business/Econ.

2008: Saw limited action as

a tailback during his freshman year, carrying the ball three times for six yards against North Park. **High School:** Three years of varsity football...Second Team All-State... helped lead team to 2004 and 2006 State Championships...also played lacrosse and competed in the Junior Olympics in freestyle skiing.



98 DAVID SEAMON DL, 6-2, 241, So. Parkland, Fla./ Coral Springs Christian

Major: Business/Econ.

2008: Limited varsity action

as a freshman. **High School:** A four-year letterwinner who was a three-year on both offense and defense... All-State selection... three-time All-Conference...twice named All-County...also played basketball...Salutatorian.



20 CHARLIE VELLING TB, 5-8, 185, So. Puyallup, Wash./ Cascade Christian

Major: Biology

2008: Brief varsity ac-

tion as a freshman. **High School:** Washington state Class 1A "Player of the Year"... twice named All-State... is the fifth-leading rusher in state history, with 5,719 yards... two-time South Puget Sound First Team...three-time All-League...three team MVP awards...also participated in wrestling, golf, track and soccer...fifth in the long jump at the State Track Championships...competed at the 2007 State Wrestling Championships.



12 JUSTIN ZELLER WR, 6-0, 204, So. Indianapolis, Ind./ North Central

**Majors:** Applied Health Science and Biology

2008: Saw limited varsity action in his debut season. Other: Also plays baseball at Wheaton...hit .329, with seven homers, 44 runs and 44 RBI as a freshman outfielder. High School: A two-year varsity starter...two-time Academic All-Conference...team captain...also played baseball, earning All-State honors... Outstanding Science Student Award.

93

**1 TEDDY W**ATKINS WR, 5-10, 184, So. Washington, Mo./ St. Francis Borgia

Major: Philosophy

2008: Saw considerable

plaving time as a freshman...caught three passe for 44 yards...nine kick returns for 221 yards...returned three kicks for 108 yards against North Park, including a season-long return of 63 yards...had a season long 23-yard reception at Wabash in the NCAA Playoffs. High School: Helped lead team to the Class 3A State Semifinals...Second Team All-State as a senior...All-Metro and All-Area...National Football Foundation Scholar-Athlete... Team Leadership Award...Second All-Time in school history in career receiving yards and third in single-season yards... also played baseball, earning All-State honorable mention honors.

	RE	CEIVING		
<u>Year</u>	Rec.	Yds.	TD	Long
2008	3	44	0	23
	KICKOFF RETURNS			
<u>Year</u>	Ret.	Yds.	TD	Long
2008	9	221	0	63

### 2009 Player Profiles - Freshmen and Transfers

37 Eric Andersen TE, 6-1, 225, Fr. Elburn, Ill./Aurora Christian

**Majors:** Communications and Business/Economics

High School: Two year varsity starter... part of the first Aurora Christian team to ever go to state playoffs...also played basketball, hockey and swam...All-State Academic Team Nominee...National Honors Society.

**72 CHARLIE BELL**OL, 6-2, 263, Fr.
North Aurora, III./Geneva

Majors: Philosophy and English

**Transfer:** Has transferred to Wheaton from College of DuPage **High School:** Two year varsity stater.

90 JORDAN BISHOP K/P, 5-10, 211, Fr. Sheridan, Mich./Central Montcalm

Major: Environmental Studies

**High School:** Two year varsity starter... First Team All-Conference...set school record for total yards kicked in a season... also played basketball and track...National Honors Society...Dean's List at Montcalm Community College.

41 Jonathan Bosshard P/K, 6-0, 220, Fr. Stow, Ohio/Cuyahoga Valley Christian Academy

Major: Business/Economics

**High School:** Two years varsity...PAC 7 Special Teams Player of the Year...was a senior on team that won its first conference title ever...took mission trips to Pittsburgh, Baltimore and the Dominican Republic.

### 2009 WHEATON COLLEGE FOOTBALL PLAYER PROFILES - FRESHMEN AND TRANSFERS

81 CHRIS BRADLEY

WR, 6-1, 188, Fr. Wheaton, III./Wheaton North

Major: Business/Economics

**High School:** One year starter...Honorable Mention All-Conference...also played basketball and track...four years Academic All-Conference.

19 SAM BURT

CB, 6-0, 181, Fr. Fairfax. Va./W.T. Woodson

Major: Business/Economics

**High School:** Four year varsity starter... First Team All-District as a junior...took two mission trips to Belize...also played baseball.

**5 GARRETT COOK** 

DB, 6-0, 186, Fr.

Warrenville, III./Wheaton-Warrenville South

Major: Psychology

High School: One year varsity starter... DVC All-Conference...Academic All-State...also played lacrosse, wrestling and track...Spanish Honors Society... Young Life leader...took a missions trip to Costa Rica.

83 Morgan Cook

WR, 6-3, 210, Fr.

Fishers, Ind./Heritage Christian

Major: Business/Economics

**High School:** Three year varsity starter... two-time All-State...state champions in 2008 and runner-up in 2007...2008 Athlete of the Year.

**76** KYLE COURTRIGHT

OL, 6-6, 266, Fr.
Royal Palm Beach, Fla./Summit
Christian School

Majors: Chemistry and Biology

**High School:** Three years on varsity and two-time team captain...participated in the Outback Bowl All-Star Game... Salutatorian.

94 ZACH DANGEAU

DL, 6-2, 223, Fr.
Fayetteville, Ark./Shiloh Christian
School

Major: Engineering

**High School:** Four years on varsity and two year starter...two-time All-Conference...team won two state titles in 2006 and 2008...Valedictorian...National Honors Society...missions trips to South America and San Diego.

51 PAT DANSDILL

ILB, 6-2, 200, Fr. Warrenville, III./ Wheaton-Warrenville South

Majors: Interdisciplinary Studies and

Secondary Education

**High School:** Two-year varsity starter... All-State, All-Area and All-Conference honoree...Red Grange Award...three-time Academic All-Conference...also played basketball, baseball, volleyball, track.

59 MATT DUMOND

DL, 6-2, 272, Fr.

Sapulpa, Okla./Victory Christian

Major: International Relations

**High School:** Three year varsity starter... All-State...took mission trips to Mexico, Honduras and the Dominican Republic.

65 TYLER FRIEDL

OL, 6-2, 243, Fr.

St. Charles, III./Wheaton Academy

Major: Applied Health Science

**High School:** Two years on varsity...All-Conference...National Honors Society... National French Honors Society...took three mission trips to New Orleans...also participated in track.

66 SETH GIBSON

OL, 6-1, 235, Fr.

Zionsville, Ind./Zionsville

Major: Engineering

**High School:** Three years on varsity... team captain...also wrestled.

75 Scott Hutcherson OL, 6-3, 300, Fr. Brea, Calif./Sonora

Major: History/Social Science

**High School:** Three year varsity starter... team captain...All-League Honorable Mention...also swam and threw discus and shot put.

32 Peter Jarrett

TB, 6-2, 205, Fr. Wheaton, III./

Wheaton-Warrenville South

Major: undecided

**High School:** Two year varsity starter... team captain...All-Conference Honorable Mention and All-Area Honorable Mention...team won state championships in 2006 and 2007...two-time Academic All-Conference.

52 BEN JOHNSON

OLB, 5-7, 184, Fr.

Puyallup, Wash./Cascade Christian

**Majors:** Business/Economics and Christian Formation and Ministry

**High School:** Four year varsity starter... Seattle Times 1A State Player of the Year... League Offensive MVP...three-time First Team All-League...also played basketball and track...took two missions trips to Mexico...Washington State Honors Award.

21 Taylor Johnson

TB, 5-9, 227, So.

Jacksonville, Fla./Bartram Trail

Transfer: Indiana State University

Major: undecided

**2008:** Played 11 games at Indiana State... rushed 34 times for 56 yards and caught two passes for 11 yards on the season. **High School:** Three year starter.

6 GRIFFIN KUHN

QB, 6-1, 177, Fr. Roland, Ark./ Little Rock Christian Academy

Majors: Psychology and Biblical and

Theological Studies

**High School:** Three year varsity starter... All-State...reached the 5A state championship game...National Scholar Athlete Award...took a mission trip to Russia.

### 2009 WHEATON COLLEGE FOOTBALL PLAYER PROFILES - FRESHMEN AND TRANSFERS

54 BILLY LINSCOTT OLB, 5-9, 198, Fr.

Shawnee Misson, Kan./Rockhurst

Majors: Business/Econ. and History

High School: Three-year varsity starter... state champions in 2007...All-Metro Scholar Athlete...also played basketball and track...National Honors Society.

> 89 TREY MARTIN WR. 6-2, 203, Fr.

Wheaton, III./Wheaton North

Major: Business/Econ.

High School: One-year varsity starter... All-Conference Special Mention...Academic All-Conference...took a missions trip to Honduras...German Honors Society...also played baseball, earning All-Conference honors.

### 29 MATT McREYNOLDS

CB, 5-10, 178, Fr. Pflugerville, Texas/Pflugerville

Transfer: Texas State University

Majors: Business/Econ. and Communi-

cation.

High School: Two years on varsity...team captain...Second Team All-District...team went to the Texas 5A State Championship game...also ran track...Academic All-State.

### 86 ADAM MOSBRUCKER

WR, 6-1, 185, Fr. Glendale, Ariz./ Northwest Christian School

Majors: Biology and Applied Health

Science

High School: Three-year varsity starter... team captain...three-time All-State tight end...also ran track...missions trip to Mexico...National Honor Society.

> 85 JEFFREY PELTZ WR. 6-0. 189. Fr.

Wheaton, III./Wheaton North

Major: undecided

High School: Two-year varsity starter... team captain...National Honor Society... French Honors Society...Illinois State Scholar. Family matters: Is the son of Wheaton defensive line coach Jeff Peltz.

96 JESSE PETERSON

TE, 6-4, 219, Fr.

Grand Rapids, Mich./Grand Rapids Christian

Majors: Business/Economics and Politi-

cal Science

High School: Two year varsity starter... also played tennis...honor roll.

16 JORDAN ROBERTS

QB, 6-1, 200, Fr.

Yorkville, III./Aurora Christian

Majors: Business/Economics and Com-

munications

High School: Four-year varsity starter... two-time team captain...two-time All-State...team finished runner-up in state championship...holds 14 IHSA records, including most touchdown passes and passing yards...honor roll.

> 45 DAVIS SKINNER FB, 6-1, 213, Fr.

Jacksonville, Fla./The Bolles School

Majors: Communication and Christian Formation and Ministry.

High School: Four years on varsity, including two as a starter... was a member of two State Championship teams, with titles in 2006 and again in 2008...also on the weightlifting team.

> 49 JOEY SKOGEN TB. 5-10. 190. Fr.

Lookout Mountain, Ga./McCallie

Major: undecided

High School: Four years on varsity...All-City selection...also played basketball and track...involved in Habitat For Humanity.

89 SETH SKOGEN

WR/TE, 6-4, 227, So.

Lookout Mountain, Ga./McCallie

Major: undecided

Transfer: A transfer into Wheaton from Furman University. 2008: Played in 12 games at Furman...five receptions for 28 yards on the year with two touchdowns. High School: Four-year varsity starter... All-State honors...also played basketball.

91 LUKE TERRELL DL, 6-1, 238, Fr. Plano, Texas/Plano

Major: undecided

High School: Two years on varsity...First Team All-District and All-County...also participated in swimming...mission trips to Denver, Chicago and Europe.

56 SAM VANHEEST

ILB. 6-1. 194. Fr.

Grand Haven, Mich./Grand Haven

Majors: Mathematics and Secondary

Education

High School: Two-year varsity starter... AP All-State Honorable Mention...Detroit Free Press All-State...Michigan High School Football All-Star Game...also played baseball...National Honors Society...mission trip to Honduras.

> 28 Jacob Van Raaphorst S, 5-8, 177, Fr.

Phoenix, Ariz./Desert Vista

Majors: Business/Econ. and Spanish


High School: Two-year varsity starter... also wrestled...mission trip to Mexico.

> 74 JONATHAN ZYTKOSKEE OL. 6-2, 268, Fr. Bossier City, La./Airline

Majors: History and Social Science

High School: A two-year varsity starter... earned All-District recognition.

# 2009 Wheaton College Football Freshmen & Transfer Picture



Taylor Johnson, Jacob Van Raaphorst and Ben Johnson. **Second Row:** Chris Bradley, Sam Burt, Sam VanHeest, Adam Mosbrucker, Davis Skinner, Eric Anderson, Luke Terrell, Jordan Roberts, Seth Gibson, Griffin Kuhn, Jeffrey Peltz and Jonathan Bosshard. **Third Row:** Zach Dangeau, Charlie Bell, Trey Martin, Scott Hutcherson, Jesse Peterson, Kyle Courtright, Morgan Cook, Seth Skogen, Matt Dumond, Pat Dansdill and Tyler Friedl. Front Row (L-R): Matt McReynolds, Billy Linscott, Jonathan Zytkoskee, Peter Jarrett, Garrett Cook Jordan Bishop, Joey Skogen

### RECORDS VS. OPPONENTS

RECORDS VS. OPPON	
Year of last game vs. opponent i	n paren-
theses. Wheaton's 2009 oppo	nents in
bold capital letters.	
Adrian (1936)	
Albion (2007)	4-2-0
Alma (2003) American Coll. of P.E. (1932).	2-1-0
American Coll. of P.E. (1932).	5-0-0
Anderson (Ind., 1999)	2-0-0
AUGUSTANA (2008)	22-29-2
Aurora (1997)	11-4-0
Baldwin-Wallace (2003)	1_0_0
Benedictine (III., 1985)	2-1-0
DETUEL (MINN ) (2009)	4 0 0
BETHEL (MINN.) (2008)	1-0-0
Bradley (1969)	3-5-0
Carroll (1991)	16-18-0
CARTHAGE (2008)	.34-11-0
Central (Iowa, 1940)	0-2-0
Central State (Ohio, 1960)	
Chicago YMCA (1929)	1-12-0
Concordia (III., 1946)	9-0-1
CONCORDIA (WIS.) (2008)	1-0-0
Crane Junior College (1932)	
Dayton (1992)	0-2-0
DePaul University (1917)	1_1_0
DePauw (1969)	1-2-0
Eastern Illinois (1937)	2 0 0
ELMINDET (2000)	Z-U-U
ELMHURST (2008)	
Eureka (1942)	
Findlay (1964)	2-1-0
Franklin (2008)	
Gustavus Adolphus (2005)	2-0-0
Georgetown (Ky., 1969)	2-1-0
Greenville (2005)	2-0-0
HOPE (2008)	17-7-0
Illinois-Chicago (1953)	3-0-0
Illinois College (1952)	3-3-2
ILL. WESLEYAN (2008)	28-24-2
Kalamazoo (1997)	
Kentucky State (1965)	1-2-0
Lake Forest (1993)	
Lowis Inst (now IIT 1017)	2 1 0
Lewis Inst. (now IIT, 1917) Lincoln (1925)	1 1 0
Lincoln (1925)	1-1-0
Loras (1946)	1-1-0
Michigan Tech (1953)	2-0-0
MILLIKIN UNIV. (2008)	28-26-0
Monmouth (III., 1930)	
Mount Morris (1931)	5-6-1
Mount St. Joseph (2006)	2-0-0
Mount Union (2008)	0-6-0
NORTH CENTRAL (2008)	49-37-3
Northeastern Illinois (1987)	2-0-0
Northern Illinois (1961)	
NORTH PARK (2008)	
Olivet Nazarene (1989)	2-0-0
Rose-Hulman (2003)	2-0-0
St. Joseph's (Ind., 1967)	
Ct. Norbort (1040)	3-1-0
St. Norbert (1940)	3-1-0 0-1-1
St. Norbert (1940) St. Xavier (III., 2001)	3-1-0 0-1-1 1-1-0
St. Norbert (1940) St. Xavier (III., 2001) Trine (2008)	3-1-0 0-1-1 1-1-0
St. Norbert (1940)St. Xavier (III., 2001)Trine (2008)Valparaiso (1973)	3-1-0 0-1-1 1-1-0 1-0-0 7-20-0
St. Norbert (1940)	3-1-0 0-1-1 1-1-0 1-0-0 7-20-0 8-4-0
St. Norbert (1940)	3-1-0 0-1-1 1-1-0 1-0-0 7-20-0 8-4-0 10-4-0
St. Norbert (1940)	3-1-0 0-1-1 1-1-0 1-0-0 7-20-0 8-4-0 10-4-0 2-0-0
St. Norbert (1940)	3-1-0 0-1-1 1-1-0 1-0-0 7-20-0 8-4-0 10-4-0 2-0-0 3-5-0
St. Norbert (1940)	3-1-0 0-1-1 1-1-0 1-0-0 7-20-0 8-4-0 10-4-0 2-0-0 3-5-0

# WHEATON COLLEGE ATHLETIC TRAINING AND MEDICAL STAFF



# DAVID WATT, M.D. TEAM ORTHOPAEDIC PHYSICIAN

David Watt, M.D. is in his eighth year as Wheaton's orthopaedic physician. Dr. Watt graduated from Wheaton with a Bachelor's degree in chemistry. As a student-athlete at Wheaton he finished seventh at the NCAA Gymnastics Championships in the all-around and earned a NCAA Postgraduate Scholarship and was inducted into the

Wheaton Athletics Department's "Hall of Honor" for his accomplishments with the gymnastics program.

He received his medical degree from Northwestern University Medical School. He completed an internship and a residency in Orthopaedic Surgery at the University of Illinois Hospital. Dr. Watt has been in private practice in DuPage County since 1985, joining Orthopaedic Associates of DuPage in 1990.



# DR. MATTHEW GIMRE, M.D. TEAM HEALTH ADMINISTRATOR

Dr. Matthew Gimre is in his fifth year as the team health administrator for Wheaton's athletics teams. Dr. Gimre graduated from the Massachusetts Institute of Technology in 1992 with a Bachelor of Science degree in mechanical engineering. He went on to earn his medical degree from

the Ohio State University College of Medicine in 1997 and completed his residency in family practice at MacNeal Hospital in Berwyn, Illinois, followed by a fellowship in sports medicine at the Cleveland Clinic Foundation in 2000.



# DR. PAUL CALLAWAY TEAM PHYSICAL THERAPIST

Paul Callaway is in his fifth year as a physical therapist, working with Wheaton's student-athletes. Dr. Callaway graduated from the University of Wisconsin at Madison in 1982 and received his PhD in Sports Physiology in 2000. He was the first Director of Physical Therapy for the PGA Tour

from 1984-87 before opening his independent physical therapy practice in Chicago's western suburbs. In 2005, Dr. Callaway joined Accelerated Rehabilitation Centers in Oakbrook Terrace.



GREG EVANS, ATC
HEAD ATHLETIC TRAINER



KIRSTEN FUMAGALLI, ATC ASST. ATHLETIC TRAINER



Doug Guth, ATC Asst. Athletic Trainer



CHRIS RICE, ATC
ASST. ATHLETIC TRAINER

## THE COLLEGE CONFERENCE OF ILLINOIS AND WISCONSIN (CCIW)

### From the CCIW Office

With the help and support of our fans, member institutions, administrators, coaches and student-athletes, the College Conference of Illinois and Wisconsin enters the 2009-10 academic year as its 64th season of competition, 24th for women's sports.

The CCIW, recognized as one of the "Best Small-College Conferences in the Nation," has seen its share of success throughout its time, with 35 NCAA Division III national championships in 11 different sports won by our member schools.

Since the 1991-92 academic year, the CCIW has remained consistent in its membership with eight academically superior institutions, including Augustana, Carthage, Elmhurst, Illinois Wesleyan, Millikin, North Central, North Park and Wheaton. In 2007, Rose-Hulman Institute of Technology, located in Terre Haute, Ind., joined the CCIW as an associate member for men's and women's swimming.

The CCIW, which sponsors 21 sports, has carried a long tradition of excellence dating back to its inception in 1946, helping student-athletes grow in their athletic as well as educational experience. The CCIW looks to continue that tradition and remains dedicated to helping our student-athletes towards success.

On behalf of the CCIW and its member schools, we would like to thank you for the support of our athletic teams and hope you enjoy your experience at all CCIW events.

### Sincerely,

Chris Martin, Commissioner Mike Krizman, Asst. Commissioner

### 2008 CCIW STANDINGS

Team	CCIW	Overall
North Central	7-0	11-1
Wheaton	5-2	11-3
Augustana	5-2	7-3
Elmhurst	4-3	7-3
Carthage	3-4	5-5
Illinois Wesleyan	3-4	6-4
Millikin	1-6	3-7
North Park	0-7	1-9

# 2008 CCIW PLAYERS OF THE WEEK FROM WHEATON

September 15	Pete Ittersagen (CB)
September 22	Alex Pokorny (WR)
October 13 Shan	e Woodward (S) and
	Tim Ellingsen (K)
	Pete Ittersagen (CB)

### 2008 ALL-CCIW FOOTBALL TEAMS

### First Team Offense

Wheaton: Rocky Gingg (RB), Alex Pokorny (WR), Jesse Scott (OT). Augustana: Jake Parke (RB), Blaine Westemeyer (OL), Jim Tongue (OL). Carthage: Jeff Koeneman (WR). Elmhurst: Matt D'Angelo (WR). Illinois Wesleyan: Rick Podkowa (TE), Martin Ceisel (WR), Travis Boothe (OL). North Central: Aaron Fanthorpe (QB), Dominic Sulo (RB), Josh Delancy (OL), Don Kasper (OL).

### First Team Defense/Special Teams

Wheaton: Pete Ittersagen (CB), Ben Kuenzle (DE), Stephen Pagh (LB), Tim Ellingsen (K). Augustana: Eric Smith (DL), Billy Lynch (DB). Carthage: Alex Annes (DL). Elmhurst: Randy Wright (LB). Illinois Wesleyan: Robert Beauchamp (DB). Millikin: Sam Jordan (LB). North Central: Tim Janecek (DL), Matt Wenger (LB), Derek Sulo (DB), Adam Pucylowski (P).

### **Second Team Offense**

Wheaton: Sean Norris (QB), Mike Berttucci (TE), Mike Orr (C). Augustana: Tim Podulka (QB), Josh Galliart (RB), Jason Kwasigroch (WR). Carthage: Nick Merchut (WR), Terrance Clark (OL). Elmhurst: Kyle Foster (OL). Illinois Wesleyan: Keely Flood (OL). Millikin: Matt Kormelink (WR), Brian Blomquist (OL). North Central: Steve Hlavac (WR), Kyle Antos (OL). North Park: Jacob Mueller (RB).

### **Second Team Defense/Special Teams**

Wheaton: Shane Woodward (DB), Nick Theobald (DT). Augustana: Brad Monier (DB), Eric Meyer (LB), Jake Snider (DL). Carthage: Danny O'Donnell (DB), Nate Hughes (LB). Elmhurst: Jon Janus (DB), Joe Stumpfoll (DL). Illinois Wesleyan: Roman Hunter (DB), Nick Nikolich (LB), Dan Souder (LB), Max Brooks (DL). Millikin: Stefen Edwards (DB), Chase Gruening (DL), Hector Galvan (DL). North Central: David Treglown (LB).

### 2008 Art Keller CCIW Outstanding Offensive Player


Aaron Fanthorpe, North Central, Quarterback

# 2008 Don Larson Most Outstanding Defensive Player Matt Wenger, North Central, Linebacker

2008 Bob Reade CCIW Coach of the Year John Thorne, North Central

### 2008 CCIW TEAM STATISTICS (7-CONFERENCE GAME STATISTICS ONLY) \* CCIW LEADER

	Avg.	Avg.	Avg.	Avg.	TEAM DEFENSE	Avg.	Avg.	Avg.	Avg.
Wheaton	155.1	275.6	430.7*	36.9*	Augustana	93.4	239.1	332.6	16.4*
North Central	176.4	205.6	382.0	35.3	North Central	80.1*	248.9	329.0*	19.4
Augustana	208.3*	179.3	387.6	33.0	Illinois Wesleyan .	134.7	224.3*	359.0	23.7
Elmhurst	106.6	268.7	375.3	27.1	Wheaton	92.9	268.3	361.1	24.6
Carthage	82.7	329.0*	411.7	25.9	Millikin	93.9	242.0	335.9	28.6
Illinois Wesleyan	110.4	233.7	344.1	24.9	Elmhurst	141.6	231.0	372.6	29.0
North Park					Carthage				
Millikin	104.3	200.4	304.7	15.7	North Park	230.6	243.9	474 4	44.9



2009 THUNDER FOOTBALL - 28

### 2008 Season in Review

The Thunder football team advanced farther in the NCAA Playoffs than ever before in a record-setting 2008 campaign.

### **GAME #1 - WHEATON 10, BETHEL 7**

Wheaton was a 10-7 victor against Bethel University (Minn.), under wet conditions, in the season-opener. Wheaton took a 3-0 lead with 14:56 left in the second quarter as Tim Ellingsen successfully booted a 22-yard field goal in tough field conditions. Bethel punted the ball to Pete Ittersagen at the Wheaton 35-yard line and Ittersagen scampered 65 yards, past several Bethel tacklers, for a touchdown with 8:34 left in the first half to give the Thunder a 10-0 lead. Bethel scored with 39-seconds left in the first half as quarterback Reid Velo threw an 18-yard touchdown pass to Aaron Bernstetter to cut the Thunder lead to 10-7.

Wheaton tallied 127 yards of total offense, rushing for 115 yards, with 12 passing yards. Bethel racked up 202 yards of offense, with 84 passing yards and 118 rushing yards. Rocky Gingg led the Thunder rushing attack with 81 yards on 25 carries. Wheaton Quarterback Sean Norris ran for 44 yards on 10 carries. Linebackers Mike McKinney and Stephen Pagh each made nine tackles to lead a strong Wheaton defensive effort. Jon Ryan had seven total tackles, with two tackles for lost yardage (-13 yards), including a quarterback sack of 12 yards. He also forced two fumbles and recovered one.

### GAME #2 - WHEATON 48, CONCORDIA (Wis.) 3

Wheaton took to the road for its second game of the 2008 season, a 48-3 win at Concordia University (Wis.). Wheaton jumped out to a 10-0 lead after the first quarter and the Thunder owned a 24-3 edge at halftime, en route to the 48-3 victory. Wheaton dominated the Falcons throughout, as the Thunder tallied 514 yards of total offense – averaging 8.4 yards per play. The guests ran for 274 yards and passed for 240. Concordia amassed 109 yards of offense, passing for 20 yards, with 89 rushing yards.

Tailback Rocky Gingg carried the ball 14 times for 103 yards. Sean Norris threw for for 206 yards with three touchdowns and Alex Pokorny caught 140 of Wheaton's 240 receiving yards on his three touchdown catches. Ryan Hoyt led the Thunder defense with six tackles, including two for lost yardage (-18 yards). Jordan Schirman and Pete Ittersagen each had five tackles. Schirman recorded three tackles for lost yardage (-10 yards). Ittersagen and senior Shane Woodward each had an interception.

### **GAME #3 - WHEATON 47, HOPE 7**

Wheaton closed out its non-conference schedule with a 47-7 win at Hope College. Wheaton scored a pair of touchdowns in each of the first two quarters to hold a 27-0 lead at halftime. Wheaton led 40-0 at the conclusion of the third quarter as the Thunder scored two more touchdowns in the period. Each team scored once in the fourth quarter to account for the final score. Wheaton accumulated 460 yards of total offense, rushing for 251 yards and passing for 209.

Rocky Gingg carried the ball 20 times for 119 yards, with two touchdowns. Sean Norris completed 11 of his 14 passing attempts for 172 yards and three touchdown passes and he ran for 63 yards on seven carries. Alex Pokorny caught six passes for 114 yards, with two touchdowns. Nick Theobald and Daniel Meeh led the Thunder defense with four total tackles each.

### **GAME #4 - WHEATON 56, NORTH PARK 28**

Wheaton opened its conference schedule with a 56-28 Homecoming win against North Park at McCully Stadium. The victory against the Vikings marked the 100th career victory in the tenure of head coach Mike Swider.

Sean Norris set a new Wheaton single-game record in the victory as he completed 17 of his 18 passing attempts for 239

yards, with three touchdown tosses. Norris' 94.4% completion percentage is the highest ever in a single-game by a Wheaton quarterback. Rocky Gingg carried the ball 19 times for 118 yards, with three touchdowns. Alex Pokorny caught seven passes for 85 yards, with two touchdowns and Mike Berttucci caught two passes for 62 yards, including a 49-yard touchdown reception. Ben Kuenzle led the Wheaton defense with six total tackles, including 1-1/2 tackles for lost yardage of five yards. Defensive tackle Grant Roszkowiak tallied five total tackles.

### **GAME #5 - WHEATON 26, AUGUSTANA 14**

Wheaton improved to 5-0 on the season with a 26-14 win at Augustana thanks to an impressive second-half performance. Wheaton trailed the Vikings 14-13 at halftime. However, a strong second half performance saw the Thunder out-score the hosts 13-0 after the intermission. The Wheaton defense held Augustana to just 45 yards of total offense in the second half. The Thunder offense racked up 213 yards of offense in the second half, including 149 rushing yards. Wheaton accumulated 441 yards of total offense in the game, with 240 passing yards and 201 rushing yards.

Rocky Gingg carried the ball 35 times with 136 rushing yards. Sean Norris completed 16 of his 25 passing attempts for 240 yards with one touchdown toss. Norris also ran for 66 yards on nine carries, with one touchdown run. Senior receiver Alex Pokorny caught five passes for 109 yards, with one touchdown reception. Thunder kicker Tim Ellingsen connected on four field goals in the win as he booted scores of 47-yards, 40-yards and a pair of 21-yard kicks. Senior safety Shane Woodward made six tackles, with an interception. Tyler Langs and Jordan Schirman each collected five total tackles.

### GAME #6 - WHEATON 37, MILLIKIN 15

The Thunder returned home to earn a 37-15 victory against Millikin University to improve to 6-0 overall and 3-0 in the CCIW play. Wheaton led the Big Blue 14-0 at halftime thanks to touchdown runs by Rocky Gingg and Sean Norris. Wheaton's lead increased to 27-0 second half touchdowns by Gingg and Jeff Lake. Millikin scored a pair of fourth quarter touchdowns and Wheaton kicker Tim Ellingsen booted a 21-yard field goal, while Wheaton's Kyle Bradley threw a 41-yard touchdown pass to Charlie Antal to account for the final score. Wheaton tallied 424 yards of total offense, with 327 passing yards and 97 rushing yards.

Sean Norris threw for 286 yards, with one touchdown toss. Andy McClain caught five passes for 114 yards and Alex Pokorny caught four passes for 73 yards. Stephen Pagh led the Thunder defense with 12 total tackles and he added a forced fumble. Pete Ittersagen, Mike McKinney and Grant Roszkowiak each made six total tackles and McKinney forced a fumble.

### **GAME #7 - NORTH CENTRAL 44, WHEATON 21**

North Central handed Wheaton its first loss of the season in a 44-21 Cardinals' victory at McCully Stadium. North Central jumped out to a 23-0 halftime lead. Freddy Ellis caught two touchdown passes for the Thunder in the second half and Mike Berttucci also added a touchdown catch for the Thunder as all of Wheaton's points came in the second half. Wheaton recorded 326 yards of total offense, passing for 244 yards, with 82 rushing yards.

Sean Norris threw for 244 yards, with three touchdowns. Alex Pokorny caught five passes for 68 yards and Ellis tallied 74 yards on his two catches that went into the end zone. Jordan Schirman, Jon Ryan and Stephen Pagh each tallied eight total tackles, while Pete Ittersagen and Shane Woodward each made seven tackles. Pagh recorded a team-high two tackles for lost yardage.

### 2008 SEASON IN REVIEW

### **GAME #8 - ELMHURST 37, WHEATON 23**

Wheaton dropped a 37-23 decision at Elmhurst College as the Thunder went to 6-2 on the year and 3-2 in CCIW play. Wheaton jumped out to a 3-0 lead when Tim Ellingsen booted a 23-yard field goal, however, Elmhurst tied the game at 3-3 with a 28-yard field goal. A pair of Elmhurst touchdowns in the second quarter gave the hosts a 16-3 lead. Wheaton cut the Bluejays' advantage to 16-9 when Thunder Sean Norris threw a three-yard touchdown pass to Danny Hindman.

The Bluejays scored on a 39-yard touchdown pass with 4:34 left in the third quarter to give the hosts a 23-9 edge. Elmhurst scored again with 13:02 left in the game. Norris connected with Alex Pokorny on an 11-yard touchdown pass with 8:33 left in the game to cut Elmhurst's lead to 30-16. Elmhurst extended its lead to 37-16 with 4:15 left in regulation with a touchdown pass. Rocky Gingg reached the end zone on a two-yard touchdown run with 1:39 left in the game as Wheaton cut the lead to 37-23.

Norris threw for for 259 yards, with two touchdown tosses. Pokorny caught 10 passes for 111 yards, with one touchdown. Stephen Pagh collected 10 total tackles, including six solo stops, with a quarterback sack. Defensive tackle Grant Roszkowiak was in on 10 total tackles, with a tackle for lost yardage (-1 yard). Defensive end Aaron Reyes made nine total tackles.

### **GAME #9 - WHEATON 44, ILLINOIS WESLEYAN 10**

The Thunder closed out the home portion of its regular season schedule with a 44-10 victory against Illinois Wesleyan at McCully Stadium. Wheaton led 21-3 at halftime as receiver Alex Pokorny made two touchdown catches and Rocky Gingg had a touchdown run. In the second half, Tim Ellingsen kicked a field goal, Pokorny added his third touchdown catch of the day, Gingg ran into the endzone for a second time and Dan Svendsen caught a touchdown pass late in the game. Wheaton amassed 448 yards of offense, with 264 passing yards and 184 yards on the ground.

Norris completed 12 of his 22 passing attempts for 249 yards, with three touchdown tosses. Pokorny caught six passes for 141 yards; with three trips into the end zone. Gingg ran for 123 yards, on 30 carries, with two touchdown runs. Jordan Schirman, Tyler Langs, Ben Kuenzle, Nick Theobald and Mike McKinney each collected a team-high five total tackles to lead the Wheaton defense. McKinney and Jon Ryan each tallied 1-1/2 tackles for lost yardage. Pete Ittersagen and Shane Woodward each recorded an interception, with two pass break-ups.

### **GAME #10 - WHEATON 51, CARTHAGE 24**

Wheaton closed out its regular season with a 51-24 win at Carthage. Wheaton jumped out to an early lead against the Red Men and never looked back as the Thunder threw four first-half touchdown passes to hold a 27-3 lead at halftime. Wheaton put 24 more points on the scoreboard in the second half, led by 14 points on Rocky Gingg touchdown runs following halftime. Wheaton tallied 547 yards of total offense with a balanced attack that included 305 passing yards and 242 rushing yards.

Norris completed 12 of his 16 passes for 284 yards, with four touchdowns. Alex Pokorny caught six passes for 183 yards, with two touchdowns, while Mike Berttucci caught three passes, with two touchdowns for 72 yards. Andrew Hershey ran for 110 yards on 13 carries and Gingg carried the ball 21 times for 98 yards, with two touchdowns.

Jordan Schirman led the Thunder with a team-high 11 total tackles. Cornerback Tyler Langs made nine tackles. Linebacker Stephen Pagh tallied seven tackles, with an interception, while Shane Woodward also contributed an interception.

### GAME #11 - WHEATON 14, TRINE 0 (NCAA Rd. 1)

Wheaton earned an at-large bid to the NCAA Division III Playoffs and made the most of the oppoportunity. The Thunder opened its playoff run with a 14-0 victory at Trine University. Sean Norris gave Wheaton a 7-0 lead by scoring on a two-yard quarterback keeper with 3:49 left in the half. Wheaton's lead remained 7-0 as the two teams went into the locker room at halftime.

After halftime, Wheaton dominated the line of scrimmage and stuffed the Trine rushing game, allowing only 66 yards on 31 carries in the contest. Mid-way through the third quarter, Alex Pokorny caught a 50-yard pass that would go on to set up his six-yard touchdown reception with 8:08 left in the quarter to account for the 14-0 final outcome.

Norris finished the game with 23 completions on 39 attempts for 315 yards with one touchdown. Pokorny led the wide receivers with seven catches for 122 yards and a touchdown while Freddy Ellis tallied six catches for 100 yards. Rocky Gingg led Wheaton's rushing attack with 111 yards on 24 carries, including a long run of 45 yards.

Defensively, Wheaton tallied six sacks on the game. Tyler Langs led Wheaton with nine tackles, two sacks and an interception. Pete Ittersagen tallied seven tackles and Aaron Reyes had seven tackles and 1-1/2 sacks.

### GAME #12 - WHEATON 59, WABASH 28 (NCAA Rd. 2)

Wheaton played well in all facets of the game to earn a 59-28 victory at Wabash in the Second Round of the NCAA Division III Playoffs. Wheaton tallied 504 yards of offense, with 300 passing yards and 204 yards on the ground. The Thunder defense held the potent Wabash offense to a season-low 266 total yards as the Little Giants passéd for 230 yards, with 36 rushing yards.

Wheaton led 14-7 after one quarter thanks to a 12-yard touchdown catch by Jeff Lake and an electrifying 70-yard punt return for a touchdown by Pete Ittersagen. The Thunder scored twice in the second quarter: a run into the endzone by Rocky Gingg and a touchdown for Alex Pokorny. Wabash scored late in the first half for a 28-14 Wheaton lead at halftime.

In a strong third quarter, Wheaton out-scored Wabash 17-0. A 22-yard field goal by Tim Ellingsen was joined by touchdown catches for Freddy Ellis and Alex Pokorny. The Thunder added two more touchdowns in the fourth quarter on scampers into the endzone by Andrew Hershey and Sean Norris.

Sean Norris threw for 277 yards and four touchdown tosses to go along with a touchdown run. Alex Pokorny caught 10 passes for 152 yards, with two touchdowns to establish a new Wheaton single-season record for touchdown receptions, with 17 touchdowns in the year. Rocky Gingg ran for 111 yards with one touchdown. Tyler Langs and Brian Hollett led the Thunder with eight total tackles each. Ben Kuenzle made six tackles, including a sack of eight yards. Jon Ryan tallied a sack and senior safety Shane Woodward recorded an interception.

### 2008 Season in Review

### GAME #13 - WHEATON 45, FRANKLIN 28 (NCAA Quarters)

The Thunder defeated Franklin College 45-28 in the NCAA Division III Playoff Quarterfinals. The win sent Wheaton to the National Semifinals for the first time in school history. Wheaton's defense and special teams played a key role, scoring 17 points in the win. Senior Pete Ittersagen returned a first-quarter interception 52 yards for a touchdown and he returned a kickoff 85 yards for a touchdown. Senior Tim Ellingsen contributed a 41-yard field goal as well. Wheaton recorded 325 yards of offense, with 217 rushing yards and 108 passing yards. Franklin tallied 446 yards of offense, passing for 289 yards and rushing for 157 yards.

Rocky Ginga carried the ball 26 times for 145 yards, with two touchdowns. Sean Norris completed 11 of his 18 passing attempts for 108 yards, with two touchdown passes. Alex Pokorny caught four passes for 49 yards. Ittersagen led the Thunder defense with 10 tackles, including eight solo hits and the interception return for a touchdown. Mike McKinney made nine total tackles, with an interception. Stephen Pagh and Grant Rozskowiak each recorded a quarterback sack and Roszkowiak also picked off a pass.

### GAME #14 - MT. UNION 45, WHEATON 24 (NCAA Semis)

Wheaton's tremendous playoff run ended in a 45-24 loss at top-ranked Mount Union College in the Semifinals of the NCAA Division III Playoffs. The Thunder offense amassed 346 yards of offense, which is the most any team had compiled against Mount Union's defense at that point in the season. Wheaton passed for 256 yards and ran for 90 yards in the game.

Sean Norris completed 16 of his 34 passing attempts for 248 yards, with two touchdowns. Alex Pokorny caught six passes for 81 yards, with two touchdowns. Linebacker Jon Ryan tallied 10 total tackles, with a sack. Tyler Langs and Stephen Pagh each made nine total tackles. Shane Woodward made seven tackles, including a tackle for lost yardage. Jordan Schirman made six total tackles, with an assisted tackle for lost yardage. Pete Ittersagen and Dave Lindberg each forced a fumble and Mike McKinney recovered a fumble.

### 2008 WHEATON FOOTBALL BOXSCORES

### Wheaton vs. Bethel, 9/13 Wheaton at Hope, 9/27

### Score by Quarters

Team	1	2	3	4	Total
Bethel	0	7	0	0	7
Wheaton	0	10	0	0	10

### **Second Quarter**

WC -- Ellingsen 22 vd. field goal 14:56

WC -- Ittersagen 65 yd. punt return (Ellingsen kick) 8:34

BU -- Bernsetter 18 yd. pass from Velo (Kloetzke kick) 0:39

### Wheaton at Concordia (Wis.), 9/20 Score by Quarters

Team	1	2	3	4	Total
Wheaton	10	14	10	14	48
Concordia	0	3	0	0	3

### **First Quarter**

WC -- Ellingsen 31 yd. field goal 11:34

WC -- Norris 5 yd. run 1:02

### **Second Quarter**

WU -- Pokorny 60 yd. pass from Norris (Ellingsen kick) 13:53

WC -- Pokorny 35 yd. pass from Norris (Ellingsen kick) 8:32

CU -- Winsey 35 yd. field goal 1:35

### **Third Quarter**

WC -- Pokorny 45 yd. pass from Norris (Ellingsen kick) 9:34

WC -- Ellingsen 31 yd. kick 0:47

### **Fourth Quarter**

WU -- Newman 1 yd. run (Ellingsen kick) 12:38

WC -- Svendson 34 yd. pass from Bradley (Griffiths kick) 9:56

# Score by Quarters

Team	1	2	3	4	Total
Wheaton	14	13	13	7	47
Hope	0	0	0	7	7

### **First Quarter**

WC -- Lake 2 yd. run (Ellingsen kick) 11:52 WC -- Ellis 6 yd. pass from Norris (Ellingsen kick) 4:27

### **Second Quarter**

WC -- Pokorny 41 yd. pass from Norris (Ellingsen kick failed) 12:50

WC -- Pokorny 17 yd. pass from Norris (Ellingsen kick) 0:13

### **Third Quarter**

WC -- Gingg 5 yd. run (Ellingsen kick) 8:59 WC -- Gingg 2 yd. run (Ellingsen pass intcpt) 2:32

### **Fourth Quarter**

HC -- Rodriguez 1 yd. run (Hazekamp kick) 9:38

WC -- Hershey 1 vd. run (Griffiths kick) 7:03

### Wheaton vs. North Park, 10/4

### Score by Quarters

Team	1	2	3	4	Total
North Park	0	7	7	14	28
Wheaton	14	21	21	0	56

### **First Quarter**

WC -- Gingg 1 yd. run (Ellingsen kick) 10:37 WC -- Berttucci 49 yd. pass from Norris

### (Ellingsen kick) 3:33 **Second Quarter**

NPU -- Cochiaro 95 yd. pass from Wood (Wery kick) 12:14

WC -- Pokorny 12 yd. pass from Norris (Ellingsen kick) 10:58

WC -- Gingg 1 yd. run (Ellingsen kick) 7:55

WC -- Pokorny 12 yd. pass from Norris (Ellingsen kick) 1:06

### **Third Quarter**

WC -- Norris 3 yd. run (Ellingsen kick) 10:58

WC -- Ginga 11 vd. run (Ellingsen kick) 7:06

NPU -- Cochiaro 58 yd. pass from Wood (Wery kick) 4:54

WC -- Hershey 22 yd. run (Griffiths kick) 1:21

### **Fourth Quarter** NPU -- Cochiaro 5 yd. pass from Wood (Wery

kick) 11:44

NPU -- Dybdahl 8 yd. pass from Wood (Wery kick) 5:49

### 2008 WHEATON FOOTBALL BOXSCORES

### Wheaton at Augustana, 10/11

### Score by Quarters

### Team 2 3 Total Wheaton 3 10 7 6 26 Augustana 7 7 0 0 14

### Wheaton vs. Millikin, 10/18

### Score by Quarters

Team	1	2	3	4	Total
Millikin	0	0	0	15	15
Wheaton	7	7	6	17	37

# Wheaton vs. North Central, 10/25

### Score by Quarters

Team	1	2	3	4	Total
North Central	3	20	14	7	44
Wheaton	0	0	14	7	21

### **First Quarter**

AC -- Podulka 20 vd. run (Prosia kick) 6:54 WC -- Ellingsen 47 yd. field goal 1:59

### **Second Quarter**

WC -- Pokorny 49 yd. pass from Norris (Ellingsen kick) 7:59

AC -- Podulka 33 yd. run (Prosia kick) 0:33

WC -- Ellingsen 21 yd. field goal 0:00

### **Third Quarter**

WC -- Norris 14 yd. run (Ellingsen kick)

**Fourth Quarter** 

WC -- Ellingsen 21 yd. field goal 12:26

WC -- Ellingsen 40 yd. field goal 3:50

### **First Quarter**

WC -- Gingg 5 yd. run (Ellingsen kick) 7:44 **Second Quarter** 

WC -- Norris 11 yd. run (Ellingsen kick) 6:48 **Third Quarter** 

WC -- Gingg 3 vd. run (Ellingsen kick blocked) 11:15

### **Fourth Quarter**

WC -- Lake 27 yd. pass from Norris (Ellingsen kick) 14:03

MU -- Hampton 10 yd. pass from Dicken (Eades kick) 10:55

WC -- Ellingsen 21 yd. field goal 9:28

MU -- Fendrich 6 vd. run (Roth rush) 2:02

WC -- Antal 41 yd. pass from Bradley (Ellingsen kick) 1:40

### First Quarter

NCC -- Barciszewski 19 yd. field goal 8:54 **Second Quarter** 

NCC -- Barciszewski 28 yd. field goal 13:21

NCC -- Johnston 22 yd. pass from Fanthorpe (Barciszewski kick) 8:26

NCC -- Fanthorpe 7 yd. run (Barciszewski kick) 4:37

NCC -- Barciszewski 20 yd. field goal 0:10

### **Third Quarter**

WC -- Ellis 14 yd. pass from Norris (Ellingsen kick) 11:37

NCC -- Sulo 1 yd. run (Barciszewski kick) 8.40

NCC -- Fanthorpe 5 yd. run (Barciszewski kick) 5:59

WC -- Berttucci 5 yd. pass from Norris

(Ellingsen kick) 1:35

### **Fourth Quarter**

WC -- Ellis 60 yd. pass from Norris (Ellingsen kick) 12:48

NCC -- Grunwald 25 yd. pass from Fanthorpe (Barciszewski kick) 2:48

### Wheaton at Elmhurst, 11/1

### Score by Quarters

Team	1	2	3	4	Total
Wheaton	3	6	0	14	23
Elmhurst	3	13	7	14	37

### **First Quarter**

WC -- Ellingsen 23 yd. field goal 8:11 EC -- Lomnicki 28 vd. field goal 0:30

### **Second Quarter**

EC -- Kudyba 1 yd. run (Lomnicki kick failed) 8:32

EC -- Stumpfoll 45 yd. interception return (Lomnicki kick) 8:13

WC -- Hindman 3 yd. pass from Norris (Ellingsen kick failed) 1:35

### **Third Quarter**

EC -- D'Angelo 39 yd. pass from Kudyba (Lomnicki kick) 4:34

### **Fourth Quarter**

EC -- Seroka 1 yd. pass from Kudyba (Lomnicki kick) 13:02

WC -- Pokorny 11 yd. pass from Norris (Ellingsen kick) 8:33

EC -- D'Angelo 47 yd. pass from Kudyba (Lomnicki kick) 4:15

WC -- Gingg 2 yd. run (Ellingsen kick) 1:39

### Wheaton vs. Illinois Wesleyan, 11/8

### Score by Quarters

Team	1	2	3	4	Total
III. Wesleyan	3	0	0	7	10
Wheaton	7	13	7	17	44

### **First Quarter**

WC -- Gingg 2 yd. run (Ellingsen kick) 10:27 IWU -- Duffy 37 yd. field goal 9:37

### **Second Quarter**

WC -- Pokorny 39 yd. pass from Norris (Ellingsen kick) 2:58

WC -- Pokorny 34 yd. pass from Norris (Ellingsen kick failed) 1:38

### Third Quarter

WC -- Gingg 2 yd. run (Ellingsen kick) 8:45 **Fourth Quarter** 

WC -- Pokorny 41 yd. pass from Norris

(Ellingsen kick) 14:53

WC -- Ellingsen 28 yd. field goal 11:42 IWU -- Messina 14 yd. pass from Rooney (Duffy

WC -- Svendson 15 yd. pass from Bradley (Ellingsen kick) 2:14

### Wheaton at Carthage, 11/15

### Score by Quarters

Team	1	2	3	4	Tota
Wheaton	20	7	14	10	51
Carthage	0	3	14	7	24

### **First Quarter**

WC -- Berttucci 29 yd. pass from Norris (Ellingsen kick blocked) 8:17

WC -- Pokorny 30 yd. pass from Norris (Ellingsen kick) 1:49

WC -- Pokorny 46 yd. pass from Norris (Ellingsen kick) 0:25

### Second Quarter

WC -- Berttucci 19 yd. pass from Norris (Ellingsen kick) 6:53

CC -- T. Merchut 27 yd. field goal 3:00

### **Third Quarter**

WC -- Gingg 1 yd. run (Ellingsen kick) 11:20 CC -- N. Merchut 5 yd. pass from Jones

(T. Merchut kick) 9:22

WC -- Gingg 1 yd. run (Ellingsen kick) 6:38 CC -- Oratowski 12 yd. pass from Jones

(T. Merchut kick) 0:20

### **Fourth Quarter**

WC -- Woodward 32 yd. interception return (Ellingsen kick) 12:02

WC -- Ellingsen 31 yd. field goal 5:57

CC -- Koenenman 1 yd. run (T. Merchut kick) 3:02

### 2008 WHEATON FOOTBALL BOXSCORES

### Wheaton at Trine, 11/22

### **Score by Quarters**

Team	1	2	3	4	Total
Wheaton	0	7	7	0	14
Trine	0	0	0	0	0

### **Second Quarter**

WC -- Norris 2 yd. run (Ellingsen kick) 3:49 **Third Quarter** 

WC -- Pokorny 6 yd. pass from Norris (Ellingsen kick) 8:08

### Wheaton at Wabash, 11/29 Score by Quarters

Team	1	2	3	4	Total
Wheaton	14	14	17	14	59
Wabash	7	7	0	14	28

### **First Quarter**

WAB -- Sobecki 1 yd. run (Whitehead kick) 10:27

WHE -- Lake 12 yd. pass from Norris (Ellingsen kick) 7:02

WHE -- Ittersagen 70 yd. punt return (Ellingsen kick) 5:54

### **Second Quarter**

WHE -- Gingg 7 yd. run (Ellingsen kick) 10:44 WHE -- Pokorny 14 yd. pass from Norris

(Ellingsen kick) 5:30 WAB -- LeMond 4 vd. pass

WAB -- LeMond 4 yd. pass from Hudson (Oehler kick) 0:46

### **Third Quarter**

WHE -- Ellingsen 22 yd. field goal 10:45

WHE -- Ellis 30 yd. pass from Norris (Ellingsen kick) 5:58

WHE -- Pokorny 19 yd. pass from Norris (Ellingsen kick) 1:45

### **Fourth Quarter**

WHE -- Norris 1 yd. run (Ellingsen kick) 14:11 WAB -- Kimp 2 yd. run (Whitehead kick) 9:52 WHE -- Hershey 9 yd. run (Ellingsen kick)

WAB -- Graham 16 yd. pass from Hudson (Oehler kick) 1:39

### Wheaton at Franklin, 12/6

### Score by Quarters

Team	1	2	3	4	Total
Wheaton	10	14	14	7	45
Franklin	3	10	8	7	28

### **First Quarter**

WC -- Ittersagen 52 yd. interception return (Ellingsen kick) 12:53

FC -- Magdalinos 24 yd. field goal 8:18 WC -- Ellingsen 41 yd. field goal 3:22

### **Second Quarter**

FC -- Deffner 15 yd. pass from Rupp (Magdalinos kick) 14:08

WC -- Gingg 7 yd. run (Ellingsen kick) 10:04

WC -- Berttucci 6 yd. pass from Norris (Ellingsen kick) 1:53

FC -- Magdalinos 34 yd. field goal 0:17

### Third Quarter

WC -- Gingg 7 yd. run (Ellingsen kick) 9:07 FC -- Rupp 4 yd. run (Deffner from Rupp) 6:15 WC -- Ittersagen 85 yd. kick return (Ellingsen kick) 6:04

### **Fourth Quarter**

WC -- Ellis 5 yd. pass from Norris (Ellingsen kick) 3:34

FC -- Gregory 20 yd. pass from Rupp (Magdalinos kick) 1:30

### Wheaton at Mount Union, 12/13

### Score by Quarters

Team	1	2	3	4	Total
Wheaton	0	10	7	7	24
Mount Union	10	21	7	7	45

### First Quarter

MU -- Wilk 23 yd. field goal 10:41

MU -- Shorts 11 yd. pass from Micheli (Wilk kick) 8:25

### **Second Quarter**

MU -- Micheli 1 yd. run (Wilk kick) 9:14

MU -- Kmic 49 yd. run (Wilk kick) 6:20

WC -- Pokorny 29 yd. pass from Norris (Ellingsen kick) 2:44

MU -- Claycomb 20 yd. pass from Micheli (Wilk kick) 1:05

WC -- Ellingsen 45 yd. field goal 0:03

### Third Quarter

MU -- Kmic 17 yd. run (Wilk kick) 4:56

WC -- Ellis 41 yd. pass from Norris (Ellingsen kick) 3:36

### **Fourth Quarter**

MU -- Kmic 42 yd. run (Wilk kick) 6:12 WC -- Pokorny 10 yd. pass from Bradley (Ellingsen kick) 3:44

2008 WHEA	TON TEAM	STATISTICS
2000 <b>VV</b> HEA	WHEATON	OPP
Scoring	505	290
Points Per Game	36.1	20.7
Rushing First Downs	124	96
Passing First Downs	157	147
Total First Downs	291	267
Rushing Attempts	546	466
Rushing Yards Gained	2600	2046
Rushing Yards Camed	270	439
Rushing Avg.	4.3	3.4
Net Rushing Yards	2330	1607
Pass Attempts	393	519
Passes Completed	223	265
Passes Intercepted	17	18
Passing Avg.	240.6	228.0
Net Passing Yards	3369	3192
Total Offensive Plays	939	985
Total Yards Game Avg.	407.1	342.8
Total Offense Yards	5699	4799
Touchdowns	67	37
Punts	39	65
Punt Yards	1335	2139
Avg. Per Punt	34.2	32.9
Net Punt Avg.	33.0	24.2
KO Return Yards	1195	1478
KO Return Avg.	20.6	19.4
INT Return Yards	253	201
INT Return Avg.	14.1	11.8
Time of Possession/Game	30:23	29:27
3rd Down Conversions	84	77
3rd Down Conversions Pct.	~ .	36%
4th Down Conversions	15	19
4th Down Conversion Pct.	65%	46%
Sacks	28	22
Sack Yards	193	121

### 2008 WHEATON COLLEGE FOOTBALL INDIVIDUAL STATISTICS

SCORING	TD FG	1XP 2	XP Pts.	DEFENSE	Solo	Asst.	Tackles	TFL	Sck-Yds	INT-Yd	PB	U QBI	H FRC-Yd
A. Pokorny, wr	19 0-0		114	Steve Pagh	51	36	87	8.0	2.0-10	1-0	2	7	0-0
T. Ellingsen, pk	0 14-20			Tyler Langs	62	17	79	4.5	2.0-17	5-71	7	0	0-0
R. Gingg, rb	15 0-0		90	Jordan Schirman	54	19	73	6.0	0-0	0-0	9	0	1-0
F. Ellis, wr	6 0-0		36	Pete Ittersagen	49	16	65	3.5	1.0-1	3-77	12		0-0
S. Norris, qb	6 0-0		36	Shane Woodward	38	19	57	4.0	1.0-5	5-66	13		0-0
M. Berttucci, te	5 0-0		30	Jon Ryan	38	19	57	9.0	6.0-55	1-4	2	2	1-0
P. Ittersagen, cb	4 0-0		) 24 ) 75	Mike McKinney	33	22	55	8.0	1.0-7	1-2	2	2	1-0
All others Wheaton	12 0-0 <b>67 14-2</b> 0		75 <b>0-0 505</b>	Ben Kuenzle	31	21	52	10.0	5.5-30	0-0	5	13	1-0
Opponents	37 10-20		1-1 290	Aaron Boyon	26	22	48	7.5	3.5-25	0-0	1	3	0-0
Орропсию	07 10-20	04-00	1-1 250	Aaron Reyes Grant Roszkowiak		27	40 41	7.5 5.5	2.0-12	1-4	2	3 1	1-0
NET RUSHING	No.	Yards A	vg. TD	Nick Theobald	13	24	37	5.5	2.5-12	0-0	1	7	0-0
Rocky Gingg	280		.6 15	Brian Hollett	17	8	25	0.0	0-0	0-0	4	0	0-0
Andrew Hershey			.7 3	Eric Theisen	12	11	23	9.0	1.0-6	0-0	2	6	0-0
Sean Norris	83		.0 6	Daniel Meeh	11	8	19	0.0	0-0	0-0	4	0	0-0
Dan Newman	30	169 5	.6 1	Steven Lutes	9	9	18	0.0	0-0	0-0	0	1	0-0
Kyle Bradley	18	77 4	.3 0	Chase Campbell	11	7	18	3.0	0.5-1	0-0	0	0	0-0
Ric Radcliffe	6	60 1	0.0	Cory Hart	6	11	17	2.5	0-0	1-29	2	1	0-0
All others	37		.6 1	Mike Dozeman	8	7	15	0.0	0-0	0-0	2	0	0-0
Wheaton	546	2330 4	.3 26										
Opponents	466	1607 3	.4 16	Nic O'Neal	11	3	14	5.0	2.0-18	0-0	0	3	0-0
				Lance Martin	10	3	13	0.0	0-0	0-0	0	0	0-0
RECEIVING		ards A		Dave Lindberg	6	4	10	0.0	0-0	0-0	0	0	0-0
Alex Pokorny		428 18		Jeff Root	4	3	7	0.0	0-0	0-0	0	2	1-0
Danny Hindman	36		.7 1	Brian Leffler	6	1	7	0.0	0-0	0-0	2	0	0-0
Freddy Ellis	35	574 16		All others	50	11	61	5.0	0-0	0-0	1	1	0-0
Mike Berttucci	16	249 15		Wheaton	570	328	898	96	28-193	18-253	73	52	8-0
Charlie Antal	13 12	187 14 96 8	.0 0	Opponents	568	374	942	61	22-121	17-201	52	26	12-0
Rocky Gingg Andy McClain	8	141 17		Note: Sack yardag									
Dan Svendson	4	85 21		player. <b>Blocked K</b> Pagh, Ittersagen, I	٠,			•	•			٠,	•
All others	20	260 13		Sacks. <b>PBU</b> = Pas									
Wheaton		369 15		Fumble Recovery.									
Opponents										•			
	200 0	3192 12	.0 20	Back. <b>LB</b> = Lineba	acker. I	DL = D	efensive L	.ine.					
	200	3192 12	.0 20										
ALL PURPOSE	Rsh Rec	Ret. To	. Avg.	PUNT RETURNS	No.	Yards	Avg.	TD	KICK RET			Yards	Avg. Long
ALL PURPOSE Alex Pokorny	<b>Rsh Rec</b> 4 1428	<b>Ret. To</b> : 67 149	<b>Avg.</b> 9 107.1	PUNT RETURNS Pete Ittersagen	<b>No.</b> 25	Yards 464	<b>Avg.</b> 18.6	<b>TD</b> 2	Pete Ittersa	gen	20	528	26.4 85
ALL PURPOSE Alex Pokorny Rocky Gingg	<b>Rsh Rec</b> 4 1428 1290 96	<b>Ret. To</b> : 67 149 0 138	t. <b>Avg.</b> 9 107.1 6 99.0	PUNT RETURNS Pete Ittersagen Ric Radcliffe	<b>No.</b> 25 5	<b>Yards</b> 464 56	<b>Avg.</b> 18.6 11.2	<b>TD</b> 2 0	Pete Ittersa Teddy Watk	gen ins	20 9	528 221	26.4 85 24.6 63
ALL PURPOSE Alex Pokorny Rocky Gingg Pete Ittersagen	<b>Rsh Rec</b> 4 1428 1290 96 0 49	Ret. Tot 67 149 0 138 1069 111	<b>Avg.</b> 9 107.1 6 99.0 8 79.9	PUNT RETURNS Pete Ittersagen Ric Radcliffe Jordan Schirman	<b>No.</b> 25 5 1	<b>Yards</b> 464 56 6	<b>Avg.</b> 18.6 11.2 6.0	<b>TD</b> 2 0 0	Pete Ittersa Teddy Watk Andy McCla	gen ins	20 9 6	528 221 117	26.4 85 24.6 63 19.5 31
ALL PURPOSE Alex Pokorny Rocky Gingg Pete Ittersagen Freddy Ellis	<b>Rsh Rec</b> 4 1428 1290 96 0 49 10 574	Ret. To: 67 149 0 138 1069 111 25 609	<b>Avg.</b> 9 107.1 6 99.0 8 79.9 9 46.8	PUNT RETURNS Pete Ittersagen Ric Radcliffe Jordan Schirman Jordan Langs	<b>No.</b> 25 5 1	<b>Yards</b> 464 56 6 2	Avg. 18.6 11.2 6.0 2.0	<b>TD</b> 2 0 0 0	Pete Ittersa Teddy Watk Andy McCla All others	gen ins ain	20 9 6 23	528 221 117 329	26.4 85 24.6 63 19.5 31 14.3 47
ALL PURPOSE Alex Pokorny Rocky Gingg Pete Ittersagen Freddy Ellis Andrew Hershey	Rsh Rec 4 1428 1290 96 0 49 10 574 430 11	Ret. Tot 67 149 0 138 1069 111 25 609 27 468	<b>Avg.</b> 19 107.1 166 99.0 18 79.9 19 46.8 19 52.0	PUNT RETURNS Pete Ittersagen Ric Radcliffe Jordan Schirman Jordan Langs Wheaton	No. 25 5 1 1 32	Yards 464 56 6 2 528	Avg. 18.6 11.2 6.0 2.0 16.5	TD 2 0 0 0 2	Pete Ittersa Teddy Watk Andy McCla All others Wheator	gen ins ain	20 9 6 23 <b>58</b>	528 221 117 329 <b>1195</b>	26.4 85 24.6 63 19.5 31 14.3 47 <b>20.6 85</b>
ALL PURPOSE Alex Pokorny Rocky Gingg Pete Ittersagen Freddy Ellis Andrew Hershey Danny Hindman	Rsh Rec 4 1428 1290 96 0 49 10 574 430 11 0 349	Ret. Tot 67 149 0 138 1069 111 25 609 27 466 0 349	t. <b>Avg.</b> 9 107.1 6 99.0 8 79.9 9 46.8 3 52.0 9 26.8	PUNT RETURNS Pete Ittersagen Ric Radcliffe Jordan Schirman Jordan Langs	<b>No.</b> 25 5 1	<b>Yards</b> 464 56 6 2	Avg. 18.6 11.2 6.0 2.0	<b>TD</b> 2 0 0 0	Pete Ittersa Teddy Watk Andy McCla All others	gen ins ain	20 9 6 23 <b>58</b>	528 221 117 329	26.4 85 24.6 63 19.5 31 14.3 47
ALL PURPOSE Alex Pokorny Rocky Gingg Pete Ittersagen Freddy Ellis Andrew Hershey Danny Hindman Teddy Watkins	Rsh Rec 4 1428 1290 96 0 49 10 574 430 11 0 349 0 44	Ret. Tot 67 149 0 138 1069 111 25 609 27 466 0 349 221 269	i. <b>Avg.</b> 19 107.1 16 99.0 18 79.9 19 46.8 19 52.0 19 26.8 19 37.9	PUNT RETURNS Pete Ittersagen Ric Radcliffe Jordan Schirman Jordan Langs Wheaton Opponents	No. 25 5 1 1 32	Yards 464 56 6 2 528 28	Avg. 18.6 11.2 6.0 2.0 <b>16.5</b> 3.1	TD 2 0 0 0 0 2 0 0	Pete Ittersa Teddy Watk Andy McCla All others Wheator Opponen	gen ins ain I	20 9 6 23 <b>58</b> 76	528 221 117 329 <b>1195</b> 1478	26.4 85 24.6 63 19.5 31 14.3 47 <b>20.6 85</b> 19.4 58
ALL PURPOSE Alex Pokorny Rocky Gingg Pete Ittersagen Freddy Ellis Andrew Hershey Danny Hindman Teddy Watkins Andy McClain	Rsh Rec 4 1428 1290 96 0 49 10 574 430 11 0 349 0 44 0 141	Ret. Tot 67 149 0 138 1069 111 25 609 27 460 0 344 221 269 117 250	t. <b>Avg.</b> 19 107.1 16 99.0 18 79.9 19 46.8 19 26.8 19 26.8 19 37.9 18 51.6	PUNT RETURNS Pete Ittersagen Ric Radcliffe Jordan Schirman Jordan Langs Wheaton Opponents  PASSING	No. 25 5 1 1 32	Yards 464 56 6 2 528	Avg. 18.6 11.2 6.0 2.0 16.5	TD 2 0 0 0 2 0 Yards	Pete Ittersa Teddy Watk Andy McCla All others Wheator Opponen Avg.	gen ins ain	20 9 6 23 <b>58</b>	528 221 117 329 <b>1195</b>	26.4 85 24.6 63 19.5 31 14.3 47 <b>20.6 85</b> 19.4 58 /G Effic.
ALL PURPOSE Alex Pokorny Rocky Gingg Pete Ittersagen Freddy Ellis Andrew Hershey Danny Hindman Teddy Watkins Andy McClain Mike Berttucci	Rsh Rec 4 1428 1290 96 0 49 10 574 430 11 0 349 0 44 0 141 0 249	Ret. Tot 67 149 0 138 1069 111 25 609 27 466 0 349 221 269 117 256 0 249	t. <b>Avg.</b> 9 107.1 6 99.0 8 79.9 9 46.8 8 52.0 9 26.8 5 37.9 8 51.6 9 19.2	PUNT RETURNS Pete Ittersagen Ric Radcliffe Jordan Schirman Jordan Langs Wheaton Opponents  PASSING Sean Norris	No. 25 5 1 1 <b>32</b> 9	Yards 464 56 6 2 <b>528</b> 28 Comp.	Avg. 18.6 11.2 6.0 2.0 16.5 3.1 Pct.	TD 2 0 0 0 0 2 0 0	Pete Ittersa Teddy Watk Andy McCla All others Wheator Opponen	gen ins ain t ts	20 9 6 23 <b>58</b> 76	528 221 117 329 <b>1195</b> 1478	26.4 85 24.6 63 19.5 31 14.3 47 <b>20.6 85</b> 19.4 58 /G Effic. 1 152.24
ALL PURPOSE Alex Pokorny Rocky Gingg Pete Ittersagen Freddy Ellis Andrew Hershey Danny Hindman Teddy Watkins Andy McClain Mike Berttucci All others	Rsh Rec 4 1428 1290 96 0 49 10 574 430 11 0 349 0 44 0 141 0 249 596 428	Ret. Tot 67 149 0 138 1069 111 25 609 27 466 0 349 221 269 117 256 0 249 450 147	t. <b>Avg.</b> 9 107.1 6 99.0 8 79.9 9 46.8 6 52.0 9 26.8 5 37.9 8 51.6 9 19.2 4 105.3	PUNT RETURNS Pete Ittersagen Ric Radcliffe Jordan Schirman Jordan Langs Wheaton Opponents  PASSING	No. 25 5 1 1 32 9	Yards 464 56 6 2 528 28 Comp. 210	Avg. 18.6 11.2 6.0 2.0 16.5 3.1 Pct. 58.0	TD 2 0 0 0 2 0 Yards 3137	Pete Ittersa Teddy Watk Andy McCla All others Wheator Opponen Avg. 14.9	gen ins ain ts Int. 14	20 9 6 23 <b>58</b> 76 <b>TD</b> 32	528 221 117 329 <b>1195</b> 1478 <b>Yds</b> 224	26.4 85 24.6 63 19.5 31 14.3 47 20.6 85 19.4 58 //G Effic. 1 152.24 2 138.46
ALL PURPOSE Alex Pokorny Rocky Gingg Pete Ittersagen Freddy Ellis Andrew Hershey Danny Hindman Teddy Watkins Andy McClain Mike Berttucci All others Wheaton	Rsh Rec 4 1428 1290 96 0 49 10 574 430 11 0 349 0 44 0 141 0 249 596 428 2330 3369	Ret. Tot 67 149 0 138 1069 111 25 609 221 221 221 117 251 0 244 450 147 1976 767	4. Avg. 19 107.1 16 99.0 8 79.9 9 46.8 3 52.0 9 37.9 3 51.6 9 19.2 4 105.3 15 548.2	PUNT RETURNS Pete Ittersagen Ric Radcliffe Jordan Schirman Jordan Langs Wheaton Opponents  PASSING Sean Norris Kyle Bradley Ric Radcliffe	No. 25 5 1 1 32 9	Yards 464 56 6 2 528 28 Comp. 210 10	Avg. 18.6 11.2 6.0 2.0 16.5 3.1 Pct. 58.0 38.5	TD 2 0 0 0 2 0 Yards 3137 200	Pete Ittersa Teddy Watk Andy McCla All others Wheator Opponen Avg. 14.9 20.0	gen ins ain ts Int. 14 2	20 9 6 23 <b>58</b> 76 <b>TD</b> 32 4	528 221 117 329 <b>1195</b> 1478 <b>Yds</b> 224 22	26.4 85 24.6 63 19.5 31 14.3 47 20.6 85 19.4 58 /G Effic. 1 152.24 2 138.46 0 73.76
ALL PURPOSE Alex Pokorny Rocky Gingg Pete Ittersagen Freddy Ellis Andrew Hershey Danny Hindman Teddy Watkins Andy McClain Mike Berttucci All others Wheaton	Rsh Rec 4 1428 1290 96 0 49 10 574 430 11 0 349 0 44 0 141 0 249 596 428	Ret. Tot 67 149 0 138 1069 111 25 609 221 221 221 117 251 0 244 450 147 1976 767	4. Avg. 19 107.1 16 99.0 8 79.9 9 46.8 3 52.0 9 37.9 3 51.6 9 19.2 4 105.3 15 548.2	PUNT RETURNS Pete Ittersagen Ric Radcliffe Jordan Schirman Jordan Langs Wheaton Opponents  PASSING Sean Norris Kyle Bradley Ric Radcliffe Wheaton	No. 25 5 1 1 32 9 9 Att. 662 26 5	Yards 464 56 6 2 528 28 Comp. 210 10 3	Avg. 18.6 11.2 6.0 2.0 16.5 3.1  Pct. 58.0 38.5 60.0	TD 2 0 0 0 2 0 Yards 3137 200 32	Pete Ittersa Teddy Watk Andy McCla All others Wheator Opponen Avg. 14.9 20.0 10.7	gen ins ain ts Int. 14 2 1	20 9 6 23 <b>58</b> 76 <b>TD</b> 32 4 0	528 221 117 329 <b>1195</b> 1478 <b>Yds</b> 224 22 4	26.4 85 24.6 63 19.5 31 14.3 47 <b>20.6 85</b> 19.4 58 / <b>G Effic.</b> 1 152.24 2 138.46 .0 73.76 .6 <b>150.33</b>
ALL PURPOSE Alex Pokorny Rocky Gingg Pete Ittersagen Freddy Ellis Andrew Hershey Danny Hindman Teddy Watkins Andy McClain Mike Berttucci All others Wheaton Opponents	Rsh Rec 4 1428 1290 96 0 49 10 574 430 11 0 349 0 44 0 141 0 249 596 428 2330 3369	Ret. Tot 67 149 0 138 1069 111 25 609 27 460 221 265 117 255 0 244 450 147 1976 767 1707 650	2. Avg. 19 107.1 16 99.0 8 79.9 9 46.8 16 26.8 17.9 17.9 17.9 17.9 17.9 17.9 17.9 17.9	PUNT RETURNS Pete Ittersagen Ric Radcliffe Jordan Schirman Jordan Langs Wheaton Opponents  PASSING Sean Norris Kyle Bradley Ric Radcliffe Wheaton Opponents	No. 25 5 1 1 32 9 9 Att. 6362 26 5 5 393 5 19	Yards 464 56 6 2 528 28 Comp. 210 10 3 223 265	Avg. 18.6 11.2 6.0 2.0 16.5 3.1  Pct. 58.0 38.5 60.0 56.7	TD 2 0 0 0 2 0 Yards 3137 200 32 3369	Pete Ittersa Teddy Watk Andy McCla All others Wheator Opponen Avg. 14.9 20.0 10.7 15.1	gen ins ain ts Int. 14 2 1 17	20 9 6 23 <b>58</b> 76 <b>TD</b> 32 4 0 <b>36</b>	528 221 117 329 <b>1195</b> 1478 <b>Yds</b> 224 22 4 <b>240</b>	26.4 85 24.6 63 19.5 31 14.3 47 <b>20.6 85</b> 19.4 58 / <b>G Effic.</b> .1 152.24 .2 138.46 .0 73.76 .6 <b>150.33</b>
ALL PURPOSE Alex Pokorny Rocky Gingg Pete Ittersagen Freddy Ellis Andrew Hershey Danny Hindman Teddy Watkins Andy McClain Mike Berttucci All others Wheaton Opponents	Rsh Rec 4 1428 1290 96 0 49 10 574 430 11 0 349 0 44 0 141 0 249 596 428 2330 3369 1607 3192	Ret. Tot 67 149 0 138 1069 111 25 609 27 466 0 349 221 266 117 256 0 249 450 147 1976 767 1707 650	2. Avg. 19 107.1 16 99.0 8 79.9 9 46.8 16 26.8 17.9 17.9 17.9 17.9 17.9 17.9 17.9 17.9	PUNT RETURNS Pete Ittersagen Ric Radcliffe Jordan Schirman Jordan Langs Wheaton Opponents  PASSING Sean Norris Kyle Bradley Ric Radcliffe Wheaton	No. 25 5 1 1 32 9 9 Att. 6362 26 5 5 393 519 ARTER	Yards 464 56 6 2 528 28 Comp. 210 10 3 223 265	Avg. 18.6 11.2 6.0 2.0 16.5 3.1  Pct. 58.0 38.5 60.0 56.7 51.1	TD 2 0 0 0 2 0 Yards 3137 200 32 3369 3192	Pete Ittersa Teddy Watk Andy McCla All others Wheator Opponen Avg. 14.9 20.0 10.7 15.1	gen ins ain ts Int. 14 2 1 17	20 9 6 23 <b>58</b> 76 <b>TD</b> 32 4 0 <b>36</b>	528 221 117 329 <b>1195</b> 1478 <b>Yds</b> 224 22 4 <b>240</b>	26.4 85 24.6 63 19.5 31 14.3 47 <b>20.6 85</b> 19.4 58 / <b>G Effic.</b> .1 152.24 .2 138.46 .0 73.76 .6 <b>150.33</b>
ALL PURPOSE Alex Pokorny Rocky Gingg Pete Ittersagen Freddy Ellis Andrew Hershey Danny Hindman Teddy Watkins Andy McClain Mike Berttucci All others Wheaton Opponents  PUNTING Sean Norris Matthew Griffiths	Rsh Rec 4 1428 1290 96 0 49 10 574 430 11 0 349 0 44 0 141 0 249 596 428 2330 3369 1607 3192 Punts Yar 31 10	Ret. Tot 67 149 0 138 1069 111 25 609 27 466 0 344 221 266 117 256 0 244 450 147 1976 767 1707 650 rds Avg. 56 34.1	2. Avg. 19 107.1 16 99.0 8 79.9 9 46.8 3 52.0 9 26.8 3 7.9 18 51.6 19 19.2 14 105.3 15 548.2 16 464.7 Long	PUNT RETURNS Pete Ittersagen Ric Radcliffe Jordan Schirman Jordan Langs Wheaton Opponents  PASSING Sean Norris Kyle Bradley Ric Radcliffe Wheaton Opponents  SCORING BY QU	No. 25 5 1 1 32 9 9 Att. 6362 26 5 5393 519 ARTER 1 2	Yards 464 56 6 2 528 28 Comp. 210 10 3 223 265	Avg. 18.6 11.2 6.0 2.0 16.5 3.1  Pct. 58.0 38.5 60.0 56.7 51.1	TD 2 0 0 0 2 0 Yards 3137 200 32 3369 3192	Pete Ittersa Teddy Watk Andy McCla All others Wheator Opponen Avg. 14.9 20.0 10.7 15.1	gen ins ain ts Int. 14 2 1 17	20 9 6 23 <b>58</b> 76 <b>TD</b> 32 4 0 <b>36</b>	528 221 117 329 <b>1195</b> 1478 <b>Yds</b> 224 22 4 <b>240</b>	26.4 85 24.6 63 19.5 31 14.3 47 <b>20.6 85</b> 19.4 58 / <b>G Effic.</b> .1 152.24 .2 138.46 .0 73.76 .6 <b>150.33</b>
ALL PURPOSE Alex Pokorny Rocky Gingg Pete Ittersagen Freddy Ellis Andrew Hershey Danny Hindman Teddy Watkins Andy McClain Mike Berttucci All others Wheaton Opponents  PUNTING Sean Norris Matthew Griffiths Brian McMullen	Rsh Rec 4 1428 1290 96 0 49 10 574 430 11 0 349 0 44 0 141 0 249 596 428 2330 3369 1607 3192 Punts Yar 31 10 7 23 1 44	Ret. Tot 67 149 0 138 1069 111 25 600 27 466 0 344 221 266 117 256 0 244 450 147 1976 767 1707 650 rds Avg. 56 34.1 69 34.1 0 40.0	2. Avg. 19 107.1 16 99.0 8 79.9 10 46.8 10 26.8 10 26.8 10 10 10 10 10 10 10 10 10 10 10 10 10	PUNT RETURNS Pete Ittersagen Ric Radcliffe Jordan Schirman Jordan Langs Wheaton Opponents  PASSING Sean Norris Kyle Bradley Ric Radcliffe Wheaton Opponents  SCORING BY QUE Wheaton	No. 25 5 1 1 32 9 9 Att. 6362 26 5 5393 519 ARTER 1 2 102 14	Yards 464 56 6 2 528 28 Comp. 210 10 3 223 265	Avg. 18.6 11.2 6.0 2.0 16.5 3.1  Pct. 58.0 38.5 60.0 56.7 51.1	TD 2 0 0 0 2 0 Yards 3137 200 32 3369 3192	Pete Ittersa Teddy Watk Andy McCla All others Wheator Opponen Avg. 14.9 20.0 10.7 15.1	gen ins ain ts Int. 14 2 1 17	20 9 6 23 <b>58</b> 76 <b>TD</b> 32 4 0 <b>36</b>	528 221 117 329 <b>1195</b> 1478 <b>Yds</b> 224 22 4 <b>240</b>	26.4 85 24.6 63 19.5 31 14.3 47 <b>20.6 85</b> 19.4 58 / <b>G Effic.</b> .1 152.24 .2 138.46 .0 73.76 .6 <b>150.33</b>
ALL PURPOSE Alex Pokorny Rocky Gingg Pete Ittersagen Freddy Ellis Andrew Hershey Danny Hindman Teddy Watkins Andy McClain Mike Berttucci All others Wheaton Opponents  PUNTING Sean Norris Matthew Griffiths Brian McMullen Wheaton	Rsh Rec 4 1428 1290 96 0 49 10 574 430 11 0 349 0 44 0 141 0 249 596 428 2330 3369 1607 3192  Punts Yar 31 10 7 23 1 44 39 13	Ret. Tot 67 149 0 138 1069 111 25 609 27 466 0 349 221 266 117 256 0 249 450 147 1976 767 1707 650 rds Avg. 56 34.1 89 34.1 0 40.0 35 34.2	2. Avg. 19 107.1 16 99.0 8 79.9 9 46.8 3 52.0 9 26.8 5 37.9 8 51.6 19.2 4 105.3 5 548.2 16 464.7 Long 50 43 40 50	PUNT RETURNS Pete Ittersagen Ric Radcliffe Jordan Schirman Jordan Langs Wheaton Opponents  PASSING Sean Norris Kyle Bradley Ric Radcliffe Wheaton Opponents  SCORING BY QU	No. 25 5 1 1 32 9 9 Att. 6362 26 5 5393 519 ARTER 1 2	Yards 464 56 6 2 528 28 Comp. 210 10 3 223 265	Avg. 18.6 11.2 6.0 2.0 16.5 3.1  Pct. 58.0 38.5 60.0 56.7 51.1	TD 2 0 0 0 2 0 Yards 3137 200 32 3369 3192	Pete Ittersa Teddy Watk Andy McCla All others Wheator Opponen Avg. 14.9 20.0 10.7 15.1	gen ins ain ts Int. 14 2 1 17	20 9 6 23 <b>58</b> 76 <b>TD</b> 32 4 0 <b>36</b>	528 221 117 329 <b>1195</b> 1478 <b>Yds</b> 224 22 4 <b>240</b>	26.4 85 24.6 63 19.5 31 14.3 47 <b>20.6 85</b> 19.4 58 / <b>G Effic.</b> .1 152.24 .2 138.46 .0 73.76 .6 <b>150.33</b>
ALL PURPOSE Alex Pokorny Rocky Gingg Pete Ittersagen Freddy Ellis Andrew Hershey Danny Hindman Teddy Watkins Andy McClain Mike Berttucci All others Wheaton Opponents  PUNTING Sean Norris Matthew Griffiths Brian McMullen	Rsh Rec 4 1428 1290 96 0 49 10 574 430 11 0 349 0 44 0 141 0 249 596 428 2330 3369 1607 3192 Punts Yar 31 10 7 23 1 44	Ret. Tot 67 149 0 138 1069 111 25 609 27 466 0 349 221 266 117 256 0 249 450 147 1976 767 1707 650 rds Avg. 56 34.1 89 34.1 0 40.0 35 34.2	2. Avg. 19 107.1 16 99.0 8 79.9 10 46.8 10 26.8 10 26.8 10 10 10 10 10 10 10 10 10 10 10 10 10	PUNT RETURNS Pete Ittersagen Ric Radcliffe Jordan Schirman Jordan Langs Wheaton Opponents  PASSING Sean Norris Kyle Bradley Ric Radcliffe Wheaton Opponents  SCORING BY QUE Wheaton	No. 25 5 1 1 32 9 9 Att. 6362 26 5 5393 519 ARTER 1 2 102 14 36 96	Yards 464 56 6 2 528 28 Comp. 210 10 3 223 265 8 3 6 137 3 57	Avg. 18.6 11.2 6.0 2.0 16.5 3.1  Pct. 58.0 38.5 60.0 56.7 51.1  4 TO 120 99 29	TD 2 0 0 2 0 Yards 3137 200 32 3369 3192 T 5	Pete Ittersa Teddy Watk Andy McCla All others Wheator Opponen  Avg. 14.9 20.0 10.7 15.1 12.0	gen ins sin Ints Int. 14 2 1 17 18	20 9 6 23 <b>58</b> 76 <b>TD</b> 32 4 0 <b>36</b> 20	528 221 117 329 <b>1195</b> 1478 <b>Yds</b> 224 22 4 <b>240</b>	26.4 85 24.6 63 19.5 31 14.3 47 <b>20.6 85</b> 19.4 58 / <b>G Effic.</b> .1 152.24 .2 138.46 .0 73.76 .6 <b>150.33</b>
ALL PURPOSE Alex Pokorny Rocky Gingg Pete Ittersagen Freddy Ellis Andrew Hershey Danny Hindman Teddy Watkins Andy McClain Mike Berttucci All others Wheaton Opponents  PUNTING Sean Norris Matthew Griffiths Brian McMullen Wheaton Opponents	Rsh Rec 4 1428 1290 96 0 49 10 574 430 11 0 349 0 44 0 141 0 249 596 428 2330 3369 1607 3192  Punts Yar 31 10: 7 23: 1 44 39 13: 65 21:	Ret. Tot 67 149 0 138 1069 111 25 609 27 466 0 344 221 266 117 256 0 249 450 147 1707 650  rds Avg. 56 34.1 19 34.1 0 40.0 35 34.2 39 32.9	2. Avg. 19 107.1 16 99.0 8 79.9 9 46.8 3 52.0 9 26.8 5 37.9 3 51.6 9 19.2 16 464.7 Long 50 51	PUNT RETURNS Pete Ittersagen Ric Radcliffe Jordan Schirman Jordan Langs Wheaton Opponents  PASSING Sean Norris Kyle Bradley Ric Radcliffe Wheaton Opponents  SCORING BY QUE Wheaton	No. 25 5 1 1 32 9 9 Att. 6362 26 5 5393 519 ARTER 1 2 102 14 36 96	Yards 464 56 6 2 528 28 Comp. 210 10 3 223 265 8 3 6 137 3 57	Avg. 18.6 11.2 6.0 2.0 16.5 3.1  Pct. 58.0 38.5 60.0 56.7 51.1  4 TO 120 99 29	TD 2 0 0 2 0 Yards 3137 200 32 3369 3192 T 5	Pete Ittersa Teddy Watk Andy McCla All others Wheator Opponen Avg. 14.9 20.0 10.7 15.1	gen ins sin Ints Int. 14 2 1 17 18	20 9 6 23 <b>58</b> 76 <b>TD</b> 32 4 0 <b>36</b> 20	528 221 117 329 <b>1195</b> 1478 <b>Yds</b> 224 22 4 <b>240</b>	26.4 85 24.6 63 19.5 31 14.3 47 <b>20.6 85</b> 19.4 58 / <b>G Effic.</b> .1 152.24 .2 138.46 .0 73.76 .6 <b>150.33</b>
ALL PURPOSE Alex Pokorny Rocky Gingg Pete Ittersagen Freddy Ellis Andrew Hershey Danny Hindman Teddy Watkins Andy McClain Mike Berttucci All others Wheaton Opponents  PUNTING Sean Norris Matthew Griffiths Brian McMullen Wheaton Opponents  TOTAL OFF. Ru	Rsh Rec 4 1428 1290 96 0 49 10 574 430 11 0 349 0 44 0 141 0 249 596 428 2330 3369 1607 3192 Punts Yar 31 10: 7 23 1 44 39 13: 65 21: ush Pass	Ret. Tot 67 149 0 138 1069 111 25 609 27 466 0 349 221 269 117 256 0 249 450 147 1976 767 1707 650 rds Avg. 56 34.1 69 34.1 69 34.2 39 32.9 Plays Ye	2. Avg. 19 107.1 16 99.0 8 79.9 9 46.8 3 52.0 9 26.8 5 37.9 8 51.6 9 19.2 16 464.7 Long 50 43 40 50 51 ds-Avg.	PUNT RETURNS Pete Ittersagen Ric Radcliffe Jordan Schirman Jordan Langs Wheaton Opponents  PASSING Sean Norris Kyle Bradley Ric Radcliffe Wheaton Opponents  SCORING BY QUE Wheaton	No. 25 5 1 1 32 9 Att. 6862 26 5 5 393 519 ARTER 1 2 102 14 36 98	Yards 464 56 6 2 528 28 Comp. 210 10 3 223 265 8 6 137 3 57	Avg. 18.6 11.2 6.0 2.0 16.5 3.1  Pct. 58.0 38.5 60.0 56.7 51.1  4 TO 120 50 99 29	TD 2 0 0 2 0 7ards 3137 200 32 3369 3192 T 5 0	Pete Ittersa Teddy Watk Andy McCla All others Wheator Opponen  4vg. 14.9 20.0 10.7 15.1 12.0	gen ins sin Int. 14 2 1 17 18	20 9 6 23 58 76 TD 32 4 0 36 20	528 221 117 329 <b>1195</b> 1478 <b>Yds</b> 224 22 4 <b>240</b> 228	26.4 85 24.6 63 19.5 31 14.3 47 20.6 85 19.4 58 //G Effic. 1 152.24 2 138.46 0 73.76 .6 150.33 0 108.5
ALL PURPOSE Alex Pokorny Rocky Gingg Pete Ittersagen Freddy Ellis Andrew Hershey Danny Hindman Teddy Watkins Andy McClain Mike Berttucci All others Wheaton Opponents  PUNTING Sean Norris Matthew Griffiths Brian McMullen Wheaton Opponents  TOTAL OFF. Ru S. Norris 2	Rsh Rec 4 1428 1290 96 0 49 10 574 430 11 0 349 0 44 0 141 0 249 596 428 2330 3369 1607 3192 Punts Yar 31 10: 7 23 1 44 39 13: 65 21: ush Pass	Ret. Tot 67 149 0 138 1069 111 25 609 27 466 0 349 221 261 117 256 0 249 450 147 1976 767 1707 650  rds Avg. 56 34.1 39 34.1 0 40.0 35 34.2 39 32.9  Plays Y6 445 338	2. Avg. 19 107.1 16 99.0 8 79.9 9 46.8 3 52.0 9 26.8 5 37.9 8 51.6 9 19.2 16 464.7 Long 50 43 40 50 51 ds-Avg.	PUNT RETURNS Pete Ittersagen Ric Radcliffe Jordan Schirman Jordan Langs Wheaton Opponents  PASSING Sean Norris Kyle Bradley Ric Radcliffe Wheaton Opponents  SCORING BY QU Wheaton Opponents  Fred J. Lange "	No. 25 5 1 1 32 9 Att. 6862 26 5 5 393 619 ARTER 1 2 102 14 36 9 9 Most N	Yards 464 56 6 2 528 28 Comp. 210 10 3 223 265 8 3 57 2008	Avg. 18.6 11.2 6.0 2.0 16.5 3.1  Pct. 58.0 38.5 60.0 56.7 51.1  4 TO 120 50 99 29  B TEAN	TD 2 0 0 2 0 7ards 3137 200 32 3369 3192 T 5 0	Pete Ittersa Teddy Watk Andy McCla All others Wheator Opponen 14.9 20.0 10.7 15.1 12.0	gen ins sin Int. 14 2 1 17 18	20 9 6 23 58 76 TD 32 4 0 36 20	528 221 117 329 <b>1195</b> 1478 <b>Yds</b> 224 22 4 <b>240</b> 228	26.4 85 24.6 63 19.5 31 14.3 47 20.6 85 19.4 58 //G Effic. 1 152.24 .2 138.46 .0 73.76 .6 150.33 .0 108.5
ALL PURPOSE Alex Pokorny Rocky Gingg Pete Ittersagen Freddy Ellis Andrew Hershey Danny Hindman Teddy Watkins Andy McClain Mike Berttucci All others Wheaton Opponents  PUNTING Sean Norris Matthew Griffiths Brian McMullen Wheaton Opponents  TOTAL OFF. Ru S. Norris R. Gingg 12	Rsh Rec 4 1428 1290 96 0 49 10 574 430 11 0 349 0 44 0 141 0 249 596 428 2330 3369 1607 3192 Punts Yar 31 100 7 23 1 44 39 13 65 21: ush Pass 46 3137	Ret. Tot 67 149 0 138 1069 111 25 609 27 466 0 349 221 256 117 256 0 249 450 147 1976 767 1707 650  rds Avg. 56 34.1 69 34.1 69 34.2 39 32.9  Plays Ye 445 338 280 12	t. Avg. 19 107.1 16 99.0 18 79.9 19 46.8 15 52.0 18 51.6 19 19.2 14 105.3 15 548.2 16 464.7 16 40 17 10 10 10 10 10 10 10 10 10 10 10 10 10	PUNT RETURNS Pete Ittersagen Ric Radcliffe Jordan Schirman Jordan Langs Wheaton Opponents  PASSING Sean Norris Kyle Bradley Ric Radcliffe Wheaton Opponents  SCORING BY QU Wheaton Opponents  Fred J. Lange " James A. Parma	No. 25 5 1 1 32 9 Att. 6362 26 5 5 393 619 ARTER 1 2 102 14 36 9 9 Most \ alee "I"	Yards 464 56 6 2 528 28 Comp. 210 10 3 223 265 8 3 57 2008 Valuab	Avg. 18.6 11.2 6.0 2.0 16.5 3.1  Pct. 58.0 38.5 60.0 56.7 51.1  4 TO 120 50 99 29  B TEAN  Respected	TD 2 0 0 2 0 7ards 3137 200 32 3369 3192 T 5 0 I AW	Pete Ittersa Teddy Watk Andy McCla All others Wheator Opponen  Avg. 14.9 20.0 10.7 15.1 12.0  VARD WI	gen ins sin  Int. 14 2 1 17 18	20 9 6 23 58 76 TD 32 4 0 36 20	528 221 117 329 <b>1195</b> 1478 <b>Yds</b> 224 22 4 <b>240</b> 228	26.4 85 24.6 63 19.5 31 14.3 47 20.6 85 19.4 58 /G Effic. 1 152.24 .2 138.46 .0 73.76 .6 150.33 .0 108.5  ex Pokorny Woodward
ALL PURPOSE Alex Pokorny Rocky Gingg Pete Ittersagen Freddy Ellis Andrew Hershey Danny Hindman Teddy Watkins Andy McClain Mike Berttucci All others Wheaton Opponents  PUNTING Sean Norris Matthew Griffiths Brian McMullen Wheaton Opponents  TOTAL OFF. Ru S. Norris 2 R. Gingg 12 A. Hershey 4	Rsh Rec 4 1428 1290 96 0 49 10 574 430 11 0 349 0 44 0 141 0 249 596 428 2330 3369 1607 3192 Punts Yar 31 10: 7 23 1 4: 39 13: 65 21: ush Pass 46 3137 90 0	Ret. Tot 67 149 0 138 1069 111 25 609 27 466 0 349 221 266 117 256 0 249 450 147 1976 767 1707 650  rds Avg. 56 34.1 69 34.1 0 40.0 35 34.2 39 32.9  Plays Ye 445 338 280 12 92 4	t. Avg. 19 107.1 16 99.0 8 79.9 9 46.8 3 52.0 9 26.8 5 1.6 9 19.2 4 105.3 15 548.2 16 464.7 Long 50 43 40 50 51 ds-Avg. 3-241.6 90-92.1	PUNT RETURNS Pete Ittersagen Ric Radcliffe Jordan Schirman Jordan Langs Wheaton Opponents  PASSING Sean Norris Kyle Bradley Ric Radcliffe Wheaton Opponents  SCORING BY QU Wheaton Opponents  Fred J. Lange " James A. Parma John Henry "Ha	No. 25 5 1 1 32 9 Att. 6362 26 5 19 ARTER 1 2 102 14 36 98 Most \ alee "I ammer	Yards 464 56 6 2 528 28 Comp. 210 10 3 223 265 8 3 6 137 3 57	Avg. 18.6 11.2 6.0 2.0 16.5 3.1  Pct. 58.0 38.5 60.0 56.7 51.1  4 TO 120 50 99 29  TEAN	TD 2 0 0 0 2 0 Yards 3137 200 32 3369 3192 T 5 0	Pete Ittersa Teddy Watk Andy McCla All others Wheator Opponen 14.9 20.0 10.7 15.1 12.0  VARD WI	gen ins sin  Int. 14 2 1 17 18	20 9 6 23 58 76 TD 32 4 0 36 20	528 221 117 329 <b>1195</b> 1478 <b>Yds</b> 224 24 <b>240</b> 228	26.4 85 24.6 63 19.5 31 14.3 47 20.6 85 19.4 58  /G Effic. 1 152.24 .2 138.46 .0 73.76 .6 150.33 .0 108.5  ex Pokorny Woodward Michael Orr
ALL PURPOSE Alex Pokorny Rocky Gingg Pete Ittersagen Freddy Ellis Andrew Hershey Danny Hindman Teddy Watkins Andy McClain Mike Berttucci All others Wheaton Opponents  PUNTING Sean Norris Matthew Griffiths Brian McMullen Wheaton Opponents  TOTAL OFF. Ru S. Norris 2 R. Gingg 12 A. Hershey K. Bradley	Rsh Rec 4 1428 1290 96 0 49 10 574 430 11 0 349 0 44 0 141 0 249 596 428 2330 3369 1607 3192 Punts Yar 31 10: 7 23 1 4: 39 13: 65 21: ssh Pass 46 3137 90 0 30 0	Ret. Tot 67 149 0 138 1069 111 25 609 27 466 0 349 221 269 117 256 0 249 450 147 1976 767 1707 650  ds Avg. 56 34.1 19 34.1 0 40.0 35 34.2 39 32.9  Plays Y. 445 338 280 12 92 44	t. Avg. 9 107.1 6 99.0 8 79.9 9 46.8 3 52.0 9 26.8 5 37.9 8 51.6 9 19.2 4 105.3 5 548.2 6 464.7 Long 50 43 40 50 51 ds-Avg. 3-241.6 90-92.1 30-47.8	PUNT RETURNS Pete Ittersagen Ric Radcliffe Jordan Schirman Jordan Langs Wheaton Opponents  PASSING Sean Norris Kyle Bradley Ric Radcliffe Wheaton Opponents  SCORING BY QU Wheaton Opponents  Fred J. Lange " James A. Parma	No. 25 5 1 1 32 9 Att. 6362 26 5 19 ARTER 1 2 102 14 36 98 Most Nalee "Fammer Most I	Yards 464 56 6 2 528 28 Comp. 210 10 3 223 265 8 3 6 137 3 57 2008 Valuab Most F	Avg. 18.6 11.2 6.0 2.0 16.5 3.1 Pct. 58.0 38.5 60.0 56.7 51.1 4 TO 120 50 99 29  TEAN  DIE Playe Respecte  rous Ma	TD 2 0 0 2 0 Yards 3137 200 32 3369 3192 T 5 0	Pete Ittersa Teddy Watk Andy McCla All others Wheator Opponen  Avg. 14.9 20.0 10.7 15.1 12.0  VARD WI	gen ins sain  Int. 14 2 1 17 18	20 9 6 23 58 76 TD 32 4 0 36 20	528 221 117 329 <b>1195</b> 1478 <b>Yds</b> 224 24 <b>240</b> 228	26.4 85 24.6 63 19.5 31 14.3 47 20.6 85 19.4 58  /G Effic. 1 152.24 2 138.46 0 73.76 .6 150.33 .0 108.5  ex Pokorny Woodward Michael Orres Ittersagen

12th Man Award ...... Justin Zeller (offense) and Jordan Chapman (defense)

2008 Team Captains ......Alex Pokorny, Kyle Bradley,

......Shane Woodward, Mike McKinney

All others

0


Wheaton 2330 3369 939 5699-407.1

Opponents 1607 3192 985 4799-342.8

58

37

58-4.1



2009 THUNDER FOOTBALL - 35

# WHEATON COLLEGE FOOTBALL RECORDS YEAR-BY-YEAR

<u>Year</u>	Coach	Captain(s)	Overal	I CCIW		Coach		verall	CCIW
1914	Jasper Turnbul	IJack Conley	1-6			Mal Pearson	Walt Bate, Bud Ortlund	1-7-1	1-6-1
1915	Jasper Turnbul	IArt Twigg	5-2			Gary Taylor	Dave Ferwerda	1-8	1-7
1916	Bob Robinson	Jack Conley	1-5			Gary Taylor	Dave Ferwerda, Mike Sedjo	1-8	1-7
1917	No Coach	Chuck Meebold	2-4			Dewey King	Tom Bleed, Mike Sedjo	2-7	2-6
1918	No Team					Dewey King	Wayne Gordon, Art Nitz	4-5	4-4
1919	Rex Gary	Chuck Meebold	2-3			Dewey King	John Duncan, Dan Ferwerda		5-3
1920	Rex Gary	Orland Stockton	4-3			Dewey King	Jim Bowen, Glenn Sedjo	6-3	5-3
1921	Bob Woodruff	Orland Stockton	6-2			Dewey King	Kevin Blusher, Larry Wagner		4-4
1922	Jack Conley	Orland Stockton	2-5			Dewey King	Scott Hall, Hutsie Hertzberg	6-3	5-3
1923	Jack Conley	Jim Wolstenholme	2-3-2			Dewey King	Brad Hall, Greg Holmgren	1-8	1-7
	Jack Conley	Jim Wolstenholme	4-3		1980	C. Schimmels	Paul Atwater, Jeff Peltz	2-7	1-7
1925	Dave Gillespie	Victor Hicks, Wes McGill	1-7			Jim Rexilius	Jasper Bacon, Doug Muntor		1-7
1926	Ed Coray	Evan Welsh	0-6-1			J.R. Bishop	Dave McCarrell, Jon Tuin	2-7	2-6
1927	Ed Coray	Donald Guild	2-4-1			J.R. Bishop	Brad Benson, Dave Plaep	6-3	5-3
1928	Ed Coray	Dunham Reinig	3-4-1		1984	J.R. Bishop	Rob Martin, Dave Prescher,	6-3	5-3
1929	Vic Gustafson	Clarence Rhoades	2-6-1				Mark Seeland		
1930	Vic Gustafson	Lewis McGill	2-6		1985	J.R. Bishop	Rick Fox, Ernie Frey, Matt	6-3	6-2
1931	Vic Gustafson	Arlyn Bartholomew	3-5				Seeland		
1932	Vic Gustafson	Willard Bell	4-3		1986	J.R. Bishop	Rod Duttweiler, Ernie Frey	7-2	6-2
1933	Vic Gustafson	Carl Olander	2-2-3		1987	J.R. Bishop	Tom Nussbaum, Curt Tramp	e 3-6	2-6
1934	Vic Gustafson	Bob Glover	1-5-1		1988	J.R. Bishop	Ben Furman, Andy McGown	7-2	6-2
1935	Wendel Smith	Del Nelson	2-5-1		1989	J.R. Bishop	Steve Holland, Jeff Lane,	6-3	5-3
1936	Fred Walker	Doug Johnston	3-2-2				Don Parrish, Chad Thorson		
	Fred Walker	James McDonald	3-5		1990	J.R. Bishop	Mark Neibch, Rod Sandberg	4-5	4-4
1938	Fred Walker	William Gavin	3-3		1991	J.R. Bishop	Chris Davis, Jeff Frazier,	7-1-1	6-1-1
1939	Fred Walker	LeRoy Patterson	2-4-2				Steve Nitz		
1940	Harve Chrouser		1-6-1		1992	J.R. Bishop	Bart Moseman, Tim Tully	6-3	5-2
		Ralph Glatfelter, Harlan Harris			1993	J.R. Bishop	Jim Johanik, Neal Neathery	7-2	6-1
	Albert Graf	Val Oleari	5-3-1		1994	J.R. Bishop	Jason Noble, Matt Stier	7-2	5-2
1943	Carl DeVries	Verne Koppin	3-0-3		1995	J.R. Bishop	Pedro Arruza, Jeff Brown,	10-1	7-0*\$
		Dave Norbeck, Bill Shaffer	5-1				David Hoover, Doug Johnston	, Todd R	itzman
	Carl DeVries	Dick Hills, Dave Norbeck	3-4		1996	Mike Swider	Wes Mooring, Chip Parrish	8-1	6-1
		Mel Lyons, Bob Whitaker	6-2	3-1		Mike Swider	Chris Brown	4-5	4-3
		Bill Guy, Chuck Schoenherr	7-1-1	4-1		Mike Swider	Tim Hardy, Jerry Hawkes	6-3	5-2
		Bob Blaschke, Jack Mayhall	6-2	4-1	1999	Mike Swider	Collin Quin, Drew Pearson,	7-2	5-2
		Don Brinks, Wendy Loveless	8-2	5-0 <b>+</b>			Mitch Clement		
		Jack Lockhart, Jack Swartz	7-2	5-0*	2000	Mike Swider	Jeremy Amos, Greg McMillir		6-1 <b>+</b>
		Jay McCully, Jack Swartz	6-2	3-1			Darryn Wiebe, Brian Pasterr		
		Eddie Mitchell, Les Story	7-1	4-1	2001	Mike Swider	Jon Adams, Jamie Busch,	6-4	5-2
1953	Harve Chrouser	Ed Davies, Jerry Snyder	8-1	4-0*	0000		Ryan McCaffrey	40.0	<b>-</b> 0+ <b>6</b>
		Dick Helm, Tom Byron	6-2	5-1 <b>+</b>	2002	Mike Swider	Justin Knapp, Dane Lundgrer	10-2	7-0*\$
1955	Harve Chrouser	Dave Burnham, Dick Holt	6-1-1	5-0-1*	0000	Miles Occiden	Corey Noonan	40.4	7.0+4
1956	Harve Chrouser	Fred Brock, Carl Couch	7-1	7-0*	2003	Mike Swider	Chad Bradley, Ty Gose,	12-1	7-0*\$
		Dick Camp, Rodger Johnson	8-1	6-1 <b>+</b>	0004	Miles Conidan	James Hoxworth, Jeff Mumn		C 4.6
		Bob Bakke, Bill Hoppel	8-0	7-0*	2004	Mike Swider	Mark Hamstra, Tim Cryer,	10-2	6-1 <b>+\$</b>
		Don Brock, Steve Murray	6-1-2	6-0-1*	2005	Miles Curiden	Jeff Grandy, Brian Dini	7.0	4.2
		Dan Branda, Bruce Whipple	4-4-1		2005	Mike Swider	Luke Bazacas, Jeff Grandy	7-3	4-3
	Jack Swartz	Dave Iha, George Kraft	8-0		2006	Miles Curiden	Kelly Stewart, Todd Travis	10.0	64.6
1962	Jack Swartz	Dave Kemna, Walt Wolfram	5-4		2006	Mike Swider	Jonathan Toal, Tim March	10-2	6-1 <b>+\$</b>
	Jack Swartz	Dave Borgman, Albie Harris	8-1		2007	Mike Swider	Brad Thornton, Chaz Black	, 0 2	6-2
1964	Jack Swartz	Jim Kielmeier, Dick Taylor	2-7		2007	WIKE SWILLER	Chris Fossum, Mike McKinney	0-2	0-2
	Jack Swartz	Bob Bennett, Dale Lehmer	1-8		2008	Mike Swider	Andy Studebaker Alex Pokorny, Kyle Bradley,	11-3	5-2\$
	Jack Swartz	Dave McDowell, Stu Webber			2000	MINE OWIGE	Mike McKinney, Shane Woo		J-ZÞ
	Jack Swartz	Ross Anderson,	7-2				winte Michiniey, Orlane Woo	avvaiu	
		Dave McDowell			Note:	: Wheaton lost t	two games in 1900 and one ir	1912 -	- no
1968	Jack Swartz	Levi Edgecombe, Ken Wagner	5-4			nes listed.			
	Mal Pearson	Joel Detwiler, Steve Myers	3-6		* ^ ^ '	W Champians	+ CCIM Co Champion A		III
		•			Ecot	ball Champions	. + CCIW Co-Champion. \$	NCAA L	ıv. III
					1 0011	van Champion	anipa.		

#### 2009 WHEATON FOOTBALL YEARBOOK

## WHEATON COLLEGE FOOTBALL ALL-AMERICANS AND ACADEMIC POST-SEASON HONORS

<u>Year</u>	Player	Honors	Year	Player	Honors
1947	Chuck Schoenherr	1st	1995	Mark Loeffler	Hewlett Packard 3rd
1953	Dave Burnham	1st	.000	Chip Parrish	Football Gazette 1st.
1953	Jerry Synder	3rd		Omp r amon	Hewlett Packard 3rd
1333	Ed Davies	honorable mention	1996	Mark Loeffler	AFCA 1st, Football Gazette 2nd,
	Dale Hovda	honorable mention	1550	Wark Locilio	Hewlett Packard 2nd
1954	Dave Burnham	1st		Chip Parrish	Football Gazette 1st.
1954	Dick Helm	honorable mention		Only i amon	Hewlett Packard 2nd
	Julie Fliehler	honorable mention	1997	Chris Brown	Football Gazette 1st
1055			1998	Jerry Hawkes	Football Gazette 2nd
1955	Dave Burnham	1st & Academic	1990	Tim Hardy	Football Gazette 3rd,
1957	Dick Camp	1st		Tilli Haluy	
1958	Bob Bakke	1st	1999	Chris Paughman	NCAA Postgrad Scholarship
1961	Dave Kemna	2nd	1999	Chris Baughman	Football Gazette 1st, USA-III otball.com 1st, Hewlett Packard 3rd
1973	Bill Hyer	Academic		•	,
1975	Eugene Campbell	Academic		Drew Pearson	D3Football.com 2nd
1976	Eugene Campbell	Academic	2000	John Peays	D3Football.com 3rd
1977	Larry Wagner	1st	2000	J.D. Leman	D3Football.com 1st,
1978	Scott Hall	1st			USA-III Football 2nd,
1982	Dave McCarrell	3rd		I	Hewlett Packard 3rd
1983	Keith Bishop	1st	0000	Jeremy Amos	USA-III Football 1st
	Steve Thonn	1st	2002	James Hoxworth	Hewlett Packard 1st, Football
1984	Keith Bishop	1st		1 . C . IZ	Gazette 2nd
	Brad Emerson	2nd		Justin Knapp	Hewlett Packard 2nd,
	Jim Jorden	3rd		5	D3Football.com 3rd
1985	Keith Bishop	1st		Dane Lundgren	Hewlett Packard 2nd,
	Jim Jorden	1st			D3Football.com 2nd, Verizon Aca-
1988	Chad Thorson	1st			demic-All-America 2nd
	Paul Sternenberg	Academic 1st	2003	James Hoxworth	AFCA 1st, D3Football.com 1st
	Brian Aycock	2nd			Football Gazette 1st,
1989	Chad Thorson	1st			Verizon Academic All-America 1st
	Don Parrish	2nd		Chris Dubos	Football Gazette 2nd
	Steve Holland	3rd		Dan Price	D3Football.com 2nd
1991	Jeff Frazier	Football Gazette 1st	2004	Brad Musso	AFCA 1st, Associated Press,
	Bart Moseman	GTE Academic 2nd			D3Football.com 2nd
1992	Bart Moseman	GTE Academic 1st		Brian Dini	D3Football.com 3rd
	Bart Moseman	NCAA/NACDA Postgrad Schol.		Garrett Granberg	D3Football.com honorable men.
	Jeff Imperial	Football Gazette 2nd	2005	Andrew Day	AFCA 1st, ESPN The Magazine
1993	Pedro Arruza	Champion USA 3rd,			Academic All-America, 2nd
		GTE Academic 2nd	2006	Andy Studebaker	AP Little All-American, AFCA 1st,
	Kermit Ellison	Football Gazette 2nd			D3Football.com 1st, Football
1994	Pedro Arruza	GTE Academic 1st			Gazette 1st
-	Doug Johnston	CoSIDA 3rd		Geoff Rowson	Football Gazette 1st
1995	Pedro Arruza	GTE Academic 1st,		Pete Ittersagen	D3Football.com HM
		NCAA Postgrad Scholarship	2007	Pete Ittersagen	AFCA 1st, D3Football.com 1st,
	Jeff Brown	GTE Academic 1st		<b>J</b>	Football Gazette 1st
	Doug Johnston	AFCA 1st, Football Gazette 1st,	2008	Pete Ittersagen	D3Football.com 1st, AFCA 1st,
	_ 30g 001110t011	Hewlett Packard 2nd	_000		AP Little All-American
				Jesse Scott	D3Football.com 1st

	: MALL OF MONOR FOOTBALL PLA	AYERS AND COACHES
Alumnus Graduation Year		Alumnus Graduation Year
Bob Bakke 1959	Wendy Harris (also wrestling) 1950	Del Nelson (also basketball) 1936
Keith Bishop 1986		Dave Norbeck (also track & basketball)
J.R. Bishop (Coach)	Dick Helm (also basketball//track) 1956	
Bob Blaschke (also baseball) 1949	Victor Hicks 1926	George Olson (also coaching) 1934
Dan Branda 1961	Steve Holland 1990	Dale Oxley 1950
Don Brinks (also track) 1950	David Iha (also tennis)1962	LeRoy Patterson1940
Fred Brock 1957		Don Parrish
Dave Burnham 1956	Dave Kemna 1963	Jeff Peltz1981
Peter Bylsma 1975	Bill Ladd (also baseball) 1961	Chuck Schoenherr1950
Dick Camp 1958		Bill Scholl (also wrestling) 1969
Eugene Campbell 1977	Devin Leftwich 1994	Glenn Sedjo (also diving & baseball)1977
Harve Chrouser (coach) 1934	Jack Lockhart (also baseball) 1951	Mike Sedjo (also diving & baseball) 1974
Don Church (also track/coaching) 1957	Clarence Mason (also tennis,baseball	Al Seeland
Edris Davies 1954	and basketball)1924	Jerry Snyder (also wrestling) 1954
Dr. Carl DeVries (also track/coach) 1942	Jack Mayhall (also played baseball and	Jack Swartz (also athletic director and
Kermit Ellison (also track) 1994	basketball)1949	football and tennis coaching) 1952
Brad Emerson	Dave McCarrell1982	Steve Thonn (also baseball/basketball) 1983
Julie Fliehler 1955	Jim McDonald1938	Chad Thorson
Willis Gale 1926	Dave McDowell (also wrestling) 1968	Larry Wagner1978
Scott Hall 1979		Bruce Whipple (also basketball) 1961
Albie Harris 1964		Jon Tuin (also track & field) 1983
	2009 THUNDER FOOTBALL - 37	,
		1958 Football Team
		1961 Football Team

## WHEATON COLLEGE FOOTBALL CAREER STATISTICS LEADERS

	rries Yard	- 3		omp/At		TD	IntY	ards
1. Pedro Arruza, 1992-95		-	1. Keith Bishop, 1983-857	57-1272	.595	70		9406
2. Garrett Granberg, 2001-04*		-	2. Jeff Brown, 1992-95 49	95-869	.570	67		7090
3. Steve Holland, 1986-89		-	3. Jeremy Chupp, 2003-05* 48	54-803	.565	57	39	6211
4. Brian Pastermack, 1997-2000			4. Tim Hardy, 1995-984		.572	56		6044
5. Dane Shaw, 1993-96*	439 240		<ol><li>Chad Bradley, 2000-03* 40</li></ol>	01-659	.608	35	19	5588
<ol><li>Chuck Schoenherr, 1946-49</li></ol>	430 234	5.5	<ol><li>Dave McCarrell, 1979-8243</li></ol>	34-962	.451	38	54	5418
7. Eugene Campbell, 1973-76	503 224	1 4.5	7. Tim Tully, 1989-9230	09-662	.467	39	39	5011
8. Devin Leftwich, 1990-92	452 2209	9 4.9	8. Scott Hall, 1975-783	74-654	.572	35	19 4	4489
9. Dan Price, 2000-03*	444 220	7 5.0	9. Sean Norris, 2006-pres* 29	93-512	.572	43	22	4392
10. Bill Scholl, 1965-68	500 210	7 4.2	10. Josh Anderson, 1999-02* 26	68-484	.554	34	25	3765
Total Offense Leaders Pas	ssing Rush	Total	Receiving Yards Leaders	Rec.	Yar	ds	Avg.	TD
(Over 2000 total yards) Ya	ards Yards	Yards	1. Brad Musso, 2001-04*	255	428		16.8	36
1. Keith Bishop, 1983-8594	106 -492	8914	<ol><li>Mark Loeffler, 1993-96*</li></ol>	232	360	1	15.5	46
2. Jeremy Chupp, 2003-06*62		6928	3. Jim Jorden, 1982-85	225	302	2	13.4	22
3. Jeff Brown, 1992-95*70		6860	4. Bart Moseman, 1989-92	145	292	20	20.1	25
4. Tim Tully, 1989-9250	1658	6669	5. Steve Thonn, 1980-83	159	280	7	17.7	27
5. Tim Hardy, 1995-9860		6628	6. David Lauber, 1985-89	166	270	3	16.3	26
6. Chad Bradley., 2000-03*55	588 122	5710	7. Jeremy Amos, 1997-2000	151	217	'1	14.4	19
7. Dave McCarrell, 1979-8253	342 -288	5054	8. Alex Pokorny, 2005-08*	115	214	.9	18.7	27
8. Scott Hall, 1975-7844	189 216	4705	9. Ben Peays, 1996-99	140	204	-6	14.6	19
9. Sean Norris, 2006-present*43	392 246	4638	10. Chris Fossum, 2004-07*	111	198	2	17.9	13
10. Josh Anderson, 1999-02*37	765 -43	3722						
11. Ben Furman, 1985-8837		3560	Scoring Leaders	TD 2	KP-1	XP-2	FG	Pts.
12. Pedro Arruza, 1992-950	3179	3179	<ol> <li>Mark Loeffler, 1993-96*</li> </ol>	46 (	)	5	0	286
13. Garrett Granberg, 2001-04*85	5 2963	3048	2. Chuck Schoenherr, 1946-49	45 <i>′</i>	1	0	0	271
14. Steve Holland, 1986-890	2713	2713	<ol><li>Andrew Day, 2002-05*</li></ol>	0 1	166	0	32	262
15. Brian Pastermack, 1997-20000	2494	2494	<ol><li>Tim Ellingsen, 2005-08*</li></ol>	0 1	159	0	30	249
16. Dane Shaw, 1993-960	2400	2400	<ol><li>Brad Musso, 2001-04*</li></ol>	39 (	)	1	0	236
17. Chuck Schoenherr, 1946-490	2348	2348	<ol><li>Pedro Arruza, 1992-95</li></ol>	38 (	)	3	0	234
18. Steve Andrews, 1974-7722	281 -22	2259	7. Garrett Granberg, 2001-04*		)	0	0	204
19. Eugene Campbell, 1973-760	2241	2241	8. Dan Branda, 1957-60		25	8	1	200
20. Dan Price, 2000-2003*0	2207	2207	9. Dane Shaw, 1993-96*		)	3	0	198
21. Bill Scholl, 1965-680	2107	2107	10. Dave Burnham, 1952-55	30 2	2	0	0	182

<sup>\*</sup> Includes NCAA playoff statistics.

### WHEATON COLLEGE FOOTBALL RECORD HOLDERS - HALF AND SINGLE GAME

<b>Total Offense Yards</b> 503, Tim Hardy
vs. Illinois Wesleyan, 10/24/98
Rushing Attempts40, Bill Scholl
vs. Valparaiso, 11/16/68
Rushing Yards, Half287, Pedro
Arruza vs. North Central, 10/30/93
Rushing Yards, Game313, Pedro
Arruza vs. North Central, 10/30/93
Yards Per Rushing Att 19.1, George
MacKenzie (10-191) vs. Millikin, 11/9/57
Rushing Touchdowns, Game 5
Chuck Schoenherr vs.
Lake Forest, 11/22/47
Longest Touchdown Run, Game 94
George MacKenzie vs. Elmhurst, 9/26/56
Pass Attempts75, Keith Bishop
vs. Millikin, 9/14/85
Completions42, Keith Bishop
vs. Millikin, 9/14/85
Passing Yards 506, Keith Bishop
vs. Millikin, 11/12/83
, 17 12/00

Touchdown Passes6, Keith Bishop
vs. Carroll, 10/15/83
vs. North Park, 10/12/85
Completion Pct. (10+ att.) .944 (17-18),
Sean Norris vs. North Park, 10/4/08
Consecutive Completions 16,
Keith Bishop vs. Elmhurst, 10/1/83
Most Interceptions Thrown7
Dave McCarrell, vs. Wabash, 10/23/83
Longest Touchdown Pass98,
vs. North Central, 9/21/85,
Keith Bishop to David Lauber
Touchdowns, Game
Schoenherr vs. Lake Forest, 11/22/47
Points 30 (5 TD), Chuck Schoenherr
vs. Lake Forest, 11/22/47
Receptions 16,
Colin Sinclair vs. Carthage 10/30/04,
Mark Loeffler vs.Mount Union, 11/25/95,
Pete Bylsma vs. Millikin, 10/19/74
Receiving Yards245, Mark Loeffler vs.
Mount Union, 11/25/95 (NCAA playoff)

Yards Per Reception 58.3,
Steve Thonn (175 yards; 3 rec.)
vs. North Park, 10/9/82
Touchdown Receptions4,
Mark Loeffler vs. North Park, 11/2/96
Longest Interception Return, Game
98, John Peays vs. N. Central, 10/3/98
Interceptions 3
Brian Aycock vs. Carroll, 11/5/88
Jon Tuin vs. Millikin, 11/13/82
Jim Bowen vs. Carthage, 10/11/75
Larry Elzinga vs. Millikin, 10/6/73
Rick Havens vs. Alma, 11/5/66
Ed Davies vs. Navy Pier, 11/15/52
Punts14, Greg Holmgren
vs. Washington Univ. (Mo.), 10/6/79
Punt Yards530, Greg Holmgren
vs. Washington Univ. (Mo.), 10/6/79

(Half and Single Game Records continued on page 37)

## WHEATON COLLEGE SEASON AND CAREER RECORDS

HALF AND SINGLE GAME RECORDS CONTINUED
Longest Punt74, Greg Holmgren
vs. North Central, 11/3/79
Punt Avg. (5+ min.) 50.5, John White
vs. Carroll, 9/20/69 (303 yards; 6 punts) <b>PAT</b> 9 (9-10), Chris Baughman vs.
Dale Oxley vs. Huntington, 11/12/49
Field Goals
<b>Field Goals</b>
Longest Field Goal 51, Bob Unruh (2)
vs. Millikin, 10/22/77; 51, Bob Unruh vs.
Augustana, 11/11/78; 51, Gene Mills vs. North Park, 10/17/87
Field Goal Attempts
Bob Unruh vs. Millikin, 10/22/77
Kickoff Returns7,
Kickoff Return Yards
Brian Lazear vs. Illinois Wesleyan(4 returns), 9/21/91
Yards Per Kickoff Return
Yards Per Kickoff Return 61.5,
(123; 2 ret.), 11/13/79
Longest Kickoff Return100,
Jon Tuin vs. Augustana, 9/20/80  Punt Returns7, Chaz Black vs.
Punt Return Yards 157, Ed Davies
vs. Illinois College, 10/11/52
Longest Punt Return 94,
lool Dotwillor vo. DoDouw. 0/16/67
Joel Detwiler vs. DePauw, 9/16/67
SINGLE SEASON RECORDS
SINGLE SEASON RECORDS Total Offense Yards (Over 2500)
SINGLE SEASON RECORDS Total Offense Yards (Over 2500)
SINGLE SEASON RECORDS Total Offense Yards (Over 2500)
SINGLE SEASON RECORDS Total Offense Yards (Over 2500)
SINGLE SEASON RECORDS Total Offense Yards (Over 2500)
SINGLE SEASON RECORDS Total Offense Yards (Over 2500)
SINGLE SEASON RECORDS Total Offense Yards (Over 2500)
SINGLE SEASON RECORDS Total Offense Yards (Over 2500)
SINGLE SEASON RECORDS  Total Offense Yards (Over 2500)
SINGLE SEASON RECORDS Total Offense Yards (Over 2500)
SINGLE SEASON RECORDS           Total Offense Yards (Over 2500)
SINGLE SEASON RECORDS Total Offense Yards (Over 2500)
SINGLE SEASON RECORDS Total Offense Yards (Over 2500)
SINGLE SEASON RECORDS Total Offense Yards (Over 2500)
SINGLE SEASON RECORDS Total Offense Yards (Over 2500)
SINGLE SEASON RECORDS Total Offense Yards (Over 2500)
SINGLE SEASON RECORDS Total Offense Yards (Over 2500)
SINGLE SEASON RECORDS Total Offense Yards (Over 2500)
SINGLE SEASON RECORDS Total Offense Yards (Over 2500)
SINGLE SEASON RECORDS           Total Offense Yards (Over 2500)
SINGLE SEASON RECORDS           Total Offense Yards (Over 2500)
SINGLE SEASON RECORDS           Total Offense Yards (Over 2500)
SINGLE SEASON RECORDS           Total Offense Yards (Over 2500)
SINGLE SEASON RECORDS           Total Offense Yards (Over 2500)
SINGLE SEASON RECORDS           Total Offense Yards (Over 2500)

COLLEGE CERCOIT AIRD CARLES
MORE SINGLE SEASON RECORDS
Completions 262, Keith Bishop, 1985
Touchdown Passes Thrown
32, Sean Norris, 2008* (14 GP);
30, Jeff Brown, 1995* (11 GP)
Descine Verde (Over 2500 verde)
Passing Yards (Over 2500 yards)
3267, Keith Bishop, 1983 (9 GP)
3247, Jeff Brown, 1995 (11 GP)*
3137, Sean Norris, 2008, (14 GP)*
3102, Chad Bradley, 2003 (13 GP)*
2968, Keith Bishop, 1984 (9 GP)
2761, Jeremy Chupp, 2004 (10 GP)*
Completion Pct. (150+ attempts)
Completion PCL (190+ attempts)
631, Jeremy Chupp, (214-339), 2004*
629, Keith Bishop, (236-375), 1983
Fewest Interceptions 2, Tim Tully, 1991
Touchdowns19,
10uciiuowiis
Chuck Schoenherr, 1947,
and Alex Pokorny, 2008*
Points 115, Chuck Schoenherr, 1947
Field Goals
<b>Field Goals</b> 14, 13 Tim Ellingsen, 2008 (14-20)*
Field Goal Attempts22,
Bob Unruh, (10-22), 1978
PAT's
58, Tim Ellingsen, (58-64), 2008*
Receptions98, Brad Musso, 2004*
87, Jim Jorden, 1985
Receiving Yards
1428, Alex Pokorny, 2008 (14 GP)*
1420, Alex Fukully, 2000 (14 GF)
1338, Brad Musso, 2003 (13 GP)*
Yards per reception (30+ rec.) 22.8
(708 yds; 31 rec.), Steve Thonn, 1982
Touchdown Receptions 19,
Alex Pokorny, 2008*
Quarterback Sacks 17-1/2
David Hoover, 1995
Andy Studebaker, 2006
<b>Punts</b> 66, Greg Holmgren, 1979 <b>Punt Yards</b> 2407, Bob Unruh, 1978
Punt Varde 2407 Deb Unruh 1079
Punt fards2407, Bob Unituil, 1976
<b>Punt Avg.</b> 39.5, Bob Unruh, 1978
(61-2407)
Kickoff Returns
38, Muhammad Weusi, 2003*
21, Jeremy Amos, 2000
Z1, Jeremy Amos, 2000
Kickoff Return Yards
828, Muhammad Weusi, 2003*
488, Jeremy Amos, 2000
Yards Per Kickoff Ret (10+ ret.) 33.7
Drian Lazor (227: 10 ret.) 1001
Brian Lazear (337; 10 ret.), 1991
Most Kickoff Returns for TD2,
Brian Lazear, 1991
Punt Returns31, Brad Musso, 2003*
Most Punt Returns for TD2
Brian Lazear, 1993
Brad Musso, 2003*
Pete Ittersagen, 2007* and 2008*
Punt Return Yards
464 Pete Ittersagen 2008 (25 returns)*
.464, Pete Ittersagen, 2008 (25 returns)*
451, Brad Musso, 2003 (31 returns)*
451, Brad Musso, 2003 (31 returns)* Yards Per Punt Return (10+ ret.) 20.2
451, Brad Musso, 2003 (31 returns)*

RECORDS
CAREER RECORDS
Rushing Attempts 645,
Pedro Arruza, 1992-95
Yards Per Rush (200 att. min.) 6.6, Dick Fikejs (235-1541), 1947-50
Rushing Touchdowns 45.
Chuck Schoenherr, 1946-49
<b>Pass Attempts</b>
Pass Completions
Keith Bishop, 1983-85
<b>Touchdown Passes</b>
Completion Pct. (300+ att.)
Chad Bradley, (401-659), 2000-03*
Touchdowns
46, Mark Loeffler, 1993-96*
45, Chuck Schoenherr, 1946-49 Pass Receptions
255. Brad Musso. 2001-04*
232, Mark Loeffler, 1993-96*;
225, Jim Jorden, 1982-85 Consecutive Games with Pass Rec.
38, Brad Musso, 2001-04
Yards per Catch, career (90+ rec.)
20.1, Bart Moseman (2920 yards;
145 receptions), 1989-92 <b>TD Receptions</b> 46,
Mark Loeffler, 1993-96*
All Purpose Yards5332.
Brad Musso, 2001-04* (11 rush, 4287
rec., 923 punt return, 111 kick return)
(2400 rush; 249 rec.; 381 punt return;
1153 KO return)
Interceptions25, Ed Davies, 1950-53 Tackles 435, Chip Parrish, 1993-96*
Quarterback Sacks
<b>PAT's</b>
Field Goals32, Andrew Day, 2002-05*
Most Touchdown Returns9.
Pete Ittersagen, 2005-08*
(5 punt, 3 interception, 1 kickoff)  Most Punt Return Yards
<b>~</b> .

<sup>\*</sup> Includes NCAA playoff statistics

# WHEATON COLLEGE FOOTBALL TEAM RECORDS (\* INCLUDES NCAA PLAYOFF STATS)

DUCUMO	Largest Margin of Victory	FUMBLES
RUSHING	Largest Margin of Victory	FUMBLES
Attempts, Game		Fumbles, Game
	75 vs. Elmhurst (78-3), 1955	
Yards, Game543		Fumbles, Season46 in 1992 Fumbles Lost, Game49
vs. North Park, 11/2/91	FIRST DOWNS	9, vs. Heidelberg, 11/4/50
Yards, Season2800 in 1991	Total First Downs, Game	Fumbles Lost, Season25 in 1992
Yards Per Rush, Game	38 vs. North Park, 11/9/02	Opponent Fumbles, Game
vs. Elmhurst, 10/14/50	Total First Downs, Season331,	11, vs. North Central, 10/30/76
Rushing Touchdowns, Game	2004 (12 GP)*	Opponent Fumbles, Season
10 vs. Elmhurst, 10/11/58	First Downs, Rushing	38 in 1979
Rushing Touchdowns, Season		Opponent Fumbles Recovered, Game
47 in 2002*	<b>First Downs, Pass</b> 25 vs. Carroll,10/19/85	6 vs. North Central, 10/30/76
Longest Touchdown run	First Downs, Penalty	Opponent Fumbles Recovered,
94 vs. Elmhurst, 9/26/56	5 vs. Millikin,11/13/82; 5 vs. Millikin,	<b>Season</b> 22 in 1988
PASSING/RECEIVING	9/15/84; 5 vs. North Central, 9/21/85	KICKOFF AND PUNT RETURNS
Attempts, Game75 vs. Augustana,	By Rushing, Season165, 2002*	Kickoff Return Yards, Game
	By Passing, Season 170, 1985	210 vs. Elmhurst, 9/27/80
Attempts, Season486 in 1985	By Penalty, Season22, 1985	Kickoff Return Yards, Season
Completions, Game42	KIOKINO	1195 in 2008*
vs. Millikin, 9/14/85	KICKING	Yards Per Kickoff Return, Game
Completions, Season278 in 1985	Punts, Game14 vs. Washington Univ.	(3+ returns) 40.3 vs. North Central
Yards, Game 530 vs. Carroll, 10/19/85	(Mo.), 10/6/79	(161; 4 returns), 10/31/53
Yards, Season3424 in 1983	Punts, Season	Yards per Kickoff Return, Season
Completion Pct., Game (10+ att.)	Washington Univ. (Mo), 10/6/79	(15+ ret.)
807 vs. North Park (21-26), 10/4/08	Punt Yards, Season 2814, 1979	Longest Kickoff Return(699; 32 returns)
Completion Pct., Season (150+ attempts) 	Punt Avg., Season 39.5, 1978	100, vs. Augustana, 9/20/80
Touchdown Passes, Game	(61-2407)	Punt Return Yards, Game
vs. North Park, 11/9/96;	Yards Per Punt, Game (5+ punts)	192 vs. Illinois College, 10/11/52
vs. Carroll,10/15/83;	50.5 vs. Carroll (303 yards/6 punts), 9/20/69	Punt return yards, Season
vs. North Park, 10/12/85;	<b>PATs, Game</b> 9 vs. Anderson, 9/19/98	
vs. Carroll, 10/19/85		Yards per punt return, Game (5+ ret.)
Touchdown Passes, Season	PATs, Season 61 (61-67), 2008*	Yards per punt return, Season
Passes Had Intercepted, Game	Field Goals, Game5 vs. Millikin,	(15+ ret.) 22.5 in 1951 (382 in 17)
7 vs. Wabash, 10/23/83		\\\\\\\\\\\\\\\\\\\\\\\\\\\\\\\\\\\\\\
Had Intercepted, Season27 in 1977	Field Goals, Season . 14, 2008* (14-20)	WINNING STREAKS
Fewest Had Intercepted, Season	Longest Field Goal 51 vs. Millikin (2), 10/22/77; 51 vs. Augustana, 11/11/78;	13 games
2 in 1991	51 vs. North Park, 10/17/87	12 games2003 11 games1994-95
Most Opponent Passes Intercepted,	Field Goals Att., Game6 vs. Millikin,	11 games
Game	10/22/77	10 games
Most Opponent Passes Intercepted, Season21 in 1950, 1952	Field Goal Att., Season	10 games1956-57
21 11 1000, 1002		Longest Home Winning Streak 25,
SCORING	DENIA! TIES	9/16/61 to 9/19/64, and
Touchdowns, Game12 vs. Elmhurst,	PENALTIES 10.005	11/27/01 to 10/29/05
10/11/58	Penalties/Yards, Game19-205	Regular Season Win Streak26
Touchdowns, Season	vs. Elmhurst, 10/11/58 <b>Penalties, Season</b> 83 in 2008*	9/21/02 to 10/30/04
70 in 2002* (12 GP);	Penalty Yards, Season 794 in 2008*	LONGEST UNBEATEN STREAKS
		13 games 1957-58 (13-0-0)
Points, Game (75+ Points)	TOTAL OFFENSE	12 games2003 (12-0-0)
	Yards, Game708 vs. Wittenberg,	12 games
	11/18/95 (NCAA first-round playoff);	11 games1994-95 (11-0-0) 11 games1961-62 (11-0-0)
75 vs. Huntington, 1949 (75-7)	688 vs. Millikin,	10 games2002 (10-0-0)
Most Points Allowed, Game		10 games 1956-57 (10-0-0)
114 by DeKalb-Normal, 1912 (7-114)	Yards, Season 5926, 2003* (13 GP)	LONGEST LOSING STREAKS
94 by North Central, 1914 (0-94)	5839, 2002* (12 GP) Yards Per Game, Season .490.9, 1995*	10 games
Points, Season505 in 2008* (14 GP)	(5400 yards in 11 games)	(last 8 in 1965; first two in 1966)
496 in 2002* (12 GP) 465 in 2004* (12 GP)	(5.55 Jai 25 III 11 gaille0)	9 games1925-26
		8 games
		8 games1971-72

# WHEATON COLLEGE FOOTBALL SCORES, 1900-2008

10	1901-11. 1913. 1918 no teams   More 1925   1936 (3-2-2)   More 1925   1956 (7-1, 7-0 CCl; 1st)												
19	01-11, 1913, 1918 no teams 1900 (0-2)	20	North Western	0	19	Adrian	0	26	Loras (Iowa)	0	6	1956 (7-1, 7-0 CCI; 1st) No. Illinois Teachers	7
wc	Opponent Score	0	Lincoln	6	6	Eastern Illinois Teachers	0	25	*Carthage	0	73	*Elmhurst	0
0	Batavia HS 10	0	Elmhurst No. Illinois Teachers	12 6	0	North Central No. Illinois Teachers	0 19		1947 (7-1-1, 4-1 CCI; 2nd)		33 <b>41</b>	*Augustana *Lake Forest	12 <b>12</b>
0	North Western 32 (now North Central College)	6	Western Ilinois Teacher	14	0	Whitewater Teachers	19	13 <b>49</b>	Kalamazoo Illinois Wesleyan	13 <b>13</b>	14	*Illinois Wesleyan	6
	1912 (0-1)		1926 (0-6-1)		12	Elmhurst	0	32	*Carthage	7	52	*North Central  *Carroll	7
7	No. Illinois Normal 114	0	Monmouth	55	13	Eureka	13	38	*Elmhurst	0	21 27	*Millikin	14 0
	1914 (1-6)	0	North Western Fort Sheridan	10 <b>27</b>	7	1937 (3-5) Eastern Illinois Teachers	6	<b>52</b>	Great Lakes Navy *North Central	<b>0</b> 7		1957 (8-1, 6-1 CCI; 1st tie)	
3	No. Illinois Normal 7	0	Valparaiso	15	6	Whitewater Teachers	14	13	Valparaiso	6	25	Northern Illinois	7
0 <b>0</b>	North Western 94 Lovola (Illinois) 19	0	Chicago YMCA	45	7	North Central	12	44	*Illinois College	0	70	*Elmhurst	0
3	Loyola (Illinois) 19 No. Illinois Normal 21	0 2	Mount Morris Western III. Teachers	0 26	0 7	No. Illinois Teachers Elmhurst	7 6	34	*Lake Forest	19	<b>44</b> 12	*Augustana *Lake Forest	<b>6</b> 20
0	Aurora College 21	-	1927 (2-4-1)		0	Illinois College	6	27	1948 (6-2, 4-1 CCI; 2nd tie) Kalamazoo College	20	19	Kentucky State	13
<b>9</b> 13	Aurora College 0 Lewis Inst. (now IIT) 39	13	Aurora College	0	21	Millikin College	0 39	6	*Illinois Wesleyan	20	9 <b>19</b>	*North Central	6
13		12	Elmhurst	12	13	Carroll (Wis.)	39	26	*Millikin	0	47	*Carroll *Millikin	0 6
19	1915 (5-2) Lane Jr. College 6	7 6	Chicago YMCA North Central	34 <b>26</b>	13	1938 (3-3) Elmhurst	7	42 <b>34</b>	*Elmhurst Lake Forest	14 <b>26</b>	66	*Illinois Wesleyan	7
37	No. Illinois Normal 3	0	Valparaiso	19	7	North Central	6	14	*North Central	0		1958 (8-0,7-0 CCI; 1st)	
27 <b>42</b>	Lewis Institute 12 Crane Jr. College 0	6 <b>14</b>	Mount Morris	9 <b>7</b>	7 7	No. Illinois Teachers Carroll	18 28	<b>7</b> 13	Valparaiso	<b>14</b> 0	40 48	Northern Illinois *Lake Forest	20 0
0	Joliet JC (forfeit) 0	14	American College of PE	′	19	Millikin	4	13	*Augustana	U	67	*Augustana	12
0	No. Illinois Normal 41	31	<b>1928 (3-4-1)</b> Aurora College	0	0	Illinois College	13	12	1949 (8-2, 5-0 CCI;1st tie) Aurora Clipper	6	90	*Elmhurst	6
0	North Western 66	0	Elmhurst	19		1939 (2-4-2)		18	Carthage	0	26 16	*Millikin *Carroll	0 12
0	1916 (1-5) No. Illinois Normal 7	0	Eureka North Central	12 25	0 <b>14</b>	St. Norbert (Wis.)	33 <b>7</b>	66 12	*Elmhurst	0 7	33	*North Central	6
19	Lewis Institute 6	19	Notre Dame JV	13	13	Western III. Teachers North Central	20	19	*Illinois Wesleyan *Lake Forest	7	37	*Valparaiso	14
0	Chicago YMCA 20	0	Chicago YMCA	12	13	Central (Iowa)	18	13	*North Central	0		1959 (6-1-2, 6-0-1 CCI; 1st tie)	
0 6	DePaul 6 North Western 46	15 0	American College of PE No. Illinois Teachers	6	<b>0</b> 7	Illinois College Carroll	<b>0</b> 26	13 <b>75</b>	Valparaiso Huntington (Ind.)	21 <b>7</b>	8 0	Northern Illinois Central State (Ohio)	35 <b>0</b>
0	No. Illinois Normal	"		U	13	Elmhurst	7	26	*Millikin	19	83	*Elmhurst	0
	1917 (2-4)	31	1929 (2-6-1) Crane Junior College	6		1940 (1-6-1)		0	Western Illinois Teachers	13	19	*Millikin	0
6	Lake Forest 21	7	Eureka	13	14	St. Norbert	33		1950 (7-2, 5-0 CCI;1st)		33 7	*Carroll *North Central	<b>27</b> 7
0 <b>7</b>	St. Viator 19 Lewis Institute 0	7	Aurora College North Central	12	<b>14</b> 13	Western III. Teachers	<b>7</b> 20	<b>14</b> 40	Kalamazoo *Corthogo	<b>13</b> 13	44	*IIIIinois Wesleyan	ó
7	Chicago YMCA 6	0 7	Mount Morris	45 6	13	North Central Central (Iowa)	19	28	*Carthage Findlay (Ohio)	0	14	*Lake Forest	7
0	North Western 64	0	Elmhurst	31	6	No. Illinois Teachers	13	73	*Elmhurst	7	33	*Augustana	13
14	DePaul 0	0	Chicago YMCA No. Illinois Teachers	20 20	<b>12</b> 14	Carroll Iowa Wesleyan	31 19	<b>19</b> 49	*Lake Forest *North Central	<b>7</b> 14	30	<b>1960 (4-4-1)</b> Valparaiso	7
3	1919 (2-3) North Western 6	6	Augustana	6	0	Elmhurst	0	0	Heidelberg (Ohio)	29	8	Northern Illinois	21
6	Lake Forest 19		1930 (2-6)			1941 (3-5-2)		9	Valparaiso	14	6	Central State	19
0	St. Viator 8	6	Monmouth `	32	13	Concordia Teachers	31	19	*Illinois College	7	<b>20</b> 24	St. Joseph's Bradley	13 22
<b>7</b> 26	Chicago YMCA 6 Mount Morris 0	0	Crane Junior College	13 35	0 <b>0</b>	Western III. Teachers	9 <b>21</b>	30	1951 (6-2, 3-1 CCI;2nd)	7	6	North Central	7
20		0	No. Illinois Junior College Mount Morris	39	0	Lake Forest North Central	13	12	Kalamazoo *Millikin	13	19	Augustana	19
16	<b>1920 (4-3)</b> No. Illinois Normal 14	25	Aurora College	6	13	No. Illinois Teachers	13	21	Illinois-Chicago	6	34 <b>18</b>	Carroll lowa Teachers	19 <b>21</b>
0	Mil. School of Engineer. 39	0 <b>39</b>	North Central  American College of PE	26 <b>0</b>	<b>0</b> 0	Illinois College Elmhurst	<b>24</b> 0	66 20	*Carthage *Lake Forest	9	''	1961 (8-0)	21
0 <b>0</b>	Lake Forest 16 Chicago Technical 0	14	Valparaiso	19	0	Carroll	27	26	*North Central	7	35	Valparaiso	13
7	Chicago YMCA 14		1931 (3-5)		13	Eureka	7	18	Michigan M&T	0	7	Northern Illinois	2
16	No. Illinois Normal 7	0	Crane Junior College	7	27	North Park	13	6	Valparaiso	20	20 57	Hope (Michigan) Wayne State (Mich.)	0
26	Mount Morris 0	2 <b>20</b>	Mount Morris  American College of PE	20 <b>0</b>	0	1942 (5-3-1) Concordia Teachers	0	21	1952 (7-1, 4-1 CCI; 3rd) Kalamazoo	19	29	Bradley	8
16	1921 (6-2) College AEF Veterans 0	34	Wartburg	30	21	Mission House	0	47	*Augustana	6	20	North Central	7
40	Elmhurst 6	7	North Central	26	3	Lake Forest	31	48	*Illinois College	0	22 <b>27</b>	Washington (Mo.) Carroll	0 <b>7</b>
5	Crane Junior College 0	0	Valparaiso No. Illinois Teachers	<b>39</b> 20	0 <b>13</b>	North Central Northwestern (Wis.)	14 <b>6</b>	32 7	*Illinois Wesleyan *Lake Forest	6 17		1962 (5-4)	'
0	Lake Forest 28 Chicago YMCA 56	18	Aurora College	0	32	Elmhurst	0	21	*North Central	0	33	Illinois Wesleyan	14
7	Mount Morris 6		1932 (4-3)		6	Illinois College	28	19	Valparaiso	7	31	Норе	0
20	Elmhurst 0	30	American College of PE	0	40 34	Concordia Teachers Eureka	0	41	Illinois Chicago	6	34 14	Wayne State Bradley	<b>14</b> 42
10	No. Illinois Normal 7	6	North Central Elmhurst	7 0	34	1943 (3-0-3)	٠	33	1953 (8-1, 4-0 CCI; 1st) Kalamazoo	0	28	Washington (Mo.)	0
0	1922 (2-5) Illinois Wesleyan 24	58	Aurora	6	12	Concordia Teachers	6	29	Michigan M&T	0	17	Wabash	20
19	Crane Junior College 0	6	Lake Forest	7	0	No. Illinois Teachers	0	14	Western III. Teachers	13	7 37	St. Joseph's (Ind.) North Central	25 13
36	Elmhurst 6	0 32	No. Illinois Teachers Crane Junior College	6 0	<b>28</b> 19	Wilson Junior College Elmhurst	<b>0</b> 19	<b>33</b> 23	*Elmhurst *Lake Forest	<b>0</b> 13	21	Valparaiso	28
0 <b>0</b>	North Western 19 Mount Morris 19	32	1933 (2-2-3)	٠	20	No. Illinois Teachers	13	53	*North Central	20		1963 (8-1)	
Ö	Chicago YMCA 31	0	Northwestern JV	0	6	Elmhurst	6	0	Valparaiso	32	14 19	Albion (Mich.) Hope	7 15
0	No. Illinois Teachers 37	0	Lake Forest	7		1944 (5-1)		33 <b>53</b>	*Millikin Illinois-Chicago	6 <b>0</b>	17	Findlay	6
	1923 (2-3-2)	12 6	Aurora Elmhurst	0 6	14 <b>20</b>	Concordia Teachers North Central	0 <b>0</b>	33	1954 (6-2, 5-1 CCI; 3rd)	٠	27	Bradley	22
<b>0</b> 0	Crane Junior College 0 Chicago YMCA 19	0	North Central	0	26	Concordia Teachers	0	13	No. Illinois Teachers	8	6 7	Washington (Mo.) Wabash	24 3
6	St. Procopius 0	15	Eureka	0	14	Elmhurst	7	46	*Augustana	6	35	St. Joseph's (Ind.)	6
0	North Western 7	0	No. Illinois Teachers	25	13 6	Elmhurst No. Illinois Teachers	0 19	<b>27</b> 7	*Millikin *Illinois Wesleyan	<b>6</b> 9	13 <b>41</b>	North Central Valparaiso	7 13
0 13	Mount Morris 14 Elmhurst 6	13	1934 (1-5-1) Milwaukee Teachers	12	U	1945 (3-4)	19	27	*Lake Forest	6	"'	1964 (2-7)	13
7	No. Illinois Teachers 7	0	Millikin College	41	0	Western III. Teachers	18	2	*North Central	0	7	Albion (Mich.)	12
	1924 (4-3)	0	North Central	53	0	No. Illinois Teachers	7	29 34	Valparaiso *Elmhurst	34 0	8	Hope College	0
wc	Opponent Score	6	No. Illinois Teachers	7	38	Concordia Teachers	0	34		U	12 0	Findlay Kentucky State	59 40
0	Augustana 3	0	Elmhurst Eureka	7 0	31 <b>7</b>	Elmhurst College Loras (Iowa)	12 <b>39</b>	12	1955 (6-0-1, 5-0-1 CCI; 1st) No. Illinois Teachers	0	0	Parsons	42
<b>7</b> 13	Chicago YMCA 10 North Western 6	ŏ	Northwestern JV	12	14	North Central	16	78	*Elmhurst	3	6 23	Bradley Washington (Mo.)	34 14
10	Mount Morris 2		1935 (1-5-1)		55	Concordia Teachers	0	<b>26</b> 0	*Augustana *Lake Forest	<b>0</b> 0	7	Valparaiso	21
16 60	Lincoln (Illinois) 12 Concordia Teachers (III.) 0	9	South Side JC	0	21	1946 (6-2, 3-1 CCI; 2nd tie)	6	14	*Illinois Wesleyan	0	0	North Central	13
60 14	No. Illinois Teachers 33	6	Adrian College Milwaukee Teachers	<b>7</b> 18	31 <b>6</b>	Concordia Teachers Western III. Teachers	6 <b>0</b>	12	*North Central	7		CONTINUED ON PAGE 40	
	1925 (1-7)	0	North Central	16	0	No. Illinois Teachers	20	13 <b>32</b>	Valparaiso *Millikin	27 <b>13</b>			
0	Chicago YMCA 24	0	Elmhurst Whitewater Teachers	0 <b>20</b>	27 <b>31</b>	*Elmhurst	0 <b>0</b>	32	MINIKIII	13			
0	Augustana 21 Mount Morris 7	<b>13</b> 13	No. Illinois Teachers	20	0	*Lake Forest *North Central	7						
6	WOULD WOULD /	12	Eureka	ο '		9 THUNDER FOOTBALL		, 			'		
				•	_00	S I HOWDER FOUIBALL	- + I						

# WHEATON COLLEGE FOOTBALL SCORES, 1900-2008

				11 4074										
21	1965 (1-8) Albion (Mich.)	14	19	More 1974 *Augustana	34	20	1984 (6-3, 5-3 CCIW; 3rd tie) *Millikin	25	44	1993 (7-2, 6-1 CCIW; 2nd) Lake Forest	7		2002 (10-2, 7-0 CCIW; 1st) NCAA Division III playoffs	
0	Hope	7	58	*Elmhurst	18	35	*North Central	0	8	University of Dayton	31	16	Alma	23
12	Kentucky State	25	14	*North Park	15	14	*Augustana	45	20	*Millikin	13	49	Rose-Hulman	0
20	Wabash	46		1975 (5-4, 5-3 CCIW; 2nd tie)		7	*Elmhurst	6	13	*Illinois Wesleyan	9	49	Hope	30
0	Washington (Mo.)	35	34	*Carroll	21	35	*North Park	13	48	*Carthage	13	62	*Elmhurst	7
0	Illinois Wesleyan	33	9	Hope	30	48	*Carroll	2	41	*North Park	7	39	*Millikin	20
<b>7</b> 0	Parsons (Iowa) Bradley	<b>52</b> 50	15	*Illinois Wesleyan	16	<b>35</b> 10	Illinois Benedictine *Illinois Wesleyan	<b>20</b> 34	56 49	*North Central *Elmhurst	12 32	<b>36</b> 35	*Carthage *Illinois Wesleyan	<b>6</b> 21
13	Valparaiso	35	32	*Carthage	13	14	*Carthage	13	6	*Augustana	14	41	*North Central	7
	•	00	2	*Millikin	3		1985 (6-3, 6-2 CCIW; 2nd tie)			=		68	*North Park	12
13	1966 (5-4) Albion (Mich.)	21	23 <b>37</b>	*North Central *Augustana	19 <b>35</b>	15	*Millikin	23	24	1994 (7-2, 5-2 CCIW; 3rd tie) Hope	21	38	*Augustana	14
14	Hope	18	20	*Elmhurst	28	29	*North Central	21	33	Aurora	7	42	\$Alma	14
29	Millikin	0	42	*North Park	7	14	*Augustana	26	40	*Carthage	0	21	\$Mount Union	42
20	Wabash	14				49	*Elmhurst	15	17	*Illinois Wesleyan	27		2003 (12-1, 7-0 CCIW; 1st)	
33	Wilmington	7	41	1976 (6-3, 5-3 CCIW; 3rd tie) *North Park	0	47	*North Park	22	49	*Millikin	23		NCAA Division III playoffs	
18	Illinois Wesleyan	20	14	*Carroll	17	52	*Carroll	12	56	*North Park	6	35	Alma	24
25	Alma (Mich.) Valparaiso	6	33	Washington (Mo.)	7	21	Illinois Benedictine	28	39	*North Central	10	49	Rose-Hulman	0
20 13	North Central	14 16	7	*Illinois Wesleyan	21	<b>30</b> 14	*Illinois Wesleyan *Carthage	<b>29</b> 7	21 <b>40</b>	*Augustana *Elmhurst	26 <b>19</b>	<b>43</b> 23	Hope *Elmhurst	<b>26</b> 19
13		10	62	Carthage*	13	14	· ·	,	40		13	43	*Millikin	29
44	1967 (7-2)	24	47	*Millikin	36 <b>22</b>	40	1986 (7-2, 6-2 CCIW; 2nd tie)	3		1995 (10-1, 7-0 CCIW; 1st)		63	*Carthage	14
<b>14</b> 20	<b>DePauw</b> Carthage	<b>24</b> 0	32 7	*North Central *Augustana	26	10 38	Northeastern Illinois *Carthage	30	48	NCAA Division III playoffs Hope	7	26	*Illinois Wesleyan	17
12	Hope	0	36	*Elmhurst	6	0	*Millikin	28	28	Aurora	21	37	*North Central	23
34	Wabash	0	"		•	31	*North Central	7	47	*Carthage	7	61	*North Park	12
14	St. Joseph's (Ind.)	7	54	1977 (5-4, 4-4 CCIW; 4th tie) *North Park	8	17	*Augustana	18	42	*Illinois Wesleyan	28	28 <b>55</b>	*Augustana <b>\$Hope</b>	27 <b>45</b>
47	Millikin	0	23	*Carroll	27	17	*Elmhurst	0	42	*Millikin	21	16	\$Baldwin-wallace	12
19	Georgetown (Ky.)	0	31	Hope	13	20	*North Park	0	44	*North Park	10	10	\$Mount Union	56
15 <b>7</b>	North Central Valparaiso	14 <b>21</b>	10	*Illinois Wesleyan	9	<b>33</b>	*Carroll *Illinois Wesleyan	<b>9</b> 12	34 <b>35</b>	*North Central  *Augustana	16 <b>27</b>		2004 (10-2, 6-1 CCIW; 1st tie)	
,	•	21	24	*Carthage	26	33	•	12	42	*Elmhurst	0		NCAA Divsion III playoffs	
	1968 (5-4)	40	22	*Millikin	8		1987 (3-6, 2-6 CCIW; 7th tie)	-	63	\$Wittenberg	41	42	Gustavus Adolphus	21
6 7	DePauw Hope	10 13	20 <b>34</b>	*North Central *Augustana	25 <b>29</b>	28 14	Northeastern Illinois *Carthage	7 21	14	\$Mount Union	40	65	Greenville	6
14	Augustana	13	14	*Elmhurst	20	13	*Millikin	30		1996 (8-1, 6-1 CCIW; 2nd)		45	Hope	28
24	Wabash	19				6	*North Central	10	37	Kalamazoo	21	17	*North Central	7
24	Elmhurst	0	24	1978 (6-3, 5-3 CCIW; 3rd tie) *Elmhurst	27	6	*Augustana	28	21	Aurora	0	45 <b>56</b>	*Millikin *Elmhurst	35 <b>6</b>
7	Bradley	16	40	*North Park	6	14	*Elmhurst	31	16	*Augustana	12	42	*Illinois Wesleyan	25
19	Georgetown	7	20	*Carroll	14	30	*North Park	9	43	*Elmhurst	0	21	*Carthage	39
<b>0</b> 13	Illinois Wesleyan Valparaiso	<b>21</b> 3	35	Washington (Mo.)	7	0 <b>27</b>	*Carroll *Illinois Wesleyan	24 <b>21</b>	41 35	*Millikin *Illinois Wesleyan	0 <b>64</b>	56	*North Park	14
13	•	3	31	*Illinois Wesleyan	14	21	=	21	40	*Carthage	6	39	*Augustana	38
-	1969 (3-6)	40	21	*Carthage	10	07	1988 (7-2, 6-2 CCIW; 3rd tie)	40	55	*North Park	0	31	\$ Mount St. Joseph	7
7 <b>23</b>	Carroll Hope	13 <b>14</b>	10 <b>12</b>	*Millikin *North Central	16 <b>27</b>	27 36	*Illinois Wesleyan *Carthage	10 <b>6</b>	30	*North Central	19	6	\$ Mount Union	27
0	Augustana	28	27	*Augustana	3	7	*Millikin	14		1997 (4-5, 4-3 CCIW; 3rd tie)			2005 (7-3, 4-3 CCIW; 3rd tie)	
23	Georgetown (Ky.)	26	ļ -·	-	Ŭ	31	*North Central	6	20	Kalamazoo	21	23	Gustavus Adolphus	16
23	DePauw	12	14	1979 (1-8, 1-7 CCIW; 8th) *Elmhurst	48	13	*Augustana	30	25	Aurora	32	58 48	Greenville Hope	7 7
19	Bradley	42	7	*North Park	10	26	*Elmhurst	0	16	*Augustana	21	26	*North Central	35
6	Wabash	33	14	*Carroll	20	41	*North Park	8	59	*Elmhurst	20	41	*Millikin	35
20 0	Pillsbury (Minn.) Valparaiso	18 35	10	Washington (Mo.)	14	<b>24</b> 7	*Carroll Olivet Nazarene	<b>16</b> 0	<b>26</b> 39	*Millikin *Illinois Wesleyan	<b>30</b> 29	24	*Elmhurst	7
	•	ან	7	*Illinois Wesleyan	14	′		U	25	*Carthage	14	14	*Illinois Wesleyan	23
	1970 (1-7-1, 1-6-1 CCIW; 8th)		14	*Carthage	7		1989 (6-3, 5-3 CCIW; 4th)	_	33	*North Park	7	30	*Carthage	14
21 20	*Illinois Wesleyan *Carthage	21 35	<b>6</b> 10	*Millikin *North Central	<b>17</b> 34	<b>27</b> 21	*Illinois Wesleyan *Carthage	0	7	*North Central	20	52 <b>7</b>	*North Park	0 <b>28</b>
14	*Millikin	27	10	*Augustana	14	3	*Millikin	14		1998 (6-3, 5-2 CCIW; 2nd tie)		′	*Augustana	20
42	*North Central	12	'	=		28	*North Central	0	28	Washington (Mo.)	31		2006 (10-2, 6-1 CCIW; 1st tie)	_
7	*Augustana	10	15	1980 (2-7, 1-7 CCIW; 9th) *Augustana	20	20	*Augustana	24	69	Anderson (Ind.)	6	29 48	Albion Washington Univ. (Mo.)	7 7
0	*Elmhurst	12	9	*Elmhurst	<b>57</b>	28	*Elmhurst	7	28	*North Central	3	35	Hope	21
22	*North Park	38	33	*North Park	7	42	*North Park	6	38	*Carthage	16	20	*Millikin	7
<b>12</b> 28	Carroll	<b>13</b> 57	0	*Carroll	19	12 <b>28</b>	*Carroll Olivet Nazarene	37 <b>14</b>	54 <b>42</b>	*North Park *Illinois Wesleyan	9 <b>28</b>	31	*North Central	19
20	Valparaiso	31	7	Washington (Mo.)	0	20		14	32	*Millikin	37	14	*Augustana	17
	1971 (1-8, 1-7 CCIW; 8th)		17	*Illinois Wesleyan	20		1990 (4-5, 4-4 CCIW; 5th tie)	40	44	*Elmhurst	6	73	*North Park	26
<b>14</b> 19	*Illinois Wesleyan *Carthage	<b>33</b> 40	<b>12</b> 0	*Carthage *Millikin	<b>59</b>	<b>9</b> 19	Aurora *Illinois Wesleyan	13 34	21	*Augustana	34	<b>34</b> 52	*Elmhurst *Carthage	<b>0</b> 3
19	*Millikin	24	27	*North Central	28	38	*Carthage	13		1999 (7-2, 5-2 CCIW; 2nd tie)		49	*Illinois Wesleyan	14
31	*North Central	16	l -·			7	*Millikin	24	35	Washington (Mo.)	12	42	\$ Mount St. Joseph	28
23	*Augustana	42	7	1981 (2-7, 1-7 CCIW; 9th) *Augustana	17	38	*North Central	7	42	Anderson (Ind.)	3	3	\$ Mount Union	35
0	*Elmhurst	41	7	*Elmhurst	28	7	*Augustana	24	49	*North Central	13		2007 (8-2, 5-2 CCIW; 3rd)	
22	*North Park	23	35	*North Park	13	47	*Elmhurst	21	30	*Carthage	14	28	Albion	10
14 3	*Carroll Valparaiso	36 <b>39</b>	25	*Carroll	35	50 <b>27</b>	*North Park *Carroll	10 <b>43</b>	<b>36</b> 22	*North Park *Illinois Weslevan	<b>15</b> 20	55	Washington Univ. (Mo.)	14
٠	•	00	35	Washington (Mo.)	19			73	23	*Millikin	14	42	Норе	17
6	1972 (1-8, 1-7 CCIW; 8th) *Illinois Wesleyan	49	6	*Illinois Wesleyan	19	27	1991 (7-1-1, 6-1-1 CCIW; 2nd tie)	13	16	*Elmhurst	22	29	*Millikin	7
13	*Carthage	49 <b>42</b>	10 <b>7</b>	*Carthage *Millikin	31 <b>17</b>	24	Aurora University *Illinois Weslevan	13 24	19	*Augustana	31	28 <b>28</b>	*North Central *Augustana	24 <b>24</b>
14	*Millikin	41	13	*North Central	27	45	*Carthage	22		2000 (8-2, 5-2 CCIW; 1st tie)		48	*North Park	12
30	*North Central	12		1982 (2-7, 2-6 CCIW; 7th)		15	*Millikin	17	17	St. Xavier (III.)	9	48	*Elmhurst	7
6	*Augustana	23	22	*North Central	27	36	*North Central	0	17	Wabash	14	27	*Carthage	35
0	Elmhurst*	38	0	*Augustana	37	42	*Augustana	19	14	Hope	26	14	*Illinois Wesleyan	18
27 <b>12</b>	*North Park *Carroll	30 <b>25</b>	21	*Elmhurst	52	55 <b>46</b>	*Elmhurst *North Park	20 <b>0</b>	<b>38</b> 10	*North Central *Millikin	10 35		2008 (11-3, 5-2 CCIW; 2nd)	
20	Valparaiso	24	33	*North Park	12	21	*Carroll	15	29	*Carthage	24	10	Bethel	7
20			34	*Carroll	13	- '		.5	35	*Illinois Wesleyan	21	48	Concordia (Wis.)	3
0	1973 (1-8, 1-7 CCIW; 8th) *Illinois Weslevan	22	36 20	Wabash *Illinois Wesleyan	41 21	29	1992 (6-3, 5-2 CCIW; 3rd) Lake Forest	0	28	*Elmhurst	24	47	Hope *North Park	7
7	*Carthage	13	20 21	*Carthage	26	3	University of Dayton	44	42	*North Park	34	<b>56</b> 26	*North Park *Augustana	28 14
7	*Millikin	37	12	*Millikin	34	21	*Millikin	6	37	*Augustana (2 OT)	30	37	*MIllikin	15
20	*North Central	13	-	1983 (6-3, 5-3 CCIW; 3rd tie)		19	*Illinois Wesleyan	33		2001 (6-4, 5-2 CCIW; 3rd tie)		21	*North Central	44
14	*Augustana	23	34	*North Central	30	28	*Carthage	0	26	St. Xavier (III.)	33	23	*Elmhurst	37
26	*Elmhurst	35	12	*Augustana	47	24	*North Park	0	58	Wabash	33	44	*Illinois Wesleyan	10
27	*North Park	<b>8</b> 27	28	*Elmhurst	35	33 <b>30</b>	*North Central	6	26	Hope *North Central	33	51	*Carthage	24
26 <b>7</b>	*Carroll Valparaiso	27 12	41	*North Park	31	30 15	*Elmhurst *Augustana	<b>6</b> 20	42 <b>17</b>	*North Central  *Millikin	17 <b>26</b>	14 59	\$ Trine \$ Wabash	0 28
	•		41	*Carroll	29			_3	41	*Carthage	14	45	\$ Franklin	28
21	1974 (4-5, 4-4 CCIW; 6th) *Carroll	7	22 16	Wabash *Illinois Wesleyan	17 14				13	*Illinois Wesleyan	31	24	\$ Mount Union	45
21 14	Hope	28	13	*Carthage	14 7				48	*Elmhurst	13		Home games in <b>bold</b> type	
7	*Illinois Wesleyan	21	45	*Millikin	60				35	*North Park	3		*- CCIW games	
20	*Carthage	7							34	*Augustana (2 OT)	32	(	Carroll not in the CCIW after 199	1)
21	*Millikin	34											<ul><li>\$ - NCAA Division III Championships</li></ul>	
20	*North Central	13										_	parampa	
						~~								

#### THE STORY BEHIND THE "LITTLE BRASS BELL" -- WHEATON VERSUS NORTH CENTRAL

Wheaton's October 24, 2009 football game against North Central will be the 90th meeting between the two schools dating back to 1900. Wheaton leads the overall series with a 51-36-3 all-time record. Since the introduction of the Little Brass Bell in 1946, Wheaton has won 44 of the 59 games played.

According to Legend, "The Bell" first appeared in New York in the early 1800's. In 1839, a New England family headed westward carrying "The Bell" and settled in DuPage County. "The Bell" became part of the political bickering between Naperville and Wheaton over the location of the DuPage County Courthouse.

In 1857, Wheaton began a campaign to assume the leadership of the county and 10 years later officially gained control. However, the city of Naperville refused to turn over the county records to Wheaton.

At 4 AM one July morning, according to the *DuPage County Guide*, Wheaton struck back with a raid on the Naperville courthouse which netted the records in question. From his home opposite the courthouse, Naperville resident Herom H. Cody awoke to see men carrying off armfuls of documents. Before the Congregational Church bell could sound the alarm, the culprits had fled. The Brass Bell was among the items removed.

At the end of the century, "The Bell" came into the possession of a farmer living between the two cities whose sons both wanted to attend college. It was agreed that the son who won a coin toss could attend North Central, while the other would go to Wheaton.

Shortly afterwards, the father died and in the division of the estate, the brother attending North Central inherited the "Little Brass Bell." So "The Bell" left the political arena to enter the world of campus loyalties.

#### WHEATON COLLEGE FOOTBALL TEAM AWARD WINNERS

#### JOHN HENRY AWARD

#### IN MEMORY OF COACH JOHN SWIDER "THOSE WHO ARE WILLING TO DIE WITH THE HAMMER IN THEIR HAND STAY TOUGH ALWAYS" 1988..... Andy McGown 1989...... Don Parrish 1990......Mike Yamamoto 1991.....Jeff Frazier 1992.....Jeff Imperial 1993......Chad Busse 1994..... Jason Noble 1995...... Doug Johnston 1996...... Dane Shaw 1997...... Chris Brown 1998..... James Roberson 1999.....John Peays 2000..... Brian Pastermack 2001......Eliot Thomasma & Jamie Busch 2002...... Kevin Sellers 2003.....Reggie King 2004......Brian Dini & Garrett Granberg 2005.....Luke Bazacas 2006......Brad Thornton 2007..... Jeremy Wenger 2008......Michael Orr

# JAMES PARMALEE MEMORIAL AWARD WHEATON FOOTBALL, 1961-64; Lt. US MARINES KILLED IN ACTION, VIETNAM, 7/13/65

PRESENTED TO THE WHEATON PLAYER MOST RESPECTED FOR HIS DEDICATION, DILIGENCE AND DISCIPLINE

			•		
1965	Ross Anderson	1981	Ron Mazzellan	1994	Matt Stier
1966	Larry New	1982	Dan Stevens	1995	Pedro Arruza
1967	Harry Zinser	1983	Clark Gilbert and	1996	Wes Mooring
1968	Jim Gustafson		Dave Plaep	1997	Gary Lavanchy
1969	Bill Caraher	1984	Fred Didier	1998	Kris McGee
1970	Walt Bate	1985	Scott Bradley	1999	Mitch Clement
1971	Maurice Burnside	1986	Rod Duttweiler	2000	Darryn Wiebe and
1972	Dave Ferwerda	1987	Tom Nussbaum		Brett Wyss
1973	Thomas Bleed		and Curt Trampe	2001	Ryan McCaffrey
1974	Stewart Evans	1988	Andy McGown	2002	Jeff Darnauer
1975	Thomas Lockhart	1989	Don Parrish	2003	Jeff Mumm
1976	Eugene Campbell	1990	Rod Sandberg	2004	Mark Hamstra
1977	Kevin Blusher	1991	Jeff Frazier and	2005	Jeff Grandy
1978	Scott Hall		Steve Nitz	2006	Brad Thornton
1979	Brad Hall	1992	John Hoyman	2007	Dan Falvey
1980	Paul Atwater	1993	Neal Neathery	2008	Shane Woodward

# FRED J. LANGE, JR. MEMORIAL AWARD KILLED IN ACTION, 3/9/44, HILL 700, BOUGAINVILLE MOST VALABLE FOOTBALL PLAYER

WIOST VALAUABLE FOOTBALL FLATER										
<u>Year</u>	Player Pos	<u>Year</u>	Player Pos	<u>Year</u>	<u>Player Pos</u>	<u>Year</u>	<u>Player Pos</u>			
1946	Mel Lyons C	1965	Dave McDowellT	1980		1992				
1947	Chuck Schoenherr FB	1966	Ross Anderson T		Jim RobertsLB		WR/DB			
1948	Jack MayhallQB	1967	Dave McDowellT	1981	Jim RobertsLB	1993	Kermit EllisonDB			
1949	Chuck Schoenherr FB	1968	Bill Scholl FB	1982	Dave McCarrellQB	1994	Matt StierLB			
1950	Jack Lockhart C	1969	Dwight Nelson HB	1983	Steve Thonn WR	1995	Jeff BrownQB			
1951	Jack SwartzE	1970	Owen Grogan HB	1984	Keith BishopQB	1996	Mark LoefflerWR			
1952	Ed Davies HB	1971	Owen Grogan HB		Clark GilbertRB	1997	Blake StevensDB			
1953	Ed Davies HB	1972	Owen Grogan HB	1985	Keith BishopQB	1998	Tim HardyQB			
1954	Tom Byron C	1973	Mike SedjoLB	1986	Scott CastoLB	1999	Drew PearsonDL			
1955	Dick HoltT	1974	Pete BylsmaE	1987	Steve Holland RB	2000	Jeremy Amos			
1956	Fred Brock HB	1975	Larry WagnerLB		Chad ThorsenLB		WR/KR			
1957	Dick Camp FB	1976	Craig CarterT	1988	Thane Ritchie	2001	Mike Whalen RB			
1958	Bruce AndersonQB		Glenn Sedjo G		TE/LB	2002	Justin KnappLB			
1959	Dan BrandaHB	1977	Scott HallQB	1989	Chad ThorsenLB	2003	Chad BradleyQB			
1960	Bill Ladd FB		Larry WagnerLB	1990	Bart Moseman WR	2004	Brad MussoWR			
1961	Dave IhaQB	1978	Scott HallQB		Mike Yamamoto DB	2005	Kelly Stewart OL			
1962	Dave Kemna OT		Steve Bodnarchuk .LB	1991	Bart Moseman	2006	Andy Studebaker DE			
1963	Albie Harris FB	1979	Greg Holmgren G		WR/DB	2007	Pete Ittersagen			
1964	Dick Taylor G		Frank FernandesLB		.L - <b>43</b>		CB/PR			
	-	2008	Alex PokornyWR							



# WHEATON FOOTBALL MINISTRY PARTNERSHIP

2009 marked the 10th consecutive mission trip led by Coach LaVanchy and Coach Peltz. The Wheaton Football Ministry Partnership (WFMP) has continued to grow each year. In 2009 five groups traveled, representing Wheaton in Senegal, South Africa and Botswana.

#### **PREVIOUS TRIPS**

In 2000 the first WFMP group traveled to Venezuela, a small South American nation situated on the Equator, to assist football alumni Andy Shedd and Jeff Wardle. While in Rubio, the group renovated three indigenous church buildings, hosted athletic clinics, taught ESL lessons, and shared personal testimonies with local children.

In 2001, the team went to Dakar, Senegal (a West African nation) to assist missionary Rod Duttweiler ('87) and others from that community. The group of 43 divided into smaller teams to tackle their projects. A group trimmed bushes and trees and dug two trenches that required the removal of three boulders. Another group made improvements at a local academy and helped facilitate a school field day. The third group joined the International Society for Development, running a softball ministry, passing out Christian literature and cassettes, and aiding in the construction of a septic field.

WFMP reached a third continent in 2002 when the team traveled to Arad, Romania, to partner with Maranata Church and the work of '57 alum Don Church. The team served a local orphanage, cleaned up three community playgrounds, and built a fourth playground for the church. In addition to physical work, the team toured the city of 150,000 with its mayor (also pastor of the Maranata Church), led worship services, and taught football to some of the youth.

In 2003, the group of 71 people was divided into two smaller groups: returning to Senegal and Romania. The Senegal team again assisted Rod and Kathy Duttweiler. The group's efforts enabled the ministries of Dakar Academy, Wycliffe Bible Translators and the International Society for Development.

The Romania team partnered with Maranata Church, to accomplish three tasks: building a playground, along with picnic tables, landscaping a city park and removing a 60-foot section of clogged sewer line and then replacing the section with new sewer lines and hot water lines.

2004 saw 87 people involved in the project that again required two destinations. The familiar trek to Romania was made, though the group was divided into two groups with one group in Timisoara and the other in the villages of Petris and Hateg. The group in Timisoara worked at completing construction of the Vox Domini Church. In Hateg, the group cleaned up the village and also lead a youth meeting at the church—complete with a message, testimony and games. The Senegal group worked on various projects at the Phare. a property that provides a Bible training center, mission center, stores, and rest area for missionaries.

In 2005, the group consisted of 58 people that were divided into two groups as one returned to Timisoara, Romania and the other went to Dakar, Senegal. The group in Timisoara again teamed with Vox Domini Church. The group had two projects. The first was to revive a city park by building a playground for the local children. The second project was an outreach to University students.

Among the tasks for the group of 34 in Senegal was construction of a fence, painting, insulating a generator shed, painting lines on a basketball court, and leading chapels and devotions for youth. In addition to these projects, the group created a new partnership with the community of Ouakam and helped them to renovate an 88-year-old school building.

In 2006, the WFMP expanded into three groups, travelling to Kankan, Guinea; Timisoara, Romania and Dakar, Senegal.

The group in Guniea spent most of its time preparing and teaching four classes at the university of 4,000 students, teaching lessons on History of the United States, on sports training, and on the economics of starting a small business. They held a social gathering with the 20-25 Christian students in the town and also painted swing set frames and volleyball standards; later installing them at two church schools.

The group of 27 that traveled to Senegal helped with renovations, led chapels and devotions for area youngsters and spent time in the community of Ouakam where they assisted in construction of a new church. A group of 12 Wheaton players and two leaders once again partnered with Vox Domini church for the trip to Romania. They installed playground equipment for the church pre-school in the morning and in the afternoon they spent time at the nearby Romanian Christian University.

In 2007, the WFMP continued with three groups, returning to Timisoura, Romania and Dakar, Senegal while also taking its first trip to Malutshini, South Africa.

The 14-person group that traveled to South Africa partnered with Wheaton football alum John David Borgman ('64) and his wife Barb. The focus of their work is ministering to AIDS orphans, as they assist in running an orphange. The group renovated an abandoned building near the local school into an area for local orphans to use.

The group that travelled to Senegal again partnered with alum Rod Duttweiler. The group worked on various projects through out their facility to help build it up and assist in his ministry of church planting and discipleship.

In Romania, the group painted the sanctuary of the church. They also went to the 45,000-student university, inviting them to events that the group used to reach out to the area youth.

In 2008, the WFMP took four trips to: Kankan, Guinea; Nouakchott, Mauritania; Loskop, South Africa and Dakar, Sengal. Three of the trips went during Wheaton's Spring Break and the Dakar trip had to be delayed to a multi-country Islamic conference that shut down the Dakar airport.

The group that travelled to South Africa worked at remodeling and upgrading an area orphanage. The Guinea group interacted with area university students, teaching classes as well as holding games of basketball, volleyball and soccer in ministering to them.

In Mauritania, they helped build the foundation for a new worship center and home. They also worked with special needs youths from the area. Members of the group also interacted with students at the local university and taught English classes. In Dakar, they built a new basketball court at the Phare conference center and did other work at the Dakar Academy.

#### WHEATON FOOTBALL MINISTRY PARTNERSHIP - CONTINUED

#### **2009 TRIPS**

By JEFF PELTZ AND GARY LAVANCHY


For the 10th consecutive spring break, we partnered with former Wheaton Football players' missionaries overseas to be involved in their work and experience first hand how each continues to be obedient to God's calling in their lives and see the milestone marked in our life. In 2000, starting with Venezuela, we have travelled to Romania, Senegal, Mauritania, Botswana, Guinea, and South Africa, with over 600 players and leaders.

This year was as exciting as ever. We took 70 players, going to five different locations in Africa. Each of these areas offered unique experiences in culture, sights and smells as well as seeing God's hand in a different nation. Seeing their lives and culture with such contrast to what we are used to was an education in itself. These trip projects have a varying degree of being work related to being very relational among those we are around.

**SENEGAL**: This 97% Muslim country had three groups at three different locations.

**Dakar Academy** – This group was all about being involved in the students' lives. A school with a mix of missionary kids, Senegalese kids, and kids whose families are employed overseas, it offered a variety of opportunities to do devotionals, youth nights, carnival activities, and building a tree house on the property to hang out in.

MIV – This group travelled inland about two hours into Senegal to stay at an orphanage of 80 kids. The tangible projects they did were to landscape, plant nine trees, paint the chapel and complete a bakery. The most profound opportunity they had were the relationships they built with the kids and adults.



**Pictured above:** Brian McMullen, Richard Jacobson, Austin Driggers, and Buddy Legens install a clothesline in Dakar, Senegal.



**Pictured above:** Dan Dipzinski, Nick Biggee, and Austin Zoerhof shuttle wheelbarrow loads on a project in Dakar, Senegal.

The Phare – We have had an eight-year involvement at this three acre Christian conference center in Dakar. From the first year there was a check list of projects. As one was completed, the chain reaction of other projects began. There is not a building or wall that has not seen a Wheaton Football player swinging a sledge hammer to demolish it or to help build it back to its intended use. This is some good ole fashion sweat equity that our players have poured into this place to become a better facility, used to house pastors, missionaries and hold conferences ... for the Glory of God.

**SOUTH AFRICA** – With the Drakensburg Mountains in the background, we went to work at "The Cottages", an orphanage of about 26 kids, each of whom had their parents die of AIDS. There is a great need among the Zulu nation with unemployment and living a healthy lifestyle. We had two major projects; one was building a large wooden playground set equipped with swings, slides and platforms. Up to that point all they had was a tire swing and small metal monkey bars. We also helped install a 6' fence around a five acre orphanage, placing poles in concrete, pounding others, equaling about 700 yds. in length. As the kids would come back from school by 3pm, then it became a draw between playing and working. We also won our second "World Cup" soccer match between the teachers (who always play soccer) and the U.S. (us who always play football).

BOTSWANA - This is the first time we visited this country and to partner with players from Wabash College. Each day the group of guys would take day trips to area villages to play soccer, do mini sport camps, and then read Bible stories to the group of young athletes. At times they would also tell the stories through skits they put together. A few of the groups had the privilege to visit local prisons and minister through sports, story and song to the men. One amazing event happened in Sahitwa. Kids came from miles around to see our American athletes. It was a rainy day so they had to do the sports activities inside. After the sports, they all memorized Genesis 1 together. What a great event to be a part of.



**Pictured above:** Austin Driggers working on a wall demolition in Dakar, Senegal



For more information on the Wheaton Football Ministry Partnership, contact Jeff Peltz at Jeff.Peltz@wheaton.edu or Gary LaVanchy at Gary.T.LaVanchy@wheaton.edu.

#### WHEATON FOOTBALL AND THE NATIONAL FOOTBALL LEAGUE

There have been 17 Wheaton football players to sign professional football contracts since 1979. Two of those signings came in back-to-back seasons in 2008 and 2009.

On April 27, 2008 the Philadelphia Eagles selected Wheaton defensive end Andy Studebaker with the 37th pick of the sixth round in the 2008 NFL Draft. With his selection, Studebaker became the first player from Wheaton taken in the NFL draft during the draft's modern era and the first Wheaton player drafted since the 1960's.

Following the conclusion of the 2009 NFL Draft, Wheaton cornerback Pete Ittersagen was signed as an undrafted free

agent by the Jacksonville Jaguars on April 26, 2009.

Following a strong 2008 training camp with the Eagles, Studebaker was signed to Philadelphia's practice squad where he trained and learned the Eagles' system. On November 17, 2008, Studebaker was signed off the Eagles' practice squad by the Kansas City Chiefs. He played in Kansas City's final six games of the year, making five total tackles.



After a strong off-season with the Chiefs, Studebaker entered Kansas City's training camp and early into the camp was listed second on the team's depth chart at outside linebacker.

Studebaker earned his Bachelor's Degree in Applied Health Science from Wheaton in May 2008. In four seasons as a defensive end for the Thunder. Studebaker tallied 111 total tackles, with 50-1/2 tackles for lost yardage (-292 yards), including 30 quarterback sacks. He played in five games as a senior in 2007, before his campaign was cut short by a foot injury. In those five games, the unanimous preseason All-American made 12 tackles, with 6-1/2 tackles for lost yardage (-52 yards), including five quarterback sacks (-45 yards).

As a junior in 2006, Studebaker was selected as the College Conference of Illinois and Wisconsin (CCIW) Defensive Player of the Year and was tabbed as a First Team All-American and the North Region Defensive Player of the Year by D3Football.com. He also earned Second Team All-American honors on the 2006 AP Little All-American team and was a Football Gazette Division III All-American. In that junior campaign he led the CCIW with 17-1/2 (-142 yards) quarterback sacks and was also the league leader in tackles for lost yardage with 25-1/2 (-161 yards). His 17-1/2 sacks tied the school record for sacks in a single season, and were the most of any player at any NCAA level in 2006.

Ittersagen joined the Jaguars shortly after his signing and had a strong 2009 training camp as a defensive back and particularly on special teams.



Photo by Dan VanSlyke/Jacksonville Jaguars

Ittersagen, a three-time All-American for the Thunder, graduated from Wheaton in December of 2008 with a degree in Business and Economics. A three-time All-American, Ittersagen was been a standout at both cornerback and return specialist. His 60 career passes defended, is fifth alltime in Division III history in the category. Ittersagen's five career punt returns for a touchdown established a new school record and his nine career touchdown returns (five punt, three interception and one kick) also set a Wheaton College record. He is the program's all-time leader in punt return yardage with 65 punts returns for 1,075 yards (16.5 YPR). The four-time All-Conference selection at cornerback recorded 252 career tackles, with 189 solo stops.

In 2008, Ittersagen concluded his brilliant Wheaton career as a unanimous Division III All-American with a selection to the Associated Press' "Little All-American Team", as a First Team honoree. He was also recognized as a First Team Division III All-American by the American Football Coaches Association (AFCA) for the second-consecutive year and was named a First Team All-American at cornerback and a Second Team pick as a kick returner by D3football.com. He was named the North Region "Defensive Player of the Year" by D3football.com. He returned 25 punts for a school record 464 yards this season, averaging 18.6 yards per return, with two returned for a touchdown. He finished the season ranked second in Division III in yards per punt return. Ittersagen helped lead Wheaton to its first-ever NCAA Division III Playoff Semifinal appearance with three touchdown returns in the team's four postseason games.

# McCully Stadium Home of Thunder Football



McCully Stadium is the longtime home of Wheaton football and track and field. Previously known as New Lawson Field, the field was renamed McCully Field in 1956, when a concrete grandstand with a seating capacity of 4,100 was added. The facility became known as McCully Stadium in 2006 to reflect the addition of lights, a new playing surface for football and a newly re-surfaced synthetic track around the playing field. Wheaton has compiled a record of 44-5 since 2000 at McCully Stadium, including 24 consecutive victories from October 6, 2001 to November 12, 2005.

In 2004 McCully Stadium received a new playing surface, as state-of-the-art artificial grass from FieldTurf was installed. In the fall of 2005 lights were added to further improve the facility for games and practices and the track around the playing field was also resurfaced at that time. In 2007, a state- of-the-art high definition video scoreboard was added to the west end of the stadium. The stadium provides seating for approximately 4,000 fans. A concession area,

restrooms and team meeting rooms are located under the grandstand.

Crowning the home grandstand is a pressbox facility. The facility includes two radio booths and seating for media, statisticians and other support staff. Coaches and video personnel from each team can witness the game from the privacy of enclosed booths, located on each side of the pressbox.

The stadium was named in honor of former Wheaton gridder Ed McCully as a tribute to his extraordinary bravery in sharing the Gospel of Jesus Christ. Mc-Cully was a former Wheaton football player and 1949 graduate of Wheaton College. Ed McCully and Jim Elliot served as missionaries to the fierce Auca Indians in the jungles of Ecuador. On January 3, 1956, these men landed their plane on a narrow strip of beach near the Auca territory. After building a tree house and establishing two-way radio contact with their wives, they had a brief encounter with the Auca Indian tribe. Two days later the team was found speared to death by this tribe on the beach not far from where they had landed. By the grace of God the story did not end there. Their wives continued the work their husbands had started and eventually led this same South American tribe to Christ.





# 2009 Wheaton College Football Schedule

DATE	OPPONENT	TIME
9/12	at Bethel University (Minn.)	1 PM
9/19	Concordia University (Wis.)	7 PM
9/26	Hope College	7 PM
10/3	at North Park University*	2 PM
10/10	Augustana College* (Homecoming)	1 PM
10/17	at Millikin University*	1 PM
10/24	at North Central College*	2 PM
10/31	Elmhurst College*	1 PM
11/7	at Illinois Wesleyan University*	1 PM
10/14	Carthage College*	1 PM

Home games are in orange

\* - Denotes CCIW game

